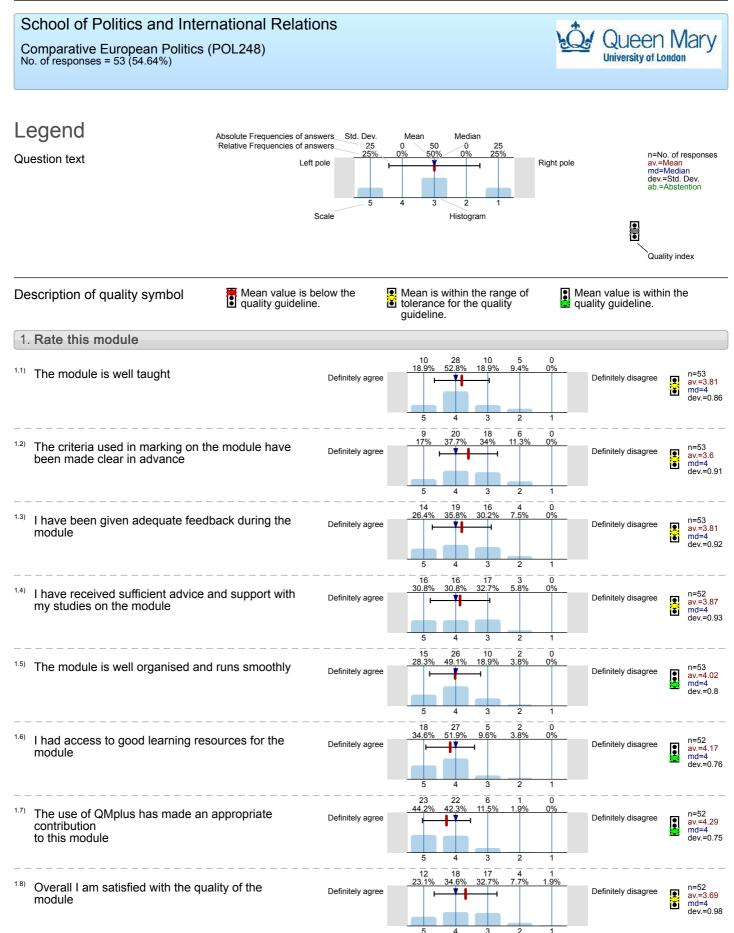
School of Politics and International Relations

British Politics (POL243) No. of responses = 68 (53.54%)



Legend Question text				edian 0 25 25% 25% 2 1 ogram	Right pole	av= mdd= dev: ab.=	o. of responses Meaian Std. Dev. Abstention
Description of quality symbol	Mean value is t quality guideling	below the e.	 Mean is withi tolerance for guideline. 	n the range o the quality	of 🚺 M Sequ	ean value is withi uality guideline.	n the
1. Rate this module							
^{1.1)} The module is well taught		Definitely agree	$20 41 \\ 29.4\% 60.39 \\ 5 4$	6 0 8.8% 0%	<u> </u>	Definitely disagree	n=68 av.=4.16 md=4 dev.=0.7
 ^{1.2)} The criteria used in marking or been made clear in advance 	n the module have	— — — — — — — — — — — — — — — — — — —	19 24 27.9% 35.39 5 4	17 8 25% 11.8 3 2		Definitely disagree	n=68 av.=3.79 md=4 dev.=0.99
^{1.3)} I have been given adequate fe module	edback during the	— — — — — — — — — — Definitely agree		$ \begin{array}{c} 17 \\ 25.4\% \\ 1.5 \\ 3 \\ 2 \\ 3 \\ 2 \end{array} $		Definitely disagree	n=67 av.=3.9 md=4 dev.=0.92
 ^{1.4)} I have received sufficient advice my studies on the module 	ce and support with	Definitely agree	19 28.4% 44.8% 5 4	14 2 6 20.9% 3%		Definitely disagree	n=67 av.=3.93 md=4 dev.=0.94
^{1.5)} The module is well organised a	and runs smoothly	Definitely agree	32 28 47.1% 41.2%	6 2 6 8.8% 2.9 7 3 2	% 0%	Definitely disagree	n=68 av.=4.32 md=4 dev.=0.76
^{1.6)} I had access to good learning module	resources for the	Definitely agree	33 26 48.5% 38.29 5 4	8 1 6 11.8% 1.5 H 3 2		Definitely disagree	n=68 av.=4.34 md=4 dev.=0.75
 ^{1.7)} The use of QMplus has made contribution to this module 	an appropriate	Definitely agree	39 59.1% 25.89	7 - 3 6 - 10.6% + 4.5 - 1 3 - 2	<u>% 0%</u>	Definitely disagree	n=66 av.=4.39 md=5 dev.=0.86
^{1.8)} Overall I am satisfied with the module	quality of the	Definitely agree	25 34 36.8% 50%			Definitely disagree	n=68 av.=4.22 md=4 dev.=0.71

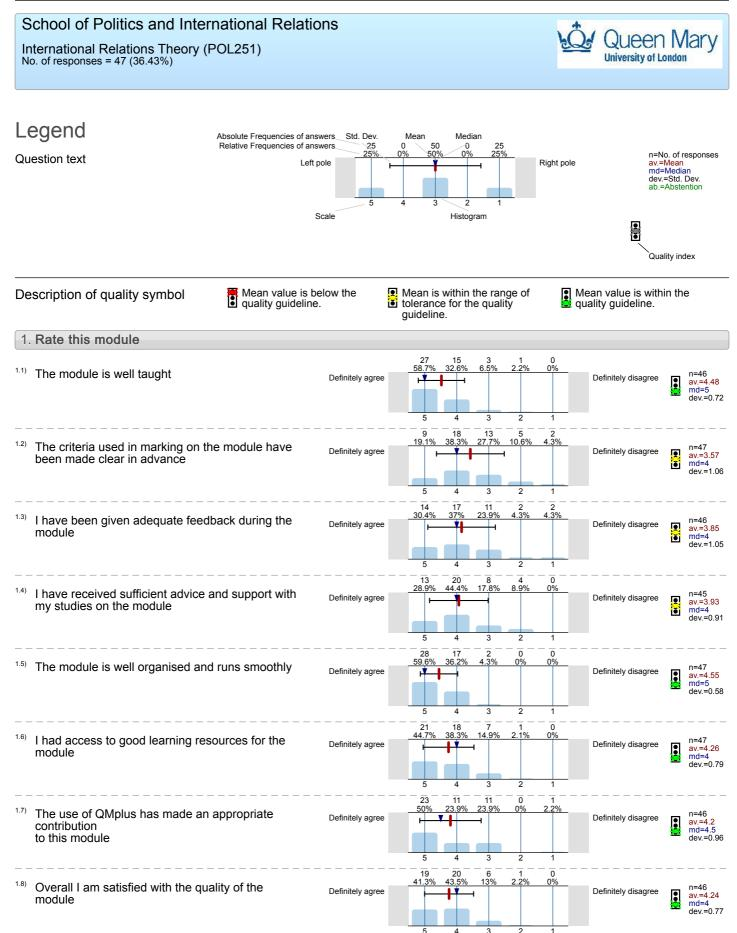


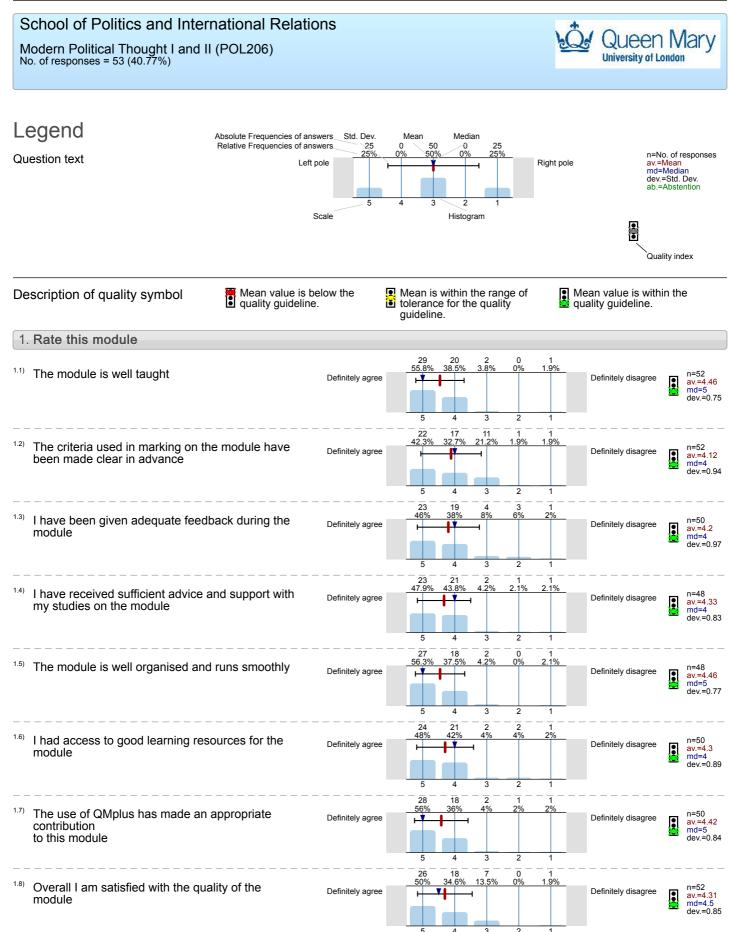
School of Politics and International Relations

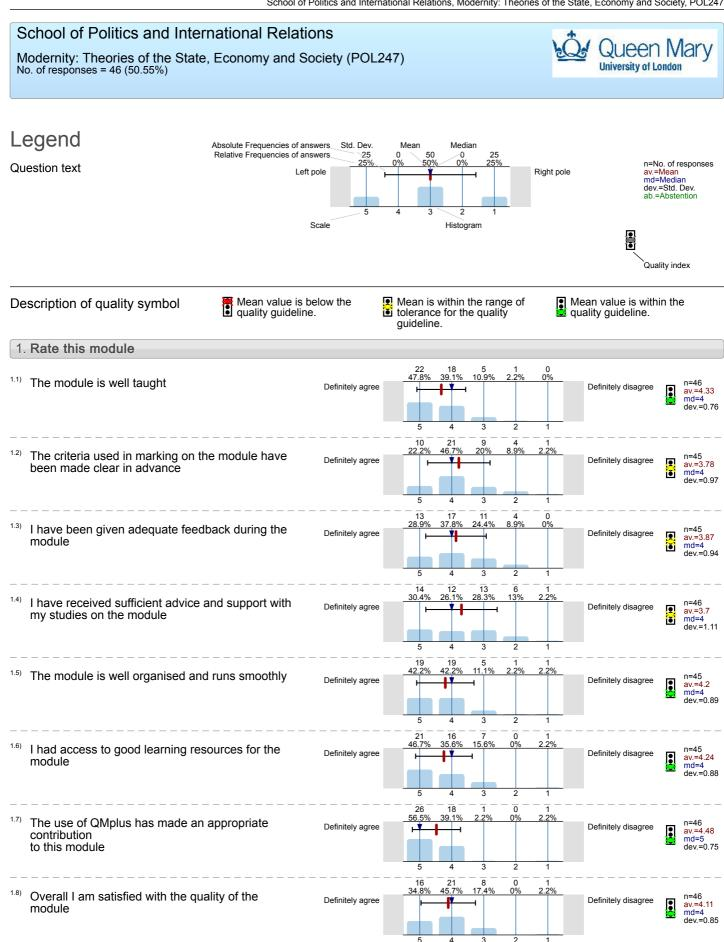
Global Governance (POL242) No. of responses = 71 (53.79%)

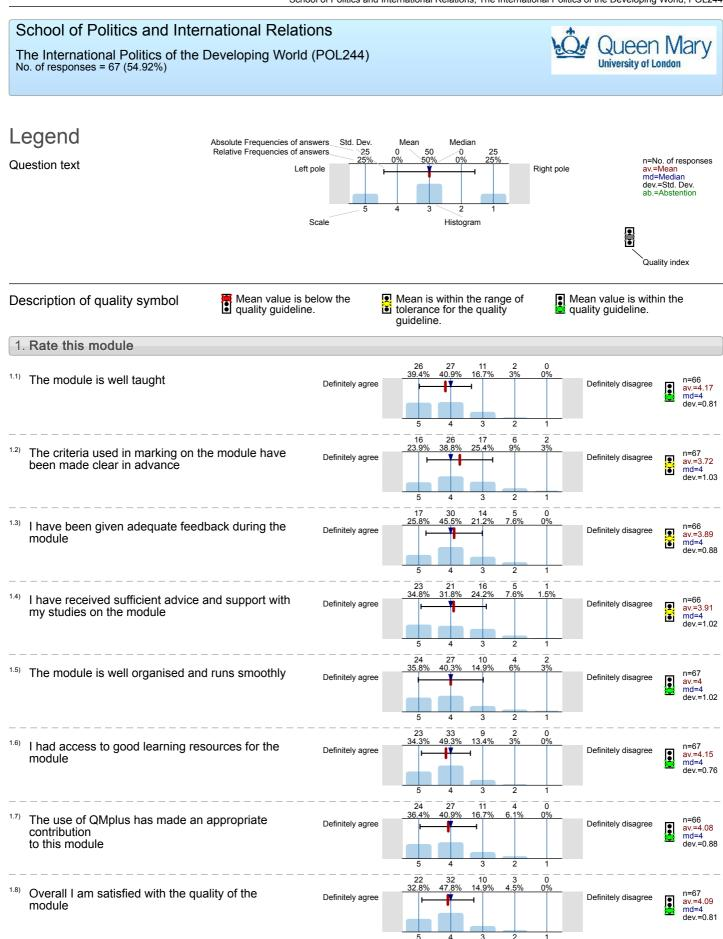


	ute Frequencies of answers ve Frequencies of answers Left pole Scale	Mean Median 0 50 0 25 0 50% 0 25% 4 3 2 1 Histogram	Right pole	n=No. of responses av=Mean dev.=Std. Dev. ab.=Abstention
Description of quality symbol	Mean value is below the quality guideline.	 Mean is within the range of tolerance for the quality guideline. 	Mean val	ue is within the ideline.
1. Rate this module				
^{1.1)} The module is well taught	Definitely agree	25 28 9 $337.9%$ $42.4%$ $13.6%$ $4.5%5$ 4 3 2		ly disagree n=66 av.=4.11 md=4 dev.=0.91
^{1.2)} The criteria used in marking on the mo been made clear in advance	dule have Definitely agree	13 31 15 9 18.8% 44.9% 21.7% 13%	1 1.4%	ly disagree end av.=3.67 md=4 dev.=0.98
^{1.3)} I have been given adequate feedback module	during the Definitely agree	$\begin{array}{c ccccccccccccccccccccccccccccccccccc$		ly disagree n=70 av.=4 md=4 dev.=0.78
^{1.4)} I have received sufficient advice and s my studies on the module	upport with Definitely agree	$\begin{array}{c ccccccccccccccccccccccccccccccccccc$		ly disagree n=69 av.=4.06 md=4 dev.=0.95
^{1.5)} The module is well organised and runs	smoothly Definitely agree	$\begin{array}{c ccccccccccccccccccccccccccccccccccc$		ly disagree n=68 av.=4.07 md=4 dev.=0.92
^{1.6)} I had access to good learning resource module	es for the Definitely agree	$\begin{array}{c ccccccccccccccccccccccccccccccccccc$		ly disagree n=69 av=4.12 md=4 dev.=0.8
 ^{1.7)} The use of QMplus has made an appr contribution to this module 	Opriate Definitely agree	$\begin{array}{c ccccccccccccccccccccccccccccccccccc$		ly disagree n=70 av.=4.23 md=4 dev.=0.75
^{1.8)} Overall I am satisfied with the quality c module	f the Definitely agree	$\begin{array}{c ccccccccccccccccccccccccccccccccccc$		ly disagree n=67 av.=4.06 md=4 dev.=0.92









School of Politics and International Relations

US Politics (POL250) No. of responses = 48 (51.61%)



Legend Question text	Absolute Frequencies of an Relative Frequencies of an Left		Mean Median 0% 50% 0% 25% 4 3 2 1 Histogram	Right pole	av.=1 md=1 dev.= ab.=/	b. of responses Veaian Std. Dev. Abstention
Description of quality symbol	Mean value is t quality guidelin	pelow the e.	 Mean is within the range of tolerance for the quality guideline. 	P N	lean value is withi uality guideline.	n the
1. Rate this module						
^{1.1)} The module is well taught		Definitely agree	$\begin{array}{c ccccccccccccccccccccccccccccccccccc$	1 2.1%	Definitely disagree	n=47 av.=3.6 md=4 dev.=1.04
^{1.2)} The criteria used in marking on been made clear in advance	the module have	Definitely agree	$\begin{array}{c ccccccccccccccccccccccccccccccccccc$	4 8.5% 1	Definitely disagree	n=47 av.=3.28 md=3 dev.=1.08
^{1.3)} I have been given adequate fea module	edback during the	Definitely agree	$ \begin{array}{cccccccccccccccccccccccccccccccccccc$	3 6.5% 1	Definitely disagree	n=46 av.=3.43 md=4 dev.=1.07
^{1.4)} I have received sufficient advic my studies on the module	e and support with	Definitely agree	$ \begin{array}{cccccccccccccccccccccccccccccccccccc$	3 6.7% 1	Definitely disagree	n=45 av.=3.44 md=3 dev.=1.16
^{1.5)} The module is well organised a	nd runs smoothly	Definitely agree	$ \begin{array}{cccccccccccccccccccccccccccccccccccc$	3 6.5% 1	Definitely disagree	n=46 av.=3.67 md=4 dev.=1.17
^{1.6)} I had access to good learning r module	esources for the	Definitely agree	$ \begin{array}{cccccccccccccccccccccccccccccccccccc$	3 6.4%	Definitely disagree	n=47 av.=3.49 md=4 dev.=1.06
^{1.7)} The use of QMplus has made a contribution to this module	an appropriate	Definitely agree	$ \begin{array}{c ccccccccccccccccccccccccccccccccccc$	<u>4</u> <u>8.5%</u> 1	Definitely disagree	n=47 av.=3.57 md=4 dev.=1.19
^{1.8)} Overall I am satisfied with the c module	quality of the	Definitely agree	8 14 13 9 16.7% 29.2% 27.1% 18.8% 5 4 3 2	4 8.3% 1	Definitely disagree	n=48 av.=3.27 md=3 dev.=1.2

