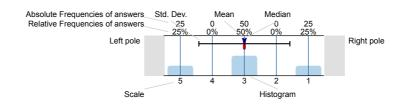
Advanced Geographical Information Systems (GIS) (GEG6132) No. of responses = 8 (100%)



# Legend

Question text



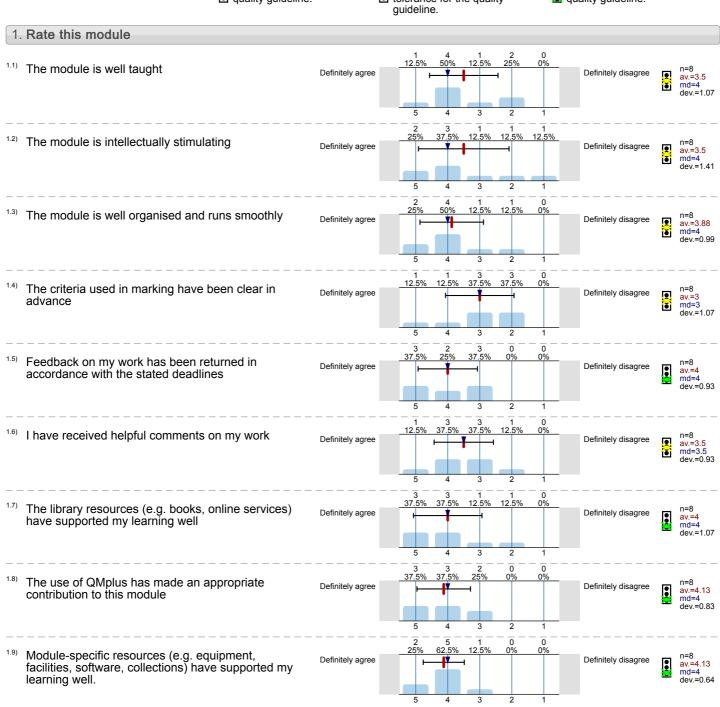
n=No. of responses av.=Mean md=Median dev.=Std. Dev. ab.=Abstention

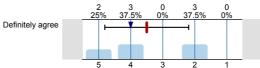


Description of quality symbol

Mean value is below the quality guideline.

Mean is within the range of tolerance for the quality guideline.







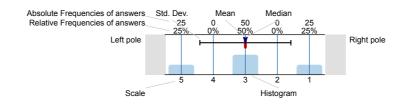


Contemporary India: Politics, Society and the Economy (GEG6129) No. of responses = 33 (54.1%)



## Legend

Question text




n=No. of responses av.=Mean md=Median dev.=Std. Dev. ab.=Abstention

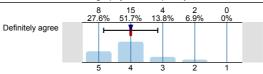


Description of quality symbol

Mean value is below the quality guideline.

Mean is within the range of tolerance for the quality guideline.





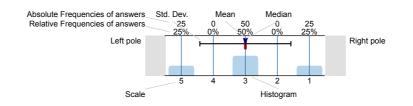


Critical Health Geographies (GEG6131) No. of responses = 11 (61.11%)



### Legend

Question text




n=No. of responses av.=Mean md=Median dev.=Std. Dev. ab.=Abstention

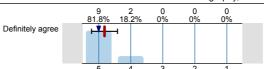


Description of quality symbol

Mean value is below the quality guideline.

Mean is within the range of tolerance for the quality guideline.





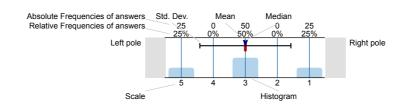
Definitely disagree n=11 av.=/ md=:

Environmental Hazards (GEG6203) No. of responses = 41 (77.36%)



# Legend

Question text



n=No. of responses av.=Mean md=Median dev.=Std. Dev. ab.=Abstention

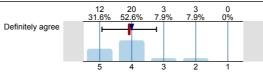


Description of quality symbol

Mean value is below the quality guideline.

Mean is within the range of tolerance for the quality auideline.







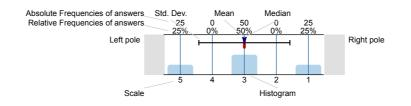


Religion, Belief and Space (GEG6135) No. of responses = 18 (60%)



### Legend

Question text




n=No. of responses av.=Mean md=Median dev.=Std. Dev. ab.=Abstention

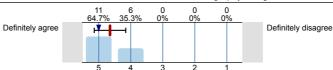


Description of quality symbol

Mean value is below the quality guideline.

Mean is within the range of tolerance for the quality guideline.





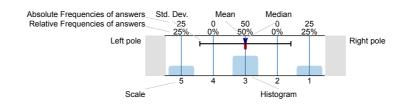
n=17 av.=4.65 md=5 dev.=0.49

Science and Politics of Climate Change (GEG6214) No. of responses = 29 (48.33%)



### Legend

Question text




n=No. of responses av.=Mean md=Median dev.=Std. Dev. ab.=Abstention



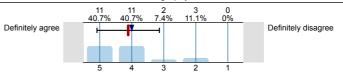
Description of quality symbol

Mean value is below the quality guideline.

Mean is within the range of tolerance for the quality guideline.



<sup>1.10)</sup> Overall I am satisfied with the quality of the module

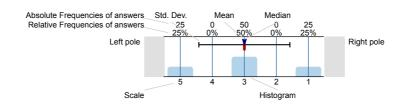


Terrestrial Vegetation Modelling (GEG6223) No. of responses = 17 (85%)



# Legend

Question text



n=No. of responses av.=Mean md=Median dev.=Std. Dev. ab.=Abstention




Description of quality symbol

Mean value is below the quality guideline.

 Mean is within the range of tolerance for the quality guideline.



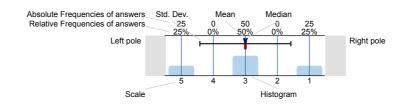


Urbanisation and Development in Sub-Saharan Africa (GEG6138) No. of responses = 29 (48.33%)



## Legend

Question text



n=No. of responses av.=Mean md=Median dev.=Std. Dev. ab.=Abstention


Page 1

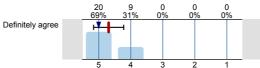


Description of quality symbol

Mean value is below the quality guideline.

Mean is within the range of tolerance for the quality guideline.





Definitely disagree

