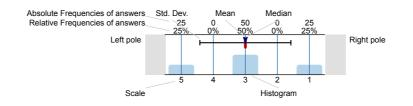
Advanced Accounting for Business (BUS216) No. of responses = 10 (19.61%)



# Legend

Question text



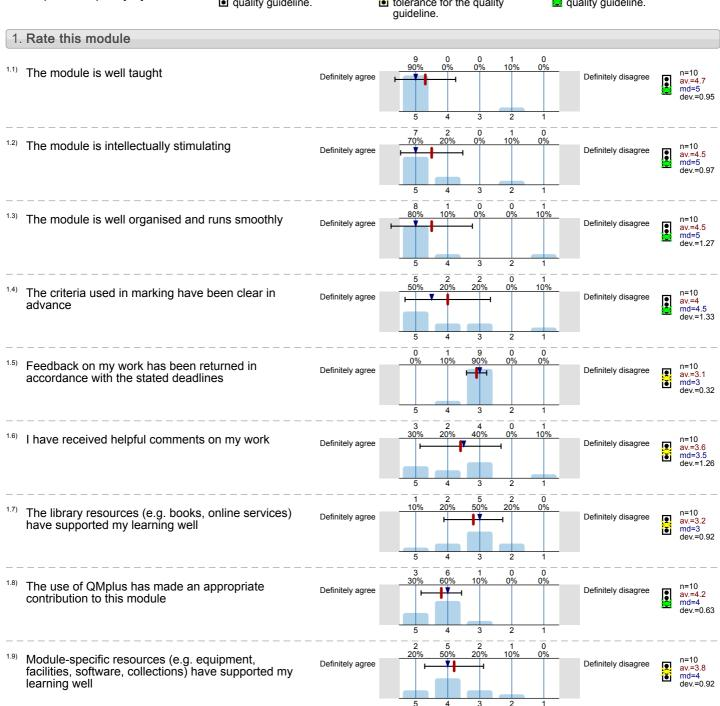
n=No. of responses av.=Mean md=Median dev.=Std. Dev. ab.=Abstention

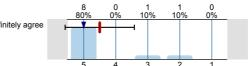


Description of quality symbol

Mean value is below the quality guideline.

Mean is within the range of tolerance for the quality auideline.





Definitely disagree

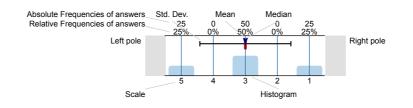


Advertising (BUS213) No. of responses = 31 (15.9%)



# Legend

Question text



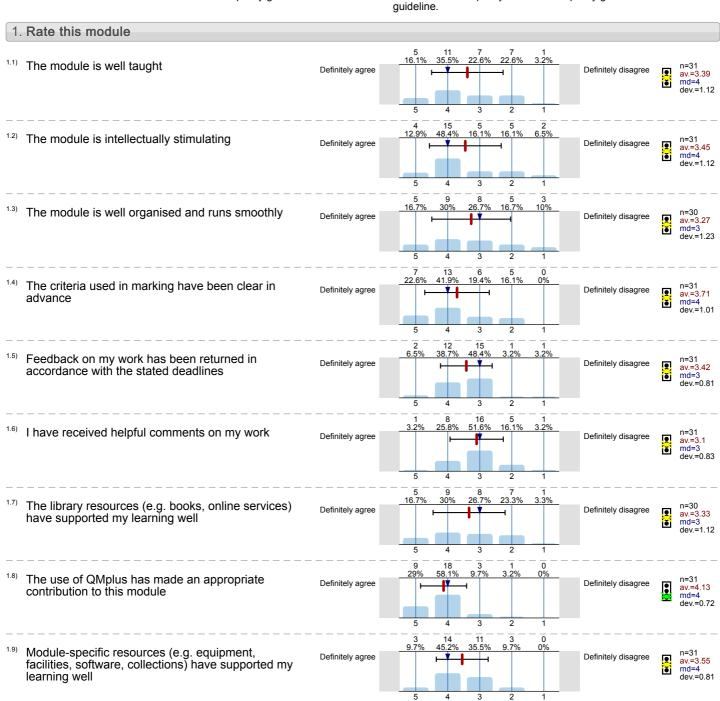
n=No. of responses av.=Mean md=Median dev.=Std. Dev. ab.=Abstention

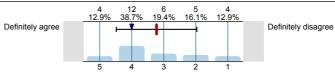


Description of quality symbol

Mean value is below the quality guideline.

Mean is within the range of tolerance for the quality








Corporate Finance and Strategy (BUS225) No. of responses = 26 (19.4%)



# Legend

Question text



n=No. of responses av.=Mean md=Median dev.=Std. Dev. ab.=Abstention


Page 1

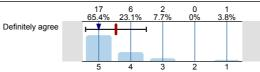


Description of quality symbol

Mean value is below the quality guideline.

Mean is within the range of tolerance for the quality quideline.





Definitely disagree

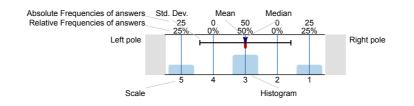


Corporate Financial Reporting (BUS241) No. of responses = 7 (25.93%)



# Legend

Question text




n=No. of responses av.=Mean md=Median dev.=Std. Dev. ab.=Abstention



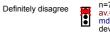
Description of quality symbol

Mean value is below the quality guideline.

Mean is within the range of tolerance for the quality guideline.





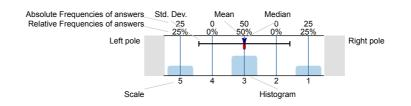


Corporations and Social Responsibility (BUS237) No. of responses = 15 (21.43%)



# Legend

Question text




n=No. of responses av.=Mean md=Median dev.=Std. Dev. ab.=Abstention

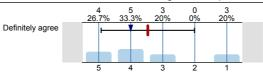


Description of quality symbol

Mean value is below the quality guideline.

Mean is within the range of tolerance for the quality guideline.





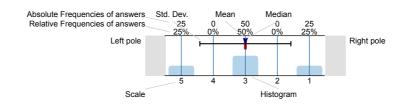
Definitely disagree n=15 av.=3.47 md=4 dev.=1.4

Creative Industries (BUS233) No. of responses = 21 (21%)



# Legend

Question text




n=No. of responses av.=Mean md=Median dev.=Std. Dev. ab.=Abstention

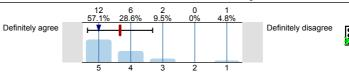


Description of quality symbol

Mean value is below the quality guideline.

Mean is within the range of tolerance for the quality guideline.






European Business Context (BUS244) No. of responses = 13 (22.03%)



# Legend

Question text



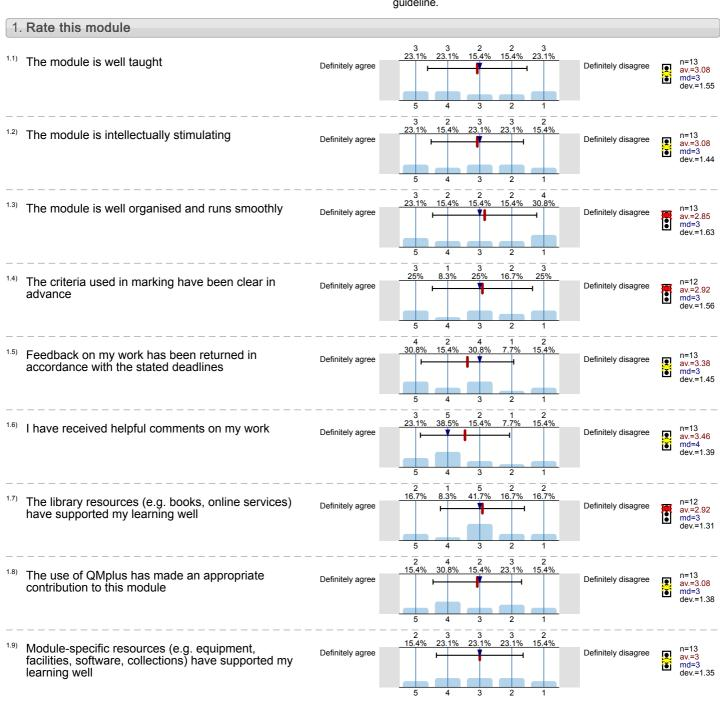
n=No. of responses av.=Mean md=Median dev.=Std. Dev. ab.=Abstention

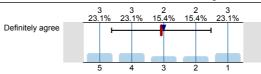


Description of quality symbol

Mean value is below the quality guideline.

Mean is within the range of tolerance for the quality guideline.





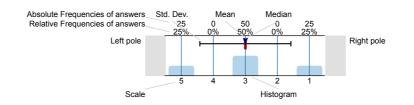


Human Resource Management (BUS014) No. of responses = 39 (16.88%)



# Legend

Question text



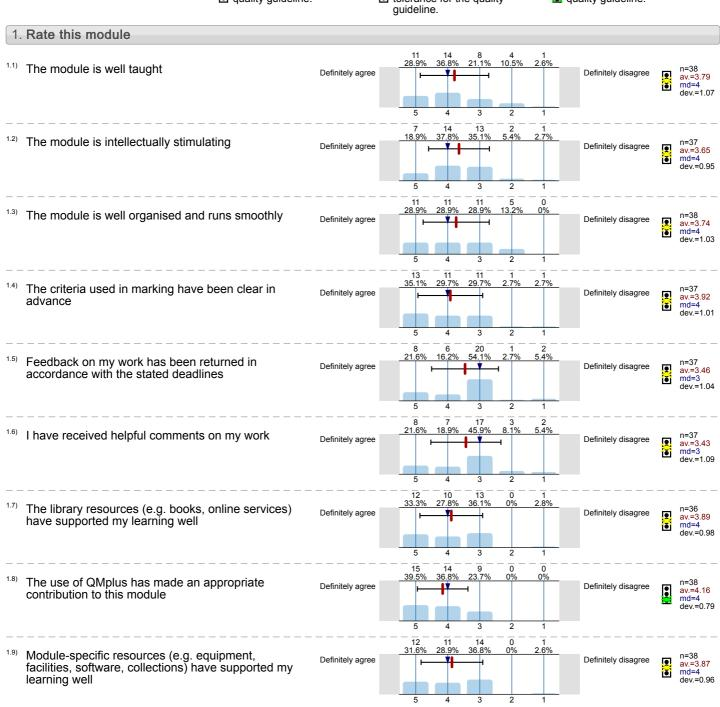
n=No. of responses av.=Mean md=Median dev.=Std. Dev. ab.=Abstention

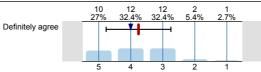


Description of quality symbol

Mean value is below the quality guideline.

Mean is within the range of tolerance for the quality guideline.





Definitely disagree




International Business Finance (BUS235) No. of responses = 16 (16.16%)



# Legend

Question text




n=No. of responses av.=Mean md=Median dev.=Std. Dev. ab.=Abstention

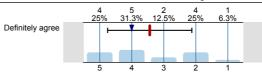


Description of quality symbol

Mean value is below the quality guideline.

Mean is within the range of tolerance for the quality guideline.










International Financial Accounting (BUS238) No. of responses = 21 (15.67%)



# Legend

Question text



n=No. of responses av.=Mean md=Median dev.=Std. Dev. ab.=Abstention

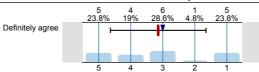


Description of quality symbol

Mean value is below the quality guideline.

Mean is within the range of tolerance for the quality guideline. Mean value is within the quality guideline.

#### 1. Rate this module The module is well taught Definitely agree Definitely disagree av.=2.86 md=3 dev.=1.42 9.5% 33.3% 28.6% 1.2) The module is intellectually stimulating n=21 av.=3.05 md=3 dev.=1.28 Definitely agree Definitely disagree • ě 38.1% 28.6% 4.8% The module is well organised and runs smoothly n=21 av.=2.95 md=3 dev.=1.43 Definitely agree Definitely disagree 33.3% 28.6% The criteria used in marking have been clear in n=21 av.=3.43 md=3 dev.=1.12 Definitely agree Definitely disagree advance 12 57.1% Feedback on my work has been returned in n=21 av.=3.33 md=3 dev.=0.8 Definitely agree Definitely disagree . accordance with the stated deadlines įĕį 8 38.1% <sup>1.6)</sup> I have received helpful comments on my work n=21 Definitely agree Definitely disagree av.=3.38 md=3 dev.=1.12 23.8% n=21 av.=3.48 md=4 dev.=1.21 The library resources (e.g. books, online services) Definitely agree Definitely disagree have supported my learning well ĕ 9.5% 23.8% 42.9% 14.3% The use of QMplus has made an appropriate n=21 av.=3.57 md=4 dev.=1.29 Definitely agree Definitely disagree contribution to this module įĕį Module-specific resources (e.g. equipment, n=21 av.=3.33 md=3 dev.=1.35 Definitely agree Definitely disagree facilities, software, collections) have supported my learning well



Definitely disagree

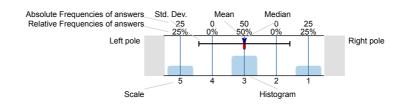


International Marketing (BUS227) No. of responses = 8 (12.7%)



# Legend

Question text




n=No. of responses av.=Mean md=Median dev.=Std. Dev. ab.=Abstention

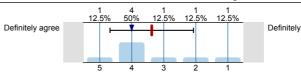


Description of quality symbol

Mean value is below the quality guideline.

Mean is within the range of tolerance for the quality guideline.





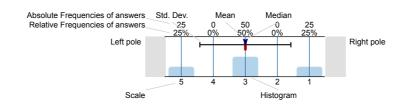
Definitely disagree n=8 av.=3.38 md=4 dev =1.3

Marketing (BUS011) No. of responses = 30 (17.44%)



# Legend

Question text



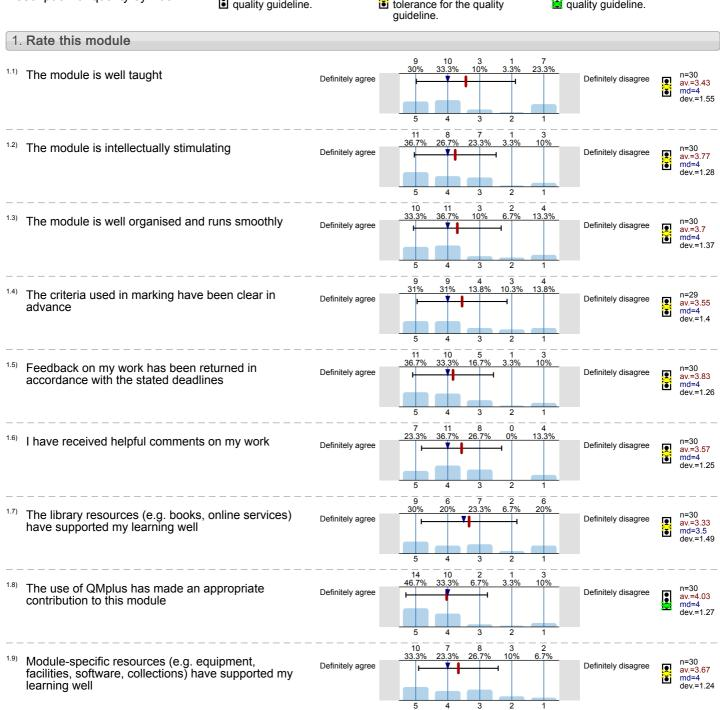
n=No. of responses av.=Mean md=Median dev.=Std. Dev. ab.=Abstention

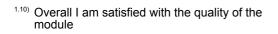


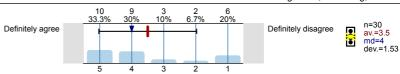
Description of quality symbol

Mean value is below the quality guideline.

Mean is within the range of tolerance for the quality auideline.








Psychology of Leadership (BUS236) No. of responses = 38 (22.49%)



# Legend

Question text



n=No. of responses av.=Mean md=Median dev.=Std. Dev. ab.=Abstention



Description of quality symbol

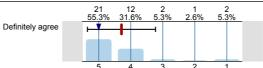
Mean value is below the quality guideline.

Mean is within the range of tolerance for the quality guideline.



Definitely disagree

Overall I am satisfied with the quality of the module

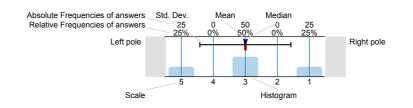


Quantitative Research Methods and Data Analytics (BUS229) No. of responses = 20 (45.45%)



# Legend

Question text




n=No. of responses av.=Mean md=Median dev.=Std. Dev. ab.=Abstention

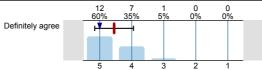


Description of quality symbol

Mean value is below the quality guideline.

Mean is within the range of tolerance for the quality guideline.







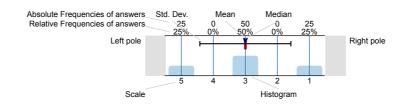


Responsible Leadership (BUS243) No. of responses = 10 (12.5%)



# Legend

Question text




n=No. of responses av.=Mean md=Median dev.=Std. Dev. ab.=Abstention

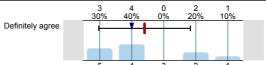


Description of quality symbol

Mean value is below the quality guideline.

Mean is within the range of tolerance for the quality auideline.





Definitely disagree




Strategic Management (BUS222) No. of responses = 16 (13.79%)



# Legend

Question text



n=No. of responses av.=Mean md=Median dev.=Std. Dev. ab.=Abstention



Description of quality symbol

Mean value is below the quality guideline.

Mean is within the range of tolerance for the quality guideline.

