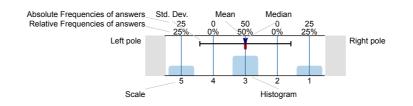
Accounting and Value Management (BUSM071) No. of responses = 19 (35.85%)



Legend

Question text



n=No. of responses av.=Mean md=Median dev.=Std. Dev. ab.=Abstention

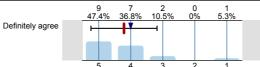


Description of quality symbol

Mean value is below the quality guideline.

Mean is within the range of tolerance for the quality quideline.





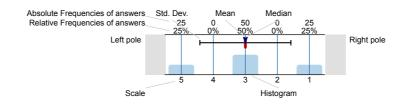


Advanced Management Accounting (BUSM067) No. of responses = 22 (27.5%)



Legend

Question text



n=No. of responses av.=Mean md=Median dev.=Std. Dev. ab.=Abstention

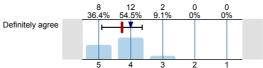


Description of quality symbol

Mean value is below the quality guideline.

Mean is within the range of tolerance for the quality auideline.





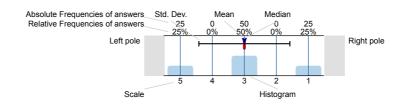


Applied Empirical Methods (BUSM112) No. of responses = 27 (25.96%)



Legend

Question text




n=No. of responses av.=Mean md=Median dev.=Std. Dev. ab.=Abstention



Description of quality symbol

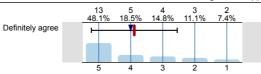
Mean value is below the quality guideline.

Mean is within the range of tolerance for the quality



Definitely disagree

Overall I am satisfied with the quality of the module



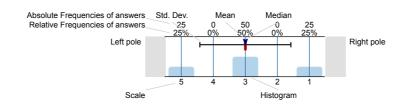
n=27 av.=3.89 md=4

Behavioural Finance and Decision Making (BUSM085) No. of responses = 32 (32.65%)



Legend

Question text



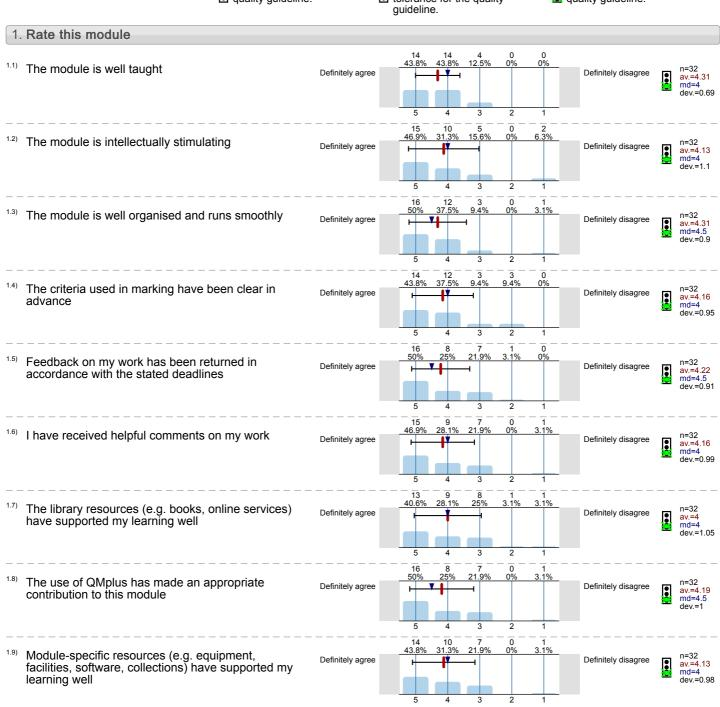
n=No. of responses av.=Mean md=Median dev.=Std. Dev. ab.=Abstention

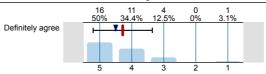


Description of quality symbol

Mean value is below the quality guideline.

Mean is within the range of tolerance for the quality guideline.





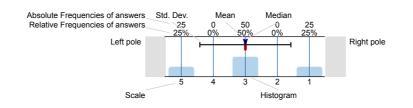


Brand Management (BUSM026) No. of responses = 37 (18.5%)



Legend

Question text



n=No. of responses av.=Mean md=Median dev.=Std. Dev. ab.=Abstention



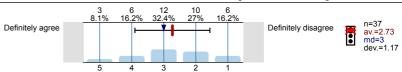
Description of quality symbol

Mean value is below the quality guideline.

Mean is within the range of tolerance for the quality quideline.

Mean value is within the quality guideline.

1. Rate this module The module is well taught Definitely agree Definitely disagree av.=3.16 md=3 dev.=1.14 15 13.5% 18.9% 40.5% 16.2% 1.2) The module is intellectually stimulating n=37 av.=3.08 md=3 dev.=1.16 Definitely agree Definitely disagree • ě 5 24.3% 37.8% 13.5% 18.9% The module is well organised and runs smoothly n=37 av.=2.59 md=2 dev.=1.21 Definitely agree Definitely disagree 21 40.5% .6% 24 The criteria used in marking have been clear in Definitely agree Definitely disagree av.=3.11 md=3 dev.=1.1 advance 11.1% 11.1% 16.7% Feedback on my work has been returned in n=36 av.=2.89 md=3 dev.=1.17 Definitely agree Definitely disagree accordance with the stated deadlines 5 ^{1.6)} I have received helpful comments on my work n=36 Definitely agree Definitely disagree av.=2.89 md=3 dev.=1.17 12 32.4% 10.8% 32.4% n=37 av.=3.49 md=4 dev.=1.1 The library resources (e.g. books, online services) Definitely agree Definitely disagree have supported my learning well ĕ 5 13.5% 35.1% 29.7% 16.2% The use of QMplus has made an appropriate n=37 av.=3.43 md=4 dev.=1.09 Definitely agree Definitely disagree contribution to this module įĕį 1% Module-specific resources (e.g. equipment, n=37 av.=3.32 md=3 dev.=1.03 Definitely agree Definitely disagree facilities, software, collections) have supported my learning well




Contemporary Issues in Accounting (BUSM061) No. of responses = 13 (38.24%)



Legend

Question text



n=No. of responses av.=Mean md=Median dev.=Std. Dev. ab.=Abstention

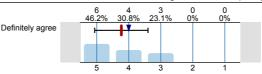


Description of quality symbol

Mean value is below the quality guideline.

Mean is within the range of tolerance for the quality guideline.





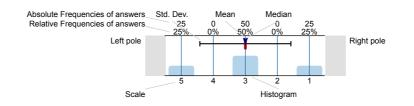


Corporate Governance (BUSM060) No. of responses = 30 (23.81%)



Legend

Question text



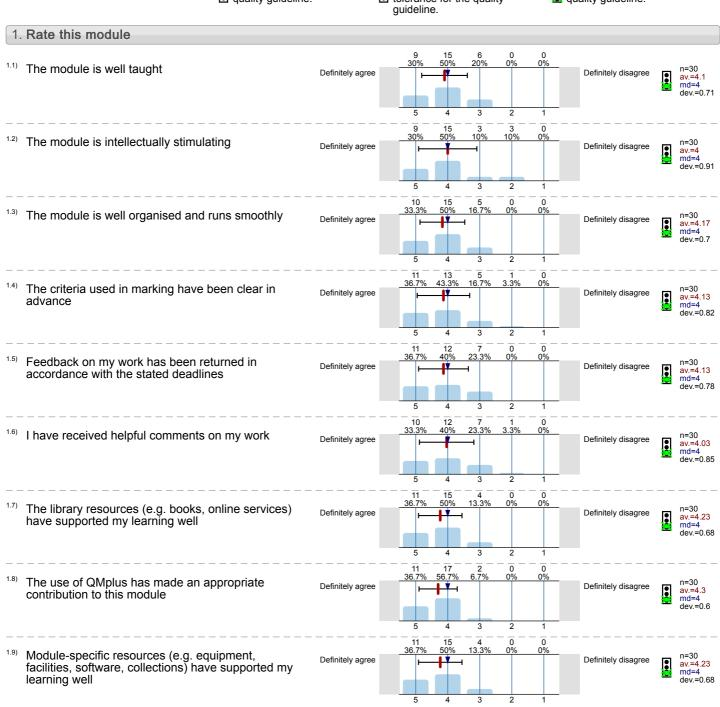
n=No. of responses av.=Mean md=Median dev.=Std. Dev. ab.=Abstention

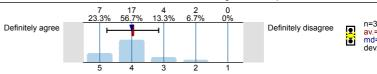


Description of quality symbol

Mean value is below the quality guideline.

Mean is within the range of tolerance for the quality guideline.






Economics of Development (BUSM073) No. of responses = 13 (36.11%)



Legend

Question text



n=No. of responses av.=Mean md=Median dev.=Std. Dev. ab.=Abstention

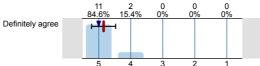


Description of quality symbol

Mean value is below the quality guideline.

Mean is within the range of tolerance for the quality quideline.








Evidence-based Human Resource Management (BUSM136) No. of responses = 10 (27.78%)



Legend

Question text



n=No. of responses av.=Mean md=Median dev.=Std. Dev. ab.=Abstention



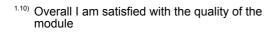
Description of quality symbol

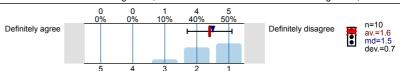
Mean value is below the quality guideline.

Mean is within the range of tolerance for the quality guideline.

Mean value is within the quality guideline.

1. Rate this module The module is well taught Definitely agree Definitely disagree av.=2.1 md=2 dev.=0.74 0 1.2) The module is intellectually stimulating Definitely agree Definitely disagree av.=1.8 md=2 dev.=0.79 40% The module is well organised and runs smoothly n=10 av.=1.7 md=2 dev.=0.67 Definitely agree Definitely disagree The criteria used in marking have been clear in n=10 av.=2.7 md=3 dev.=0.95 Definitely agree Definitely disagree advance 10% 40% 10% Feedback on my work has been returned in n=10 av.=3.1 md=3 dev.=1.29 Definitely agree Definitely disagree • accordance with the stated deadlines įĕį 5 n n ^{1.6)} I have received helpful comments on my work n=10 Definitely agree Definitely disagree av.=2.8 md=3 dev.=0.79 77.8% 11.1% n=9 av.=3.67 md=4 dev.=0.71 The library resources (e.g. books, online services) Definitely agree Definitely disagree have supported my learning well ĕ 40% 30% The use of QMplus has made an appropriate n=10 av.=2.4 md=2.5 dev.=0.97 Definitely agree Definitely disagree contribution to this module Module-specific resources (e.g. equipment, n=10 av.=2.7 md=3 dev.=0.95 Definitely agree Definitely disagree facilities, software, collections) have supported my learning well






Experiments for Business and Analytics (BUSM160) No. of responses = 12 (42.86%)



Legend

Question text



n=No. of responses av.=Mean md=Median dev.=Std. Dev. ab.=Abstention


Page 1

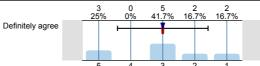


Description of quality symbol

Mean value is below the quality guideline.

Mean is within the range of tolerance for the quality guideline.





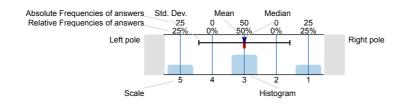


Global Supply Chain Management (BUSM091) No. of responses = 31 (40.26%)



Legend

Question text




n=No. of responses av.=Mean md=Median dev.=Std. Dev. ab.=Abstention

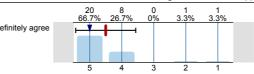


Description of quality symbol

Mean value is below the quality guideline.

Mean is within the range of tolerance for the quality guideline.






Human Resource Management in the Public Services (BUSM077) No. of responses = 27 (35.06%)



Legend

Question text




n=No. of responses av.=Mean md=Median dev.=Std. Dev. ab.=Abstention

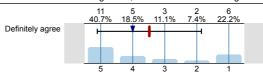


Description of quality symbol

Mean value is below the quality guideline.

Mean is within the range of tolerance for the quality quideline.






Definitely disagree n=27 av.=3.48 md=4 dev =1 6

International Business Strategy (BUSM089) No. of responses = 20 (23.26%)



Legend

Question text



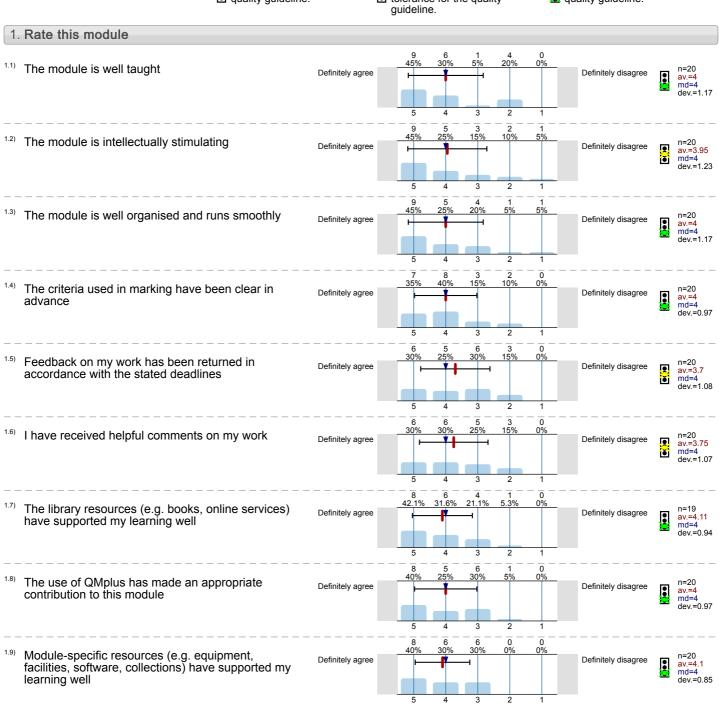
n=No. of responses av.=Mean md=Median dev.=Std. Dev. ab.=Abstention

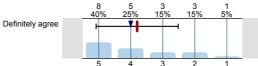


Description of quality symbol

Mean value is below the quality guideline.

Mean is within the range of tolerance for the quality guideline.








International Finance (BUSM115) No. of responses = 18 (31.03%)



Legend

Question text



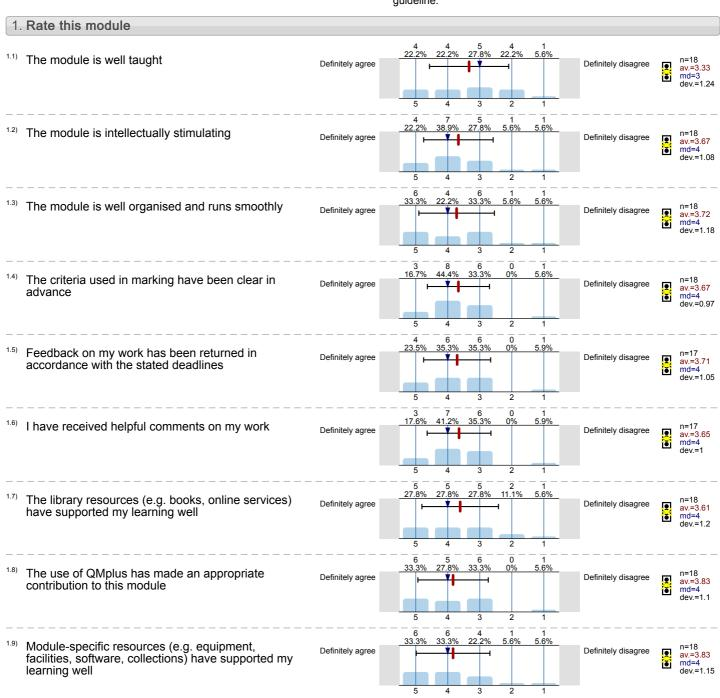
n=No. of responses av.=Mean md=Median dev.=Std. Dev. ab.=Abstention

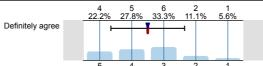


Description of quality symbol

Mean value is below the quality guideline.

Mean is within the range of tolerance for the quality guideline.








International Marketing Communications (BUSM024) No. of responses = 26 (16.46%)



Legend

Question text




n=No. of responses av.=Mean md=Median dev.=Std. Dev. ab.=Abstention




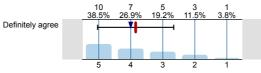
Description of quality symbol

Mean value is below the quality guideline.

Mean is within the range of tolerance for the quality guideline.









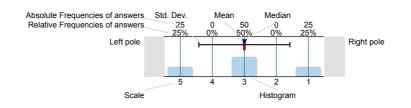


International Reward Management (BUSM049) No. of responses = 11 (22%)



Legend

Question text




n=No. of responses av.=Mean md=Median dev.=Std. Dev. ab.=Abstention

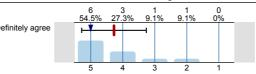


Description of quality symbol

Mean value is below the quality guideline.

Mean is within the range of tolerance for the quality quideline.






Definitely disagree n=11 av.=4.27 md=5 dev.=1.0

Leadership in the Social and Public Sectors (BUSM149) No. of responses = 25 (39.06%)



Legend

Question text




n=No. of responses av.=Mean md=Median dev.=Std. Dev. ab.=Abstention

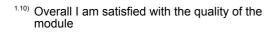


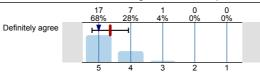
Description of quality symbol

Mean value is below the quality guideline.

Mean is within the range of tolerance for the quality quideline.










Management Consulting (BUSM111) No. of responses = 27 (19.42%)



Legend

Question text




n=No. of responses av.=Mean md=Median dev.=Std. Dev. ab.=Abstention

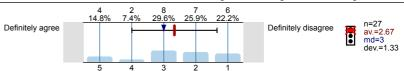


Description of quality symbol

Mean value is below the quality guideline.

Mean is within the range of tolerance for the quality quideline.






Multinationals and Global Business (BUSM028) No. of responses = 23 (19.66%)



Legend

Question text




n=No. of responses av.=Mean md=Median dev.=Std. Dev. ab.=Abstention

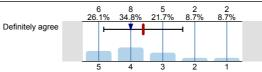


Description of quality symbol

Mean value is below the quality guideline.

Mean is within the range of tolerance for the quality guideline.








New Product Development and Business Ecosystems (BUSM084) No. of responses = 28 (21.71%)



Legend

Question text




n=No. of responses av.=Mean md=Median dev.=Std. Dev. ab.=Abstention

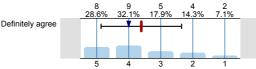


Description of quality symbol

Mean value is below the quality guideline.

Mean is within the range of tolerance for the quality guideline.








Public Financial Management and Accounting (BUSM076) No. of responses = 9 (25.71%)



Legend

Question text




n=No. of responses av.=Mean md=Median dev.=Std. Dev. ab.=Abstention

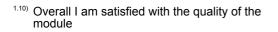


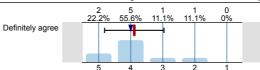
Description of quality symbol

Mean value is below the quality guideline.

Mean is within the range of tolerance for the quality guideline.










Research Methods for Accounting (BUSM143) No. of responses = 23 (28.4%)



Legend

Question text



n=No. of responses av.=Mean md=Median dev.=Std. Dev. ab.=Abstention

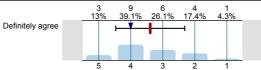


Description of quality symbol

Mean value is below the quality guideline.

Mean is within the range of tolerance for the quality guideline.





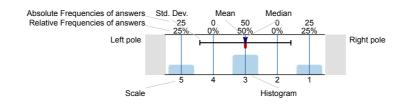


Research Methods for Human Resources Management (BUSM144) No. of responses = 11 (22.45%)



Legend

Question text



n=No. of responses av.=Mean md=Median dev.=Std. Dev. ab.=Abstention



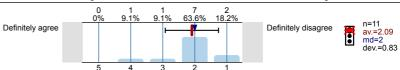
Description of quality symbol

Mean value is below the quality guideline.

Mean is within the range of tolerance for the quality guideline.

Mean value is within the quality guideline.

1. Rate this module The module is well taught Definitely agree Definitely disagree av.=2.27 md=2 dev.=0.9 27.3% 27.3% 36.4% 1.2) The module is intellectually stimulating Definitely agree Definitely disagree av.=2.09 md=2 dev.=1.04 54.5% 18.2% The module is well organised and runs smoothly n=11 av.=2.91 md=3 dev.=1.04 Definitely agree Definitely disagree • 0 36.4% 27.3% The criteria used in marking have been clear in Definitely agree Definitely disagree av.=2.55 md=3 dev.=1.04 advance 72.7% 18.2% Feedback on my work has been returned in n=11 av.=2.73 md=3 dev.=0.9 Definitely agree Definitely disagree accordance with the stated deadlines 5 n 5 45.5% 3 27.3% ^{1.6)} I have received helpful comments on my work n=11 Definitely agree Definitely disagree av.=2.45 md=3 dev.=0.93 72.7% n=11 av.=2.73 md=3 dev.=0.9 The library resources (e.g. books, online services) Definitely agree Definitely disagree have supported my learning well 45.5% 9.1% 18.2% The use of QMplus has made an appropriate n=11 av.=2.82 md=3 dev.=1.08 Definitely agree Definitely disagree contribution to this module n=10 av.=2.7 md=3 dev.=0.95 Module-specific resources (e.g. equipment, Definitely agree Definitely disagree facilities, software, collections) have supported my learning well

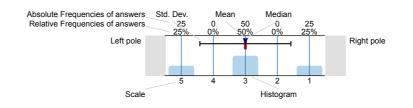


Research Methods for Management (BUSM145) No. of responses = 50 (28.25%)



Legend

Question text



n=No. of responses av.=Mean md=Median dev.=Std. Dev. ab.=Abstention

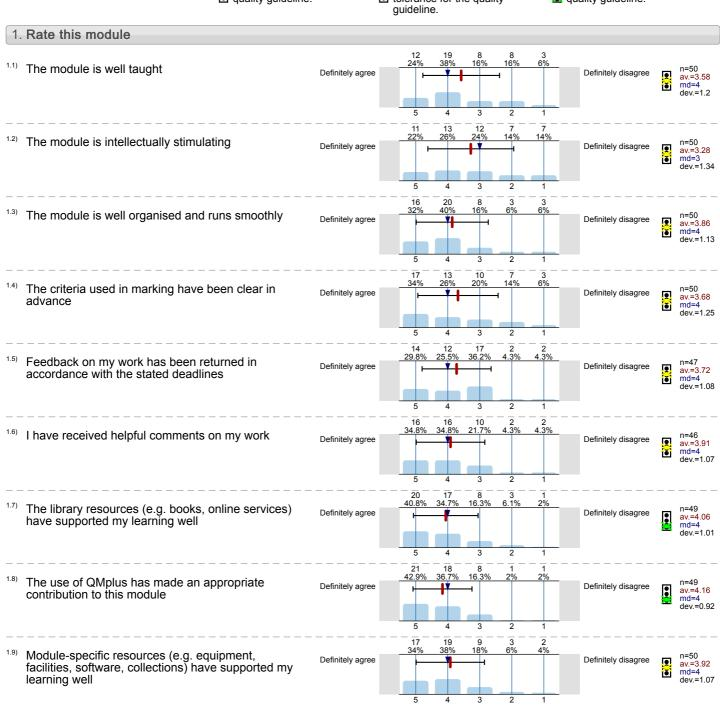
Page 1




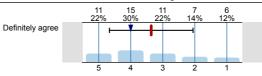
Description of quality symbol

Mean value is below the quality guideline.

Mean is within the range of tolerance for the quality quideline.










Research Methods for Marketing (BUSM098) No. of responses = 34 (17%)



Legend

Question text



n=No. of responses av.=Mean md=Median dev.=Std. Dev. ab.=Abstention



Description of quality symbol

Mean value is below the quality guideline.

Mean is within the range of tolerance for the quality quideline.

Mean value is within the quality guideline.

1. Rate this module The module is well taught Definitely agree Definitely disagree av.=3.18 md=3.5 dev.=1.34 10 8.8% 29.4% 11.8% 26.5% 1.2) The module is intellectually stimulating n=34 av.=2.82 md=3 dev.=1.36 Definitely agree Definitely disagree 32.4% 20.6% 11.8% 20.6% The module is well organised and runs smoothly n=34 av.=3.09 md=3 dev.=1.38 Definitely agree Definitely disagree • اقاً 44.1% 11.8% 14.7% The criteria used in marking have been clear in n=34 av.=3.29 md=4 dev.=1.31 Definitely agree Definitely disagree advance 24.2% 9.1% Feedback on my work has been returned in n=33 av.=3.15 md=3 dev.=1.15 Definitely agree Definitely disagree • accordance with the stated deadlines įĕį ^{1.6)} I have received helpful comments on my work n=33 Definitely agree Definitely disagree av.=3.09 md=3 dev.=1.18 32.4% 2.9% 11.8% n=34 av.=3.44 md=4 dev.=1.19 The library resources (e.g. books, online services) Definitely agree Definitely disagree have supported my learning well ĕ 8 23.5% 41.2% 11.8% The use of QMplus has made an appropriate n=34 av.=3.38 md=4 dev.=1.21 Definitely agree Definitely disagree contribution to this module įĕį 33 Module-specific resources (e.g. equipment, n=33 av.=3.18 md=3 dev.=1.13 Definitely agree Definitely disagree facilities, software, collections) have supported my learning well




Risk and Crisis Management (BUSM117) No. of responses = 15 (23.44%)



Legend

Question text




n=No. of responses av.=Mean md=Median dev.=Std. Dev. ab.=Abstention

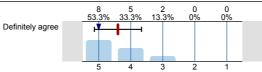


Description of quality symbol

Mean value is below the quality guideline.

Mean is within the range of tolerance for the quality guideline.








Social and Political Marketing (BUSM095) No. of responses = 26 (17.93%)



Legend

Question text




n=No. of responses av.=Mean md=Median dev.=Std. Dev. ab.=Abstention

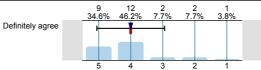


Description of quality symbol

Mean value is below the quality guideline.

Mean is within the range of tolerance for the quality guideline.








Social and Sustainable Innovation (BUSM146) No. of responses = 14 (24.14%)



Legend

Question text



n=No. of responses av.=Mean md=Median dev.=Std. Dev. ab.=Abstention



Description of quality symbol

Mean value is below the quality guideline.

Mean is within the range of tolerance for the quality auideline.



