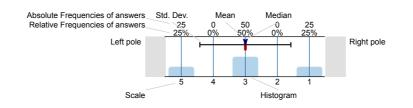
Business Law (BUS205) No. of responses = 56 (30.6%)



Legend

Question text




n=No. of responses av.=Mean md=Median dev.=Std. Dev. ab.=Abstention

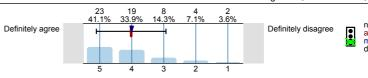


Description of quality symbol

Mean value is below the quality guideline.

Mean is within the range of tolerance for the quality quideline.





Entrepreneurial Learning (BUS230) No. of responses = 30 (21.43%)



Legend

Question text



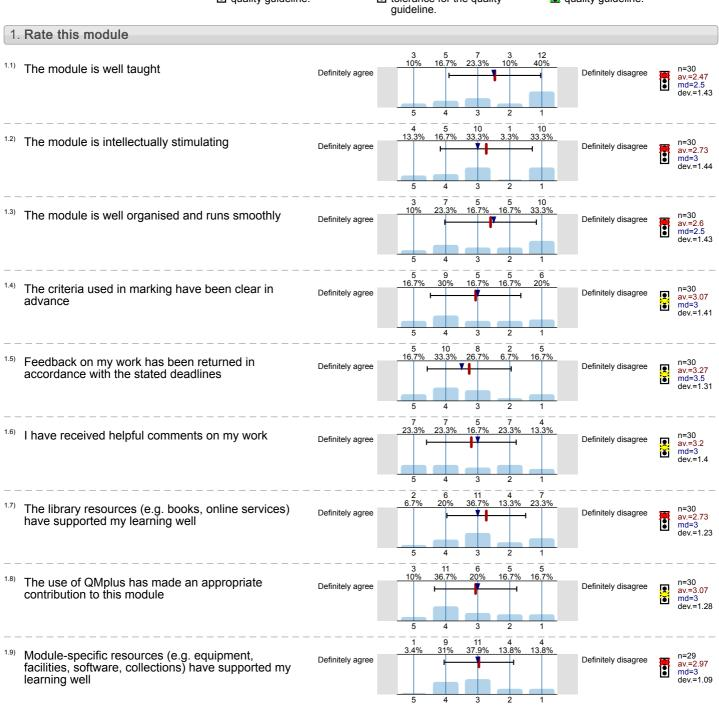
n=No. of responses av.=Mean md=Median dev.=Std. Dev. ab.=Abstention

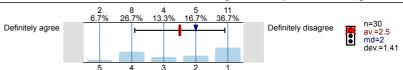


Description of quality symbol

Mean value is below the quality guideline.

Mean is within the range of tolerance for the quality guideline.





Ethics and Business (BUS212) No. of responses = 36 (27.48%)



Legend

Question text



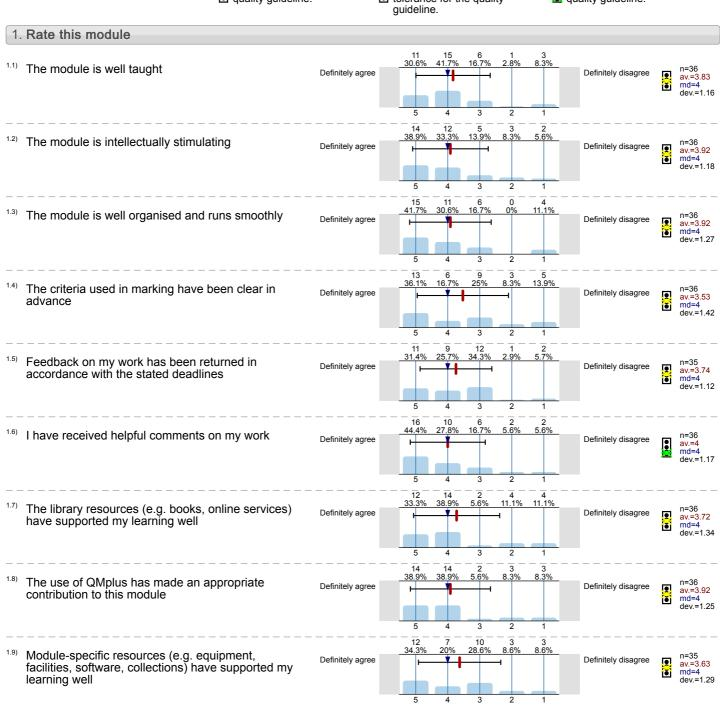
n=No. of responses av.=Mean md=Median dev.=Std. Dev. ab.=Abstention

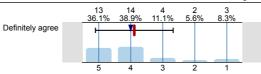


Description of quality symbol

Mean value is below the quality guideline.

Mean is within the range of tolerance for the quality guideline.







Evidence-Based Management (BUS242) No. of responses = 9 (26.47%)



Legend

Question text



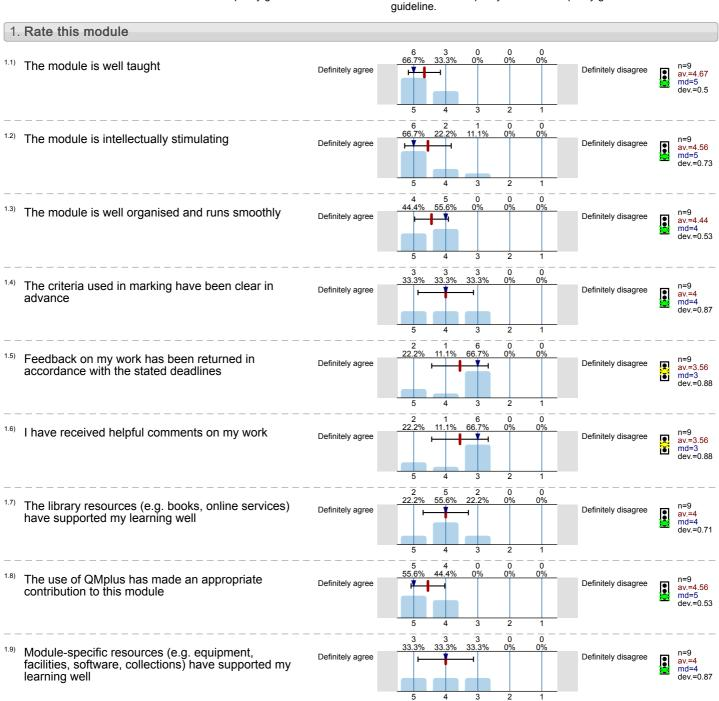
n=No. of responses av.=Mean md=Median dev.=Std. Dev. ab.=Abstention

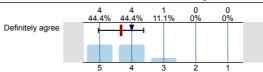


Description of quality symbol

Mean value is below the quality guideline.

Mean is within the range of tolerance for the quality guideline.







Financial Institutions (BUS201) No. of responses = 13 (16.67%)



Legend

Question text



n=No. of responses av.=Mean md=Median dev.=Std. Dev. ab.=Abstention

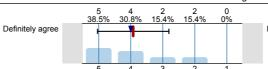


Description of quality symbol

Mean value is below the quality guideline.

Mean is within the range of tolerance for the quality guideline. Mean value is within the quality guideline.

1. Rate this module The module is well taught Definitely agree Definitely disagree av.=3.92 md=4 dev.=1.04 30.8% 38.5% 30.8% 1.2) The module is intellectually stimulating Definitely agree Definitely disagree av.=4 md=4 dev.=0.82 7.7% 15.4% 46.2% The module is well organised and runs smoothly n=13 av.=3.85 md=4 dev.=1.41 Definitely agree Definitely disagree • اقاً 46.2% 30.8% The criteria used in marking have been clear in n=13 av.=4.15 md=4 dev.=0.99 Definitely agree Definitely disagree advance 3 23.1% 46.2% 23.1% Feedback on my work has been returned in n=13 av.=4 md=4 dev.=1.22 Definitely agree Definitely disagree accordance with the stated deadlines 6 46.2% 0 n ^{1.6)} I have received helpful comments on my work n=13 Definitely agree Definitely disagree av.=4.08 md=4 dev.=0.76 30.8% 46.2% n=13 av.=4 md=4 dev.=1.08 The library resources (e.g. books, online services) Definitely agree Definitely disagree have supported my learning well 0 84.6% The use of QMplus has made an appropriate n=13 av.=4.77 md=5 dev.=0.6 Definitely agree Definitely disagree contribution to this module Module-specific resources (e.g. equipment, n=13 av.=4.08 md=4 dev.=0.95 Definitely agree Definitely disagree facilities, software, collections) have supported my learning well



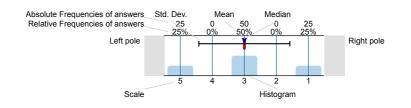
Definitely disagree n=13 av.=3.92 md=4 dev.=1.1

International Corporate Reporting (BUS224) No. of responses = 30 (21.58%)



Legend

Question text



n=No. of responses av.=Mean md=Median dev.=Std. Dev. ab.=Abstention



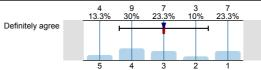
Description of quality symbol

Mean value is below the quality guideline.

Mean is within the range of tolerance for the quality

Mean value is within the quality guideline.

auideline. 1. Rate this module The module is well taught Definitely agree Definitely disagree av.=2.83 md=3 dev.=1.32 12 1.2) The module is intellectually stimulating Definitely agree Definitely disagree av.=2.93 md=3 dev.=1.26 33.3% 6.7% The module is well organised and runs smoothly n=30 av.=3.07 md=3 dev.=1.28 Definitely agree Definitely disagree • اقاً 16.7% The criteria used in marking have been clear in n=30 av.=3.33 md=4 dev.=1.4 Definitely agree Definitely disagree advance 8 26.7% 23.3% Feedback on my work has been returned in n=30 av.=3.43 md=4 dev.=1.36 Definitely agree Definitely disagree le l accordance with the stated deadlines įĕį 5 10 ^{1.6)} I have received helpful comments on my work n=30 Definitely agree Definitely disagree av.=3.57 md=4 dev.=1.45 23.3% n=30 av.=3.43 md=4 dev.=1.28 The library resources (e.g. books, online services) Definitely agree Definitely disagree have supported my learning well ĕ 2 6.9% 20.7% 13.8% 17.2% The use of QMplus has made an appropriate n=29 av.=3.41 md=4 dev.=1.38 Definitely agree Definitely disagree contribution to this module įĕį Module-specific resources (e.g. equipment, n=30 av.=3.23 md=3 dev.=1.3 Definitely agree Definitely disagree facilities, software, collections) have supported my learning well







Management Accouting for Decision Making (BUS239) No. of responses = 25 (18.38%)



Legend

Question text




n=No. of responses av.=Mean md=Median dev.=Std. Dev. ab.=Abstention

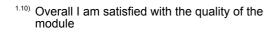


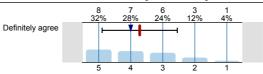
Description of quality symbol

Mean value is below the quality guideline.

Mean is within the range of tolerance for the quality guideline.









Microeconomics for Managers (BUS208) No. of responses = 47 (27.01%)



Legend

Question text



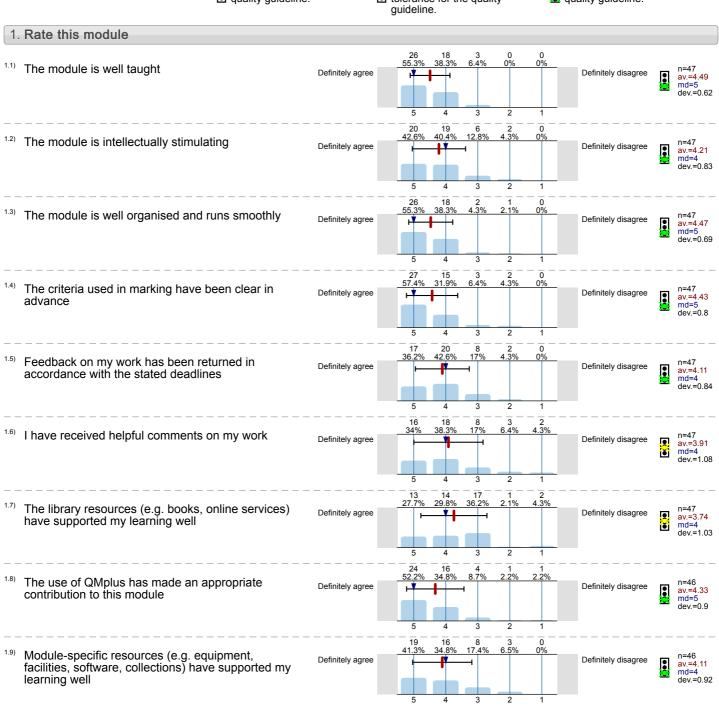
n=No. of responses av.=Mean md=Median dev.=Std. Dev. ab.=Abstention

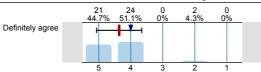


Description of quality symbol

Mean value is below the quality guideline.

Mean is within the range of tolerance for the quality guideline.





Definitely disagree

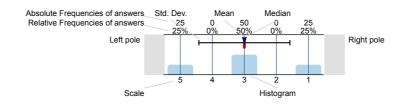


Operations Management (BUS002) No. of responses = 55 (25.82%)



Legend

Question text



n=No. of responses av.=Mean md=Median dev.=Std. Dev. ab.=Abstention

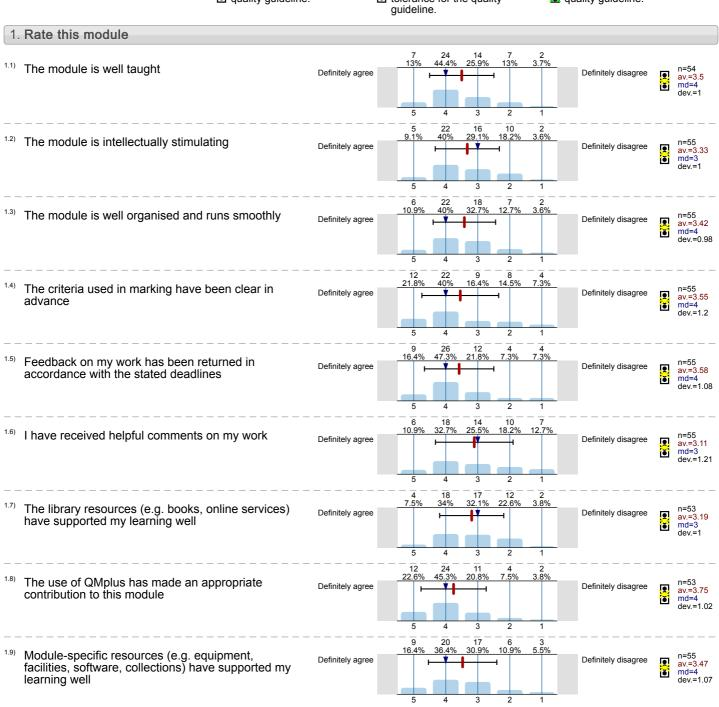
Page 1

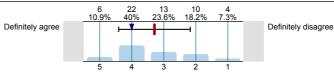


Description of quality symbol

Mean value is below the quality guideline.

 Mean is within the range of tolerance for the quality guideline.






Persuasive Strategies in Marketing (BUS220) No. of responses = 47 (28.83%)



Legend

Question text



n=No. of responses av.=Mean md=Median dev.=Std. Dev. ab.=Abstention

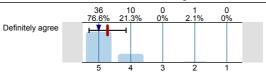


Description of quality symbol

Mean value is below the quality guideline.

Mean is within the range of tolerance for the quality guideline. Mean value is within the quality guideline.

1. Rate this module The module is well taught Definitely agree Definitely disagree av.=4.77 md=5 dev.=0.56 35 74.5% 1.2) The module is intellectually stimulating n=47 av.=4.64 md=5 dev.=0.7 Definitely agree Definitely disagree 3 78.7% The module is well organised and runs smoothly n=47 av.=4.74 md=5 dev.=0.53 Definitely agree Definitely disagree 56.5% The criteria used in marking have been clear in n=46 av.=4.37 md=5 Definitely agree Definitely disagree advance dev.=0.85 23.4% 46.8% Feedback on my work has been returned in Definitely agree Definitely disagree av.=4.13 md=4 dev.=0.95 accordance with the stated deadlines 5 n ^{1.6)} I have received helpful comments on my work Definitely agree Definitely disagree av.=4.22 md=5 dev.=0.94 12 25.5% 46.8% n=47 av.=4.17 md=4 dev.=0.89 The library resources (e.g. books, online services) Definitely agree Definitely disagree have supported my learning well 33 70.2% 17% The use of QMplus has made an appropriate n=47 av.=4.55 md=5 dev.=0.77 Definitely agree Definitely disagree contribution to this module 10 0 Module-specific resources (e.g. equipment, n=47 av.=4.38 md=5 dev.=0.82 Definitely agree Definitely disagree facilities, software, collections) have supported my learning well



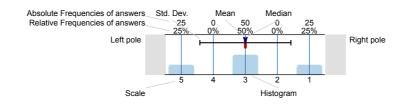


Research Methodology (BUS007) No. of responses = 30 (28.04%)



Legend

Question text



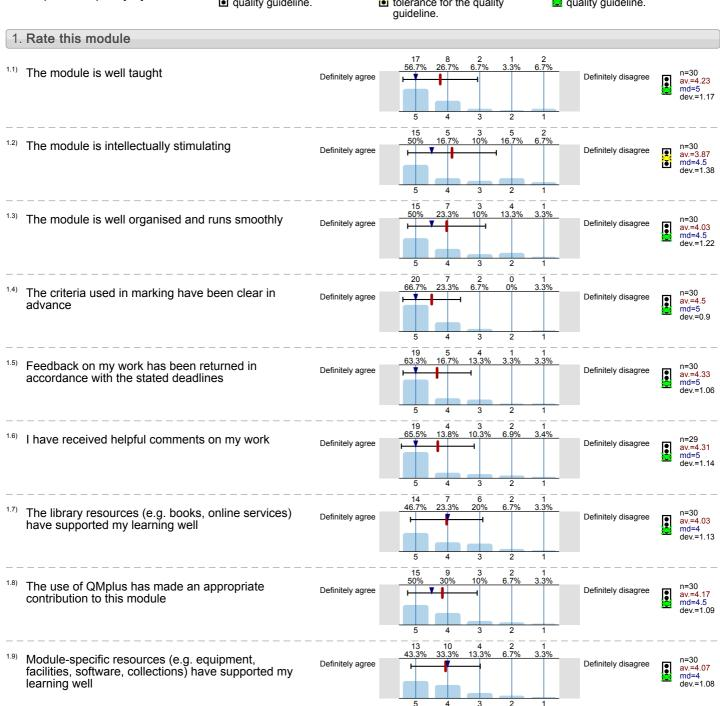
n=No. of responses av.=Mean md=Median dev.=Std. Dev. ab.=Abstention

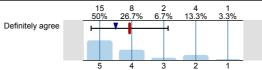


Description of quality symbol

Mean value is below the quality guideline.

Mean is within the range of tolerance for the quality auideline.









Services Marketing (BUS240) No. of responses = 21 (34.43%)



Legend

Question text




n=No. of responses av.=Mean md=Median dev.=Std. Dev. ab.=Abstention

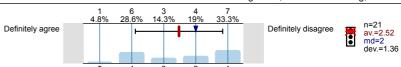


Description of quality symbol

Mean value is below the quality guideline.

Mean is within the range of tolerance for the quality quideline.





Strategic Marketing (BUS226) No. of responses = 19 (31.15%)



Legend

Question text



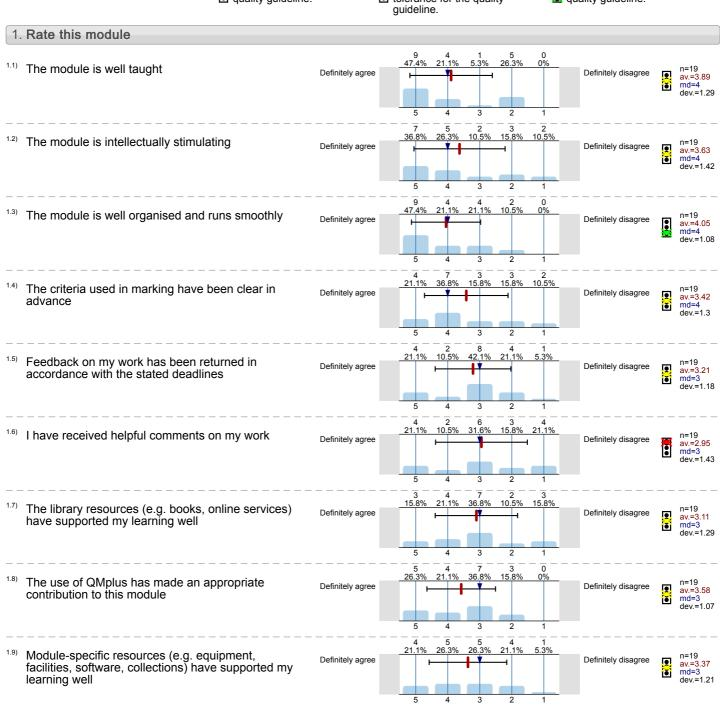
n=No. of responses av.=Mean md=Median dev.=Std. Dev. ab.=Abstention



Description of quality symbol

Mean value is below the quality guideline.

Mean is within the range of tolerance for the quality quideline.





Strategy (BUS204) No. of responses = 47 (27.17%)



Legend

Question text



n=No. of responses av.=Mean md=Median dev.=Std. Dev. ab.=Abstention



Description of quality symbol

Mean value is below the quality guideline.

Mean is within the range of tolerance for the quality quideline.

