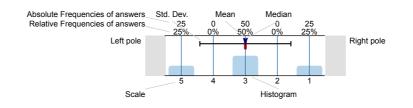
Business Analysis and Financial Accounting (BUS333) No. of responses = 19 (20.65%)



Legend

Question text



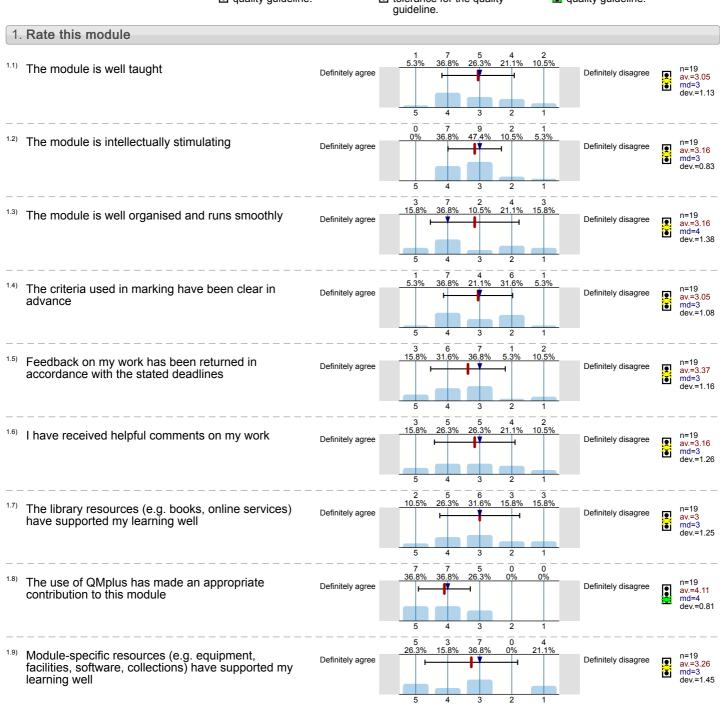
n=No. of responses av.=Mean md=Median dev.=Std. Dev. ab.=Abstention



Description of quality symbol

Mean value is below the quality guideline.

Mean is within the range of tolerance for the quality quideline.





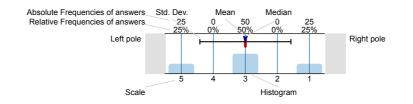


Consumer Psychology (BUS318) No. of responses = 55 (31.98%)



Legend

Question text




n=No. of responses av.=Mean md=Median dev.=Std. Dev. ab.=Abstention

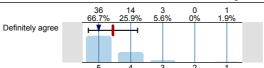


Description of quality symbol

Mean value is below the quality guideline.

Mean is within the range of tolerance for the quality quideline.



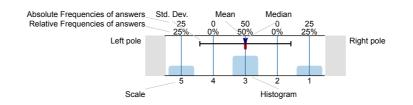


Financial Institutions Management (BUS339) No. of responses = 21 (38.89%)



Legend

Question text



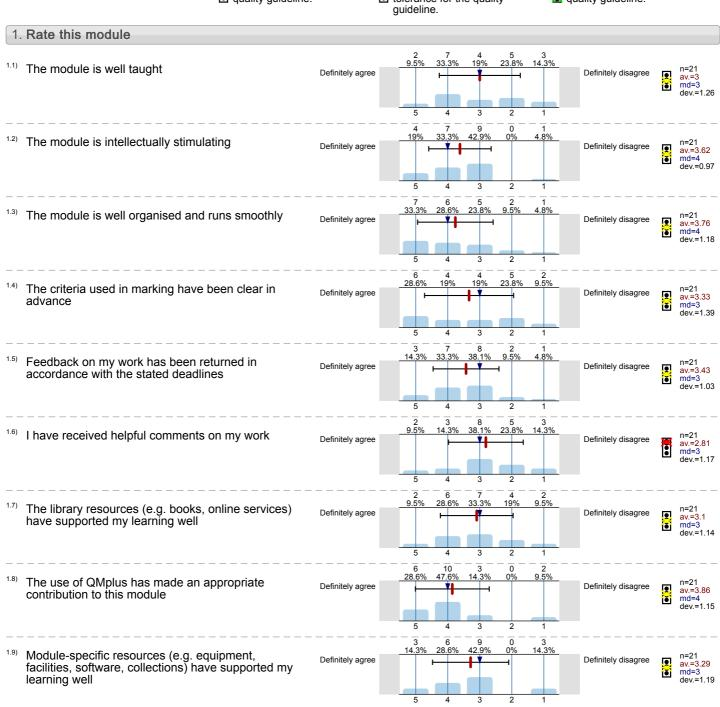
n=No. of responses av.=Mean md=Median dev.=Std. Dev. ab.=Abstention



Description of quality symbol

Mean value is below the quality guideline.

Mean is within the range of tolerance for the quality quideline.







Financial Management (BUS306) No. of responses = 27 (20.15%)



Legend

Question text



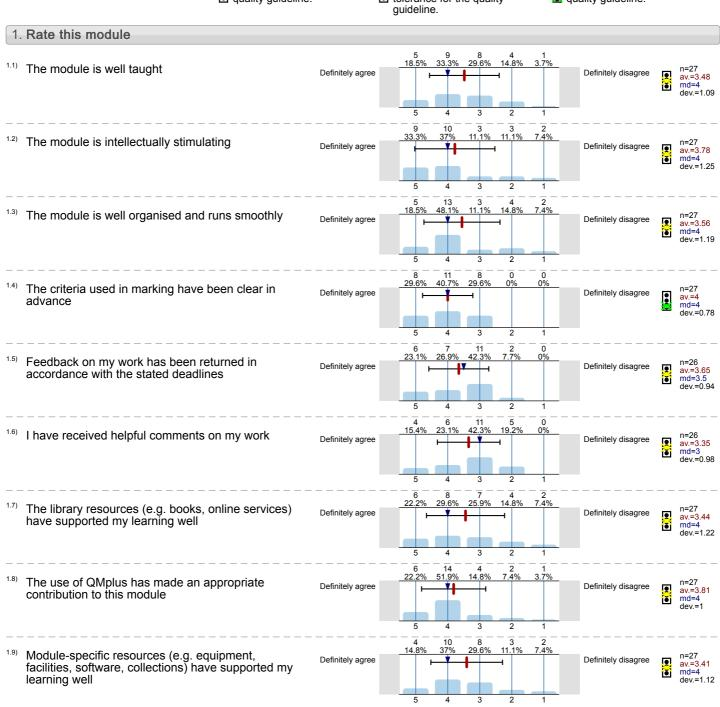
n=No. of responses av.=Mean md=Median dev.=Std. Dev. ab.=Abstention

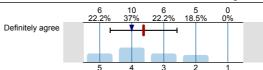


Description of quality symbol

Mean value is below the quality guideline.

Mean is within the range of tolerance for the quality quideline.





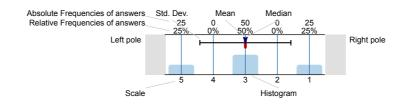
Definitely disagree n=27 av.=3.63 md=4 dev.=1.0

Financial Markets and Institutions (BUS340) No. of responses = 18 (19.57%)



Legend

Question text



n=No. of responses av.=Mean md=Median dev.=Std. Dev. ab.=Abstention

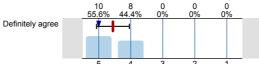


Description of quality symbol

Mean value is below the quality guideline.

Mean is within the range of tolerance for the quality guideline. Mean value is within the quality guideline.

1. Rate this module The module is well taught Definitely agree Definitely disagree av.=4.56 md=5 dev.=0.51 10 0 0 44.4% 55.6% 1.2) The module is intellectually stimulating n=18 av.=4.44 md=4 Definitely agree Definitely disagree dev.=0.51 72.2% The module is well organised and runs smoothly n=18 av.=4.67 md=5 dev.=0.59 Definitely agree Definitely disagree • 66.7% The criteria used in marking have been clear in Definitely agree Definitely disagree av.=4.56 md=5 dev.=0.7 advance Feedback on my work has been returned in n=18 av.=4.44 md=4.5 dev.=0.62 Definitely agree Definitely disagree accordance with the stated deadlines 0 n 38.9% ^{1.6)} I have received helpful comments on my work n=18 Definitely agree Definitely disagree av.=4.39 md=4.5 dev.=0.7 27.8% 16.7% 50% n=18 av.=4.22 md=4.5 dev.=0.94 The library resources (e.g. books, online services) Definitely agree Definitely disagree have supported my learning well 12 66.7% 0 0 33.3% The use of QMplus has made an appropriate n=18 av.=4.67 md=5 dev.=0.49 Definitely agree Definitely disagree contribution to this module 10 Module-specific resources (e.g. equipment, n=18 av.=4.44 md=5 dev.=0.7 Definitely agree Definitely disagree facilities, software, collections) have supported my learning well



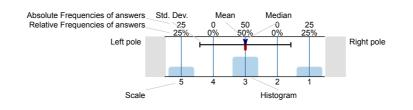


Firm Governance and Strategy in the Institution Context (BUS338) No. of responses = 9 (11.69%)



Legend

Question text



n=No. of responses av.=Mean md=Median dev.=Std. Dev. ab.=Abstention

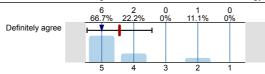


Description of quality symbol

Mean value is below the quality guideline.

Mean is within the range of tolerance for the quality guideline.





Global Supply Chains (BUS326) No. of responses = 51 (28.18%)



Legend

Question text



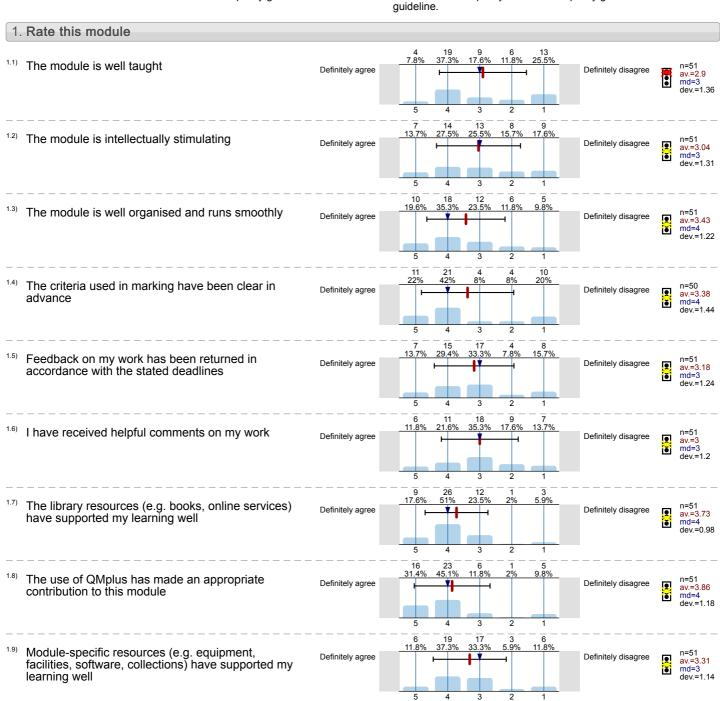
n=No. of responses av.=Mean md=Median dev.=Std. Dev. ab.=Abstention

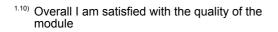


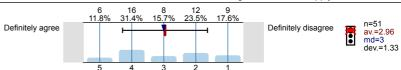
Description of quality symbol

Mean value is below the quality guideline.

Mean is within the range of tolerance for the quality guideline.







Macroeconomics Modelling and Policy (BUS330) No. of responses = 16 (17.39%)



Legend

Question text



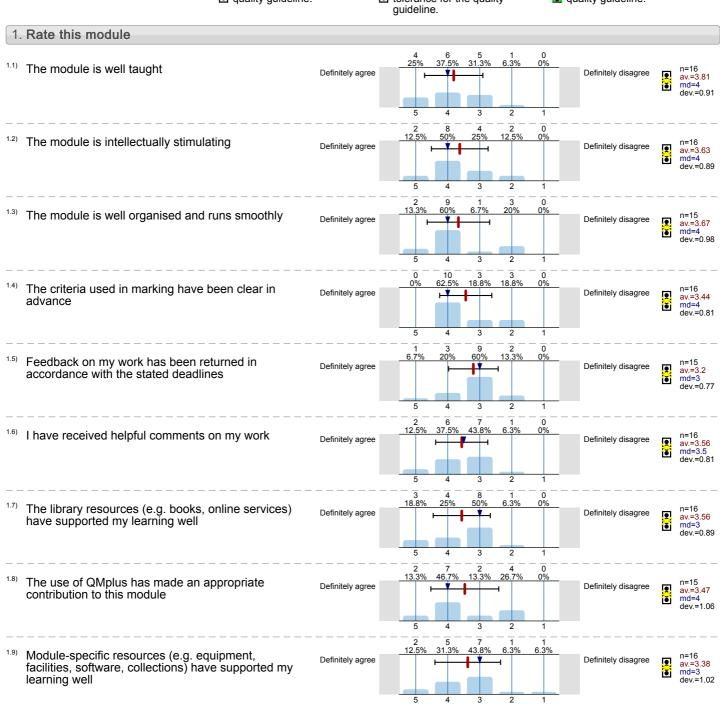
n=No. of responses av.=Mean md=Median dev.=Std. Dev. ab.=Abstention

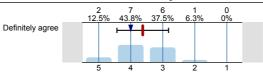


Description of quality symbol

Mean value is below the quality guideline.

Mean is within the range of tolerance for the quality quideline.





Managing Diversity (BUS305) No. of responses = 34 (26.77%)



Legend

Question text




n=No. of responses av.=Mean md=Median dev.=Std. Dev. ab.=Abstention

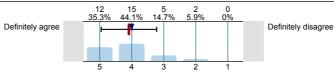


Description of quality symbol

Mean value is below the quality guideline.

Mean is within the range of tolerance for the quality guideline.





Organisation and Identity (BUS302) No. of responses = 23 (21.1%)



Legend

Question text




n=No. of responses av.=Mean md=Median dev.=Std. Dev. ab.=Abstention

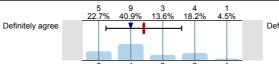


Description of quality symbol

Mean value is below the quality guideline.

Mean is within the range of tolerance for the quality





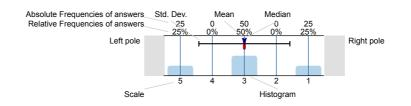
Definitely disagree n=22 av.=3.5 md=4 dev=1.

Social and Political Marketing (BUS316) No. of responses = 32 (21.05%)



Legend

Question text



n=No. of responses av.=Mean md=Median dev.=Std. Dev. ab.=Abstention



Description of quality symbol

Mean value is below the quality guideline.

Mean is within the range of tolerance for the quality

