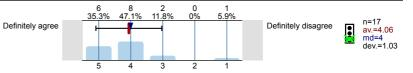
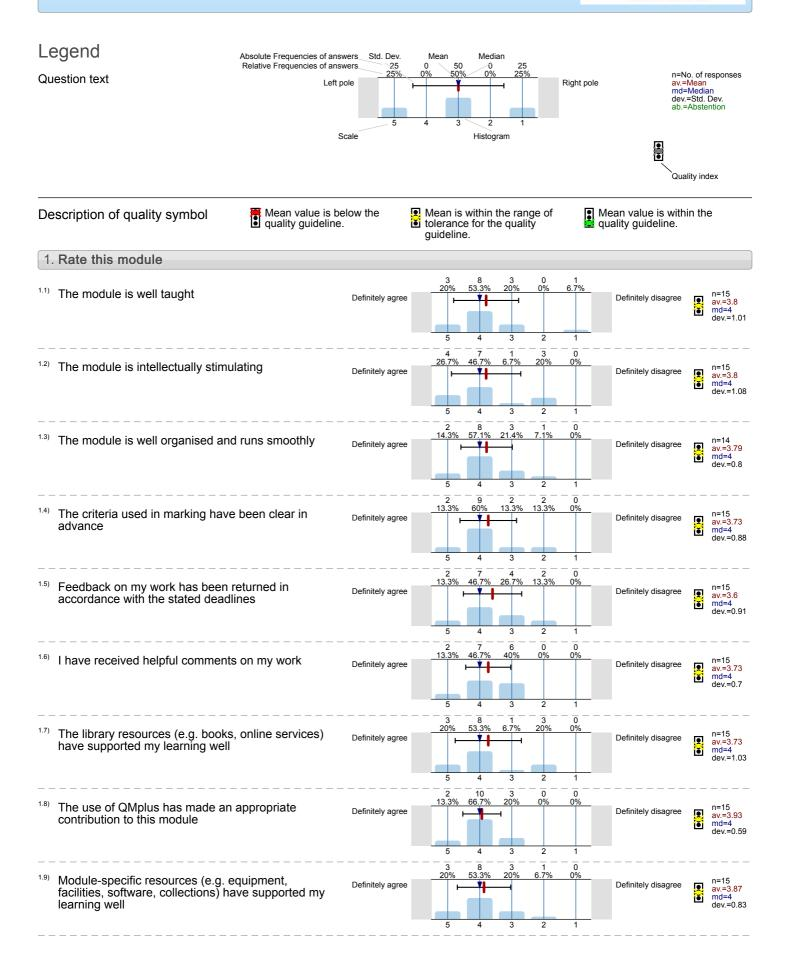
School of Business and Management Accounting for Business Models (BUSM070) No. of responses = 17 (33.33%)

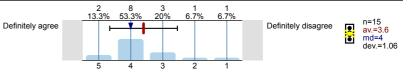
15 25 25%	Mean Median 0% 50% 0% 25% 4 3 2 1 Histogram	Right pole	n=No. of respor av=Mean md=Median dev.=Std. Dev. ab.=Abstention	
below the e.	 Mean is within the range of tolerance for the quality guideline. 	I M	· · ·	
Definitely agree		1 5.9%	md=	=4.18
Definitely agree	6 10 0 0 35.3% 58.8% 0% 0% 5 4 3 2	1 5.9% 1	md=	=4.18
Definitely agree	$ \begin{array}{cccccccccccccccccccccccccccccccccccc$	1 5.9% 1	md=	4.06
Definitely agree	$ \begin{array}{cccccccccccccccccccccccccccccccccccc$	1 5.9% 1	Definitely disagree av = md= md= dev.	=4.35 =5
Definitely agree	4 23.5% 47.1% 23.5% 0% 5 4 3 2	1 5.9% 1	(ĭ) md=	=3.82
Definitely agree	4 6 6 0 23.5% 35.3% 0% 5 4 3 2	1 5.9% 1	📑 md=	3.71
Definitely agree	$ \begin{array}{c ccccccccccccccccccccccccccccccccccc$	1 5.9%	md=	4.12
Definitely agree	$ \begin{array}{cccccccccccccccccccccccccccccccccccc$	1 5.9% 1	Definitely disagree	=4
— — — — — — — — — — — Definitely agree	5 9 2 0 29.4% 52.9% 11.8% 0% 5 4 3 2	1 5.9% 1	Definitely disagree	=4 =4
	t pole Scale 5 Scale Sca	Iswers 255 0 50 0 25 t pole 25% 0 50% 0 25 t pole 50% 0 25 t pole 5 4 3 2 1 Scale Histogram Definitely agree $41.2\% 47.1\% 5.9\% 0\%$ Definitely agree $41.2\% 47.1\% 5.9\% 0\%$ Definitely agree $5 4 3 2$ 35.3% 58.8% 0% 0% Definitely agree $5 4 3 2$ 35.3% 52.9% 0% 5.9% Definitely agree $5 4 3 2$ 35.3% 52.9% 0% 5.9% Definitely agree $5 4 3 2$ 23.5% 47.1% 23.5% 0% Definitely agree $5 4 3 2$ Definitely agree $5 9\% 11.8\% 0\%$	Iswers 1 225, 0, 50, 0, 25, 25, 1 1 pole 5, 4, 3, 2, 1 Scale Definitely agree Definitely agree	Insversion 225 00 500 00 25 1000 25 1000 00 25 1000 00 00 25 1000 00 00 00 00 00 00 00 00 00 00 00 0



School of Business and Management Comparative Employment Relations (BUSM016) No. of responses = 15 (30.61%)



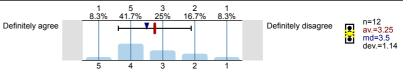




School of Business and Management Corporate Finance for Managers (BUSM030) No. of responses = 12 (23.53%)

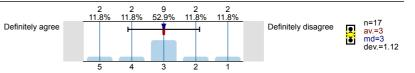


	egend estion text	Absolute Frequencies of ar Relative Frequencies of ar Lef		Mean Median 0 50 0 50% 0% 4 3 2 Histogran	1	ght pole	n=No. of av.=Mea md=Med dev.=Std ab.=Absi	ian . Dev.
							Quality in	ndex
De	scription of quality symbol	Mean value is l quality guidelin	below the e.	 Mean is within the tolerance for the organization guideline. 	e range of quality	Mean val 🛃 Mean val	ue is within thuideline.	ne
1.	Rate this module							
1.1)	The module is well taught		Definitely agree			1 3% Definite	ely disagree	n=12 av.=3.08 md=3 dev.=0.9
— — 1.2)	The module is intellectually stin	nulating	Definitely agree	2 4 16.7% 33.3% 41 5 4		1 3% Definite	ely disagree	u 0.0
1.3)	The module is well organised a	nd runs smoothly	Definitely agree	2 3 16.7% 25% 16 5 4		2 .7% Definite	ely disagree	
1.4)	The criteria used in marking ha advance	ve been clear in	Definitely agree		5 <u>% 8.3% 16</u>	2	ely disagree	n=12 av.=3.17 md=3.5 dev.=1.27
1.5)	Feedback on my work has bee accordance with the stated dea	n returned in Idlines	Definitely agree			0 Definite	ely disagree	41. 0.00
 1.6)	I have received helpful commen	nts on my work	Definitely agree	_ _	8 2 0.7% 16.7% 8.	1 3% Definite	ely disagree	n=12 av.=2.75 md=3 dev.=0.75
1.7)	The library resources (e.g. book have supported my learning we	ks, online services) Il	Definitely agree	<u>2</u> <u>3</u>	7 0 3.3% 0% C	0	ely disagree	
 1.8)	The use of QMplus has made a contribution to this module	an appropriate	Definitely agree		1 2 .3% 16.7% (0	ely disagree	a 0.01
— — 1.9)	Module-specific resources (e.g facilities, software, collections) learning well	equipment, have supported my	Definitely agree	2 18.2% 27.3% 45 5 4	5 1 5.5% 9.1% C	0 — — — — — — — — — — — — — — — — — — —	ely disagree	



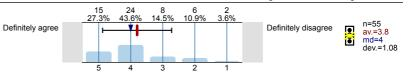
School of Business and Management Corporate Reporting (BUSM113) No. of responses = 17 (33.33%)

Legend Absolute Frequencies of a Relative Frequencies of a Let		Mean Median 0 50 0 25 0% 25% 4 3 2 1 Histogram	Right pole	av.=Me md=Me dev.=S	edian td. Dev. istention
Description of quality symbol quality guidelir	below the le.	Mean is within the range of tolerance for the quality guideline.	lel M E	lean value is within uality guideline.	the
1. Rate this module					
^{1.1)} The module is well taught	Definitely agree	11.8% 11.8% 47.1% 11.8% 5 4 3 2	3 17.6%	Definitely disagree	n=17 av.=2.88 md=3 dev.=1.22
^{1.2)} The module is intellectually stimulating	Definitely agree	$ \begin{array}{cccccccccccccccccccccccccccccccccccc$	2 11.8%		n=17 av.=3.24 md=3 dev.=1.09
^{1.3)} The module is well organised and runs smoothly	Definitely agree	$ \begin{array}{cccccccccccccccccccccccccccccccccccc$		Definitely disagree	n=16 av.=2.94 md=3 dev.=1.18
 ^{1.4)} The criteria used in marking have been clear in advance 	Definitely agree	$ \begin{array}{cccccccccccccccccccccccccccccccccccc$	2 11.8%	• •	n=17 av.=3.47 md=3 dev.=1.23
 ^{1.5)} Feedback on my work has been returned in accordance with the stated deadlines 	Definitely agree	2 2 9 1 12.5% 12.5% 56.3% 6.3% 5 4 3 2	2 12.5% 1	•	n=16 av.=3.06 md=3 dev.=1.12
^{1.6)} I have received helpful comments on my work	Definitely agree	5 4 3 2	2 11.8%	Definitely disagree	n=17 av.=2.94 md=3 dev.=1.03
 ^{1.7)} The library resources (e.g. books, online services) have supported my learning well 	Definitely agree	3 4 5 2 17.6% 23.5% 29.4% 11.8% 5 4 3 2	3 17.6% 1	•	n=17 av.=3.12 md=3 dev.=1.36
^{1.8)} The use of QMplus has made an appropriate contribution to this module	Definitely agree	$ \begin{array}{cccccccccccccccccccccccccccccccccccc$	3 18.8%		n=16 av.=3.31 md=4 dev.=1.4
^{1.9)} Module-specific resources (e.g. equipment, facilities, software, collections) have supported my learning well	Definitely agree	3 17.6% 29.4% 29.4% 11.8% 5 5 4 3 2 29.4% 11.8%	2 11.8% 1		n=17 av.=3.29 md=3 dev.=1.26



School of Business	and Management	E-Marketing	BLISM044
Ochool of Dusiness	and management,	L marketing,	00010044

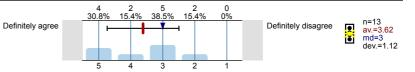
School of Business and Management Queen Mary E-Marketing (BUSM044) No. of responses = 55 (27.36%) University of London Legend Absolute Frequencies of answers Std. Dev Mear Median Relative Frequencies of answers 25 0 50 0 25 n=No. of responses av.=Mean md=Median dev.=Std. Dev. ab.=Abstention 0% Question text Left pole Right pole 5 Δ Scale Histogram Quality index Mean value is below the Mean is within the range of Mean value is within the Description of quality symbol quality guideline. tolerance for the quality quality guideline. auideline. 1. Rate this module 27 49 1% 8 14.5% 6 10.9% 1 <u>1.8%</u> 1.1) The module is well taught n=55 Definitely agree Definitely disagree ۲ av.=3.82 md=4 dev.=0.98 Õ 5 18 20 12 0 5 32.7% 36.4% 21.8% 9.1% ٨Ō ^{1.2)} The module is intellectually stimulating n=55 av.=3.93 md=4 dev.=0.96 Definitely agree Definitely disagree ۲ Õ 5 4 3 2 19 25 6 10.9% 34.5% 45.5% 7.3% 1.3) 1.8% The module is well organised and runs smoothly n=55 av.=4.04 md=4 dev.=0.96 Definitely agree Definitely disagree • 5 24 17 44.4% 31.5% 16.7% 5 1 1.4) The criteria used in marking have been clear in n=54 av.=4.11 md=4 dev.=1 Definitely agree Definitely disagree . advance 5 3 18 33.3% 18 33.3% 25.9% 5.6% 1.9% 1.5) Feedback on my work has been returned in Definitely agree Definitely disagree n=54 av.=3.91 md=4 dev.=1 . accordance with the stated deadlines Ĩ 5 3 4 2 15 27.8% 20 379 14 25.9% 1.9% ^{1.6)} I have received helpful comments on my work n=54 Definitely agree Definitely disagree n=54 av.=3.81 md=4 dev.=0.99 ۲ Õ 21 9 20 4 16.4% 7 36.4% 38.2% 1.8% 1.7) The library resources (e.g. books, online services) n=55 av.=4 md=4 dev.=1 Definitely agree Definitely disagree : have supported my learning well 5 3 28 19 4 0 50.9% 34.5% 7.3% 3% 0% 1.8) The use of QMplus has made an appropriate n=55 av.=4.29 md=5 dev.=0.9 Definitely agree Ļ Definitely disagree : contribution to this module 5 21 20 5 36.4% 38 14 5% 9 1% 1.8% 1.9) Module-specific resources (e.g. equipment, n=55 av.=4 md=4 dev.=1.04 Definitely agree Definitely disagree : facilities, software, collections) have supported my learning well 5 3 2



School of Business and Management Entrepreneurship & Innovation (BUSM133) No. of responses = 13 (24.53%)



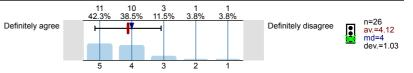
	egend estion text	Absolute Frequencies of ar Relative Frequencies of ar Lefi		Mean Median 0 50 0 25 0% 50% 0% 25% 4 3 2 1 Histogram	Right pole	av.=N md=1 dev.= ab.=/	. of responses fean Aedian Std. Dev. \bstention
						Quali	ty index
De	scription of quality symbol	Hean value is l quality guidelin	pelow the e.	Mean is within the range tolerance for the quality guideline.	of 🚺 Me	an value is within ality guideline.	n the
1.	Rate this module						
1.1)	The module is well taught		Definitely agree	23.1% 23.1% 30.8% 15 5 4 3	2 1	Definitely disagree	n=13 av.=3.38 md=3 dev.=1.26
— — 1.2)	The module is intellectually stim	nulating	Definitely agree		2 1 (4% 7.7%) 2 1		n=13 av.=3.54 md=4 dev.=1.27
— — 1.3)	The module is well organised a	nd runs smoothly	Definitely agree		2 1	Definitely disagree	n=13 av.=3.46 md=4 dev.=1.33
1.4)	The criteria used in marking har advance	ve been clear in	Definitely agree		2 - 1 - 5 - 5 - 5 - 5 - 5 - 5 - 5 - 5 - 5	Definitely disagree	n=12 av.=3.42 md=3.5 dev.=1.08
1.5)	Feedback on my work has beer accordance with the stated dea	n returned in dlines	Definitely agree	$\frac{1}{2}$ $\frac{1}{5}$ $\frac{1}{5}$ $$	2 1	Definitely disagree	n=13 av.=3.62 md=4 dev.=0.87
1.6)	I have received helpful commer	nts on my work	Definitely agree	5 3 4 38.5% 23.1% 30.8% 7	2 1	Definitely disagree	n=13 av.=3.92 md=4 dev.=1.04
1.7)	The library resources (e.g. book have supported my learning we	<pre><s, ii<="" online="" pre="" services)=""></s,></pre>	Definitely agree	$\frac{1}{6}$ $\frac{1}{2}$ $\frac{1}{2}$ $$	$\frac{2}{2} - \frac{1}{0}$	Definitely disagree	n=12 av.=4 md=4.5 dev.=1.21
— — 1.8)	The use of QMplus has made a contribution to this module	in appropriate	Definitely agree	3 4 4 23.1% 30.8% 30.8% 15	2 1	Definitely disagree	n=13 av.=3.62 md=4 dev.=1.04
— — 1.9)	Module-specific resources (e.g. facilities, software, collections) learning well	equipment, have supported my	Definitely agree		$\frac{1}{2} \frac{1}{0}$	Definitely disagree	n=13 av.=3.69 md=4 dev.=1.11



School of Business and Management


Financial Analysis and Management Accounting (BUSM107) No. of responses = 26 (23.85%)

Legend Question text		swers 25 25% pole	Mean Media 0 50 0 0% 50% 0% 4 3 2	25 25%	Right pole	av.= md= dev.=	o. of responses Mean Median -Std. Dev. Abstention
		Scale	Histogr	ram		Qual	ity index
Description of quality symbol	Mean value is b quality guideline	elow the e.	 Mean is within t tolerance for the guideline. 	the range of e quality	P Me	ean value is withi ality guideline.	n the
1. Rate this module							
^{1.1)} The module is well taught		Definitely agree	14 10 53.8% 38.5%	1 0 3.8% 0% 3.8% 2	1 3.8% 	Definitely disagree	n=26 av.=4.38 md=5 dev.=0.9
^{1.2)} The module is intellectually st	imulating	Definitely agree	12 9 46.2% 34.6%	- 4 - 0 15.4% 0% 	1 3.8% 1	Definitely disagree	n=26 av.=4.19 md=4 dev.=0.98
^{1.3)} The module is well organised	and runs smoothly	Definitely agree		$\begin{array}{c} - & - & - \\ \hline 3 & 0 \\ 12\% & 0\% \\ \hline 3 & 2 \end{array}$	 	Definitely disagree	n=25 av.=4.36 md=4 dev.=0.7
 ^{1.4)} The criteria used in marking h advance 	ave been clear in	Definitely agree		$\begin{array}{c} 3 \\ -3 \\ 11.5\% \\ 3.8\% \\ -3 \\ -3 \\ -3 \\ -2 \\ -1 \\ -3 \\ -2 \\ -1 \\ -1 \\ -1 \\ -1 \\ -1 \\ -1 \\ -1$	 	Definitely disagree	n=26 av.=4.23 md=4 dev.=0.82
^{1.5)} Feedback on my work has be accordance with the stated de	en returned in eadlines	Definitely agree		$-\frac{1}{9} - \frac{1}{0} - \frac{1}{0}$	 	Definitely disagree	n=25 av.=4.04 md=4 dev.=0.89
^{1.6)} I have received helpful comm	ents on my work	Definitely agree		3 - 2 - 1 30.8% 3.8% 3.8% 3.8%	1 3.8%	Definitely disagree	n=26 av.=3.92 md=4 dev.=1.13
 ^{1.7)} The library resources (e.g. bo have supported my learning v 	oks, online services) vell	Definitely agree	$\frac{1}{12}$ $\frac{1}{6}$ $-$	$ \begin{array}{c} 7 \\ 26.9\% \\ 3.8\% \\ 3 \\ 2 3 \\ 2 3 2 $	 	Definitely disagree	n=26 av.=4.12 md=4 dev.=0.95
^{1.8)} The use of QMplus has made contribution to this module	an appropriate	Definitely agree	<u>14</u> <u>9</u>	3 - 2 - 3 - 0 - 11.5% - 0%		Definitely disagree	n=26 av.=4.42 md=5 dev.=0.7
^{1.9)} Module-specific resources (e. facilities, software, collections learning well	g. equipment,) have supported my	Definitely agree	<u>13</u> <u>10</u>	3 2 3 0 11.5% 0% 3 2	1 0% 1	Definitely disagree	n=26 av.=4.38 md=4.5 dev.=0.7



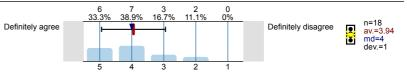
School of Business and Management Financial Markets and Institutions (BUSM072) No. of responses = 10 (19.61%)

	e Frequencies of answers Std. Dev. 5 Frequencies of answers 25 25% Left pole 5 Scale	Mean Median 0 50 0 25 25% 4 3 2 1 Histogram	Right pole	n=No. of responses av.=Mean md=Median dev.=Std. Dev. ab.=Abstention
				Quality index
Description of quality symbol	Aean value is below the uality guideline.	 Mean is within the range of tolerance for the quality guideline. 	of 💽 M	ean value is within the Jality guideline.
1. Rate this module				
^{1.1)} The module is well taught	Definitely agree	70% $20%$ $10%$ $0%70%$ $20%$ $10%$ $0%5$ 4 3 2	0 0% 1	Definitely disagree n=10 av.=4.6 md=5 dev.=0.7
^{1.2)} The module is intellectually stimulating	Definitely agree			Definitely disagree av.=4.8 md=5 dev.=0.42
^{1.3)} The module is well organised and runs	smoothly Definitely agree	5550000 50%50%0%0%		Definitely disagree md=10 av.=4.5 md=4.5 dev.=0.53
 ^{1.4)} The criteria used in marking have been advance 	clear in Definitely agree	5 4 1 0 50% 40% 10% 0%		Definitely disagree md=10 av.=4.4 md=4.5 dev.=0.7
 ^{1.5)} Feedback on my work has been returne accordance with the stated deadlines 	d in Definitely agree	$\begin{array}{c}7 \\7 \\70\% \\ 30\% \\ 0\% \\ 0\% \\ 0\% \\ 0\% \\ 0\% \\ 0\% \\$	<u> </u>	Definitely disagree av.=4.7 md=5 dev.=0.48
^{1.6)} I have received helpful comments on m	y work Definitely agree	$\begin{array}{cccccccccccccccccccccccccccccccccccc$		Definitely disagree av.=4.4 md=4 dev.=0.52
 ^{1.7)} The library resources (e.g. books, online have supported my learning well 	e services) Definitely agree	$\begin{array}{c}$	<u> </u>	Definitely disagree metal av.=4.1 md=4 dev.=0.99
 ^{1.8)} The use of QMplus has made an appropropropropropropropropropropropropro	Driate Definitely agree	$ \begin{array}{cccccccccccccccccccccccccccccccccccc$		Definitely disagree av.=4.5 md=4.5 dev.=0.53
^{1.9)} Module-specific resources (e.g. equipm facilities, software, collections) have sup learning well	ent, Definitely agree	$ \begin{array}{cccccccccccccccccccccccccccccccccccc$		Definitely disagree av.=4.4 md=4.5 dev.=0.7




School of Business and Management Financial Reporting (BUSM054) No. of responses = 18 (25.35%)

Legend Absolute Frequer Relative Frequer Question text	cies of answers Std. Dev. 25 25 26% Left pole	Mean Median 0 50 0 25 0% 25% 4 3 2 1	Right pole	av.= md= dev.=	o. of responses Vean Median =Std. Dev. Abstention
	Scale	Histogram		Qual	ity index
	alue is below the guideline.	Mean is within the range of tolerance for the quality guideline.	💽 Ma	ean value is withi ıality guideline.	n the
1. Rate this module					
^{1.1)} The module is well taught	Definitely agree	$\begin{array}{cccccccccccccccccccccccccccccccccccc$	0 0%	Definitely disagree	n=17 av.=3.94 md=4 dev.=0.97
^{1.2)} The module is intellectually stimulating	Definitely agree	5 5 4 3 2	0%	Definitely disagree	n=18 av.=3.83 md=4 dev.=0.86
^{1.3)} The module is well organised and runs smooth	hly Definitely agree		0%	Definitely disagree	n=18 av.=4 md=4 dev.=1.08
 ^{1.4)} The criteria used in marking have been clear i advance 	n Definitely agree	33.3% 50% 16.7% 0% 5 4 3 2	0%	Definitely disagree	n=18 av.=4.17 md=4 dev.=0.71
^{1.5)} Feedback on my work has been returned in accordance with the stated deadlines	Definitely agree	5 4 3 2	1 5.6%	Definitely disagree	n=18 av.=3.89 md=4 dev.=1.08
^{1.6)} I have received helpful comments on my work	Definitely agree	$\begin{array}{c} 7 \\ 7 \\ 38.9\% \\ 16.7\% \\ 38.9\% \\ 0\% \\ 5 \\ 4 \\ 3 \\ 2 \\ 38.9\% \\ 0\% \\ 0\% \\ 0\% \\ 0\% \\ 0\% \\ 0\% \\ 0\% \\ $	1 5.6%	Definitely disagree	n=18 av.=3.83 md=4 dev.=1.15
 ^{1.7)} The library resources (e.g. books, online servi have supported my learning well 	CES) Definitely agree	5 4 3 2	1 5.6%	Definitely disagree	■ n=18 av.=3.78 md=4 dev.=1.17
 ^{1.8)} The use of QMplus has made an appropriate contribution to this module 	Definitely agree	5 4 3 2 $9 7 7 2 0$ $50% 38.9% 11.1% 0%$ $5 4 3 2$		Definitely disagree	n=18 av.=4.39 md=4.5 dev.=0.7
 ^{1.9)} Module-specific resources (e.g. equipment, facilities, software, collections) have supported learning well 	Definitely agree	8 4 6 0 44.4% 22.2% 33.3% 0% 5 4 3 2	0 0% 1	Definitely disagree	n=18 av.=4.11 md=4 dev.=0.9



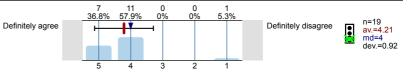
School of Business and Management Human Resource Management (BUSM110) No. of responses = 15 (30%)

Legend Absolute Frequencies of ar Relative Frequencies of ar Question text Lef		Mean Median 0% 50% 0% 25% 4 3 2 1 Histogram	Right pole	n=No. of responses av.=Mean md=Median dev.=Std. Dev. ab.=Abstention
				Quality index
Description of quality symbol	e.	Mean is within the range of tolerance for the quality guideline.	💽 Me	ean value is within the ality guideline.
1. Rate this module				
^{1.1)} The module is well taught	Definitely agree	$\begin{array}{cccccccccccccccccccccccccccccccccccc$	0 0%	Definitely disagree n=15 av.=4.4 md=4 dev.=0.63
^{1.2)} The module is intellectually stimulating	Definitely agree	$ \begin{array}{cccccccccccccccccccccccccccccccccccc$	0 0% 1	Definitely disagree av.=4.47 md=5 dev.=0.64
^{1.3)} The module is well organised and runs smoothly	Definitely agree	7 7 1 0 46.7% 46.7% 6.7% 0% 5 4 3 2		Definitely disagree av.=4.4 md=4 dev.=0.63
 ^{1.4)} The criteria used in marking have been clear in advance 	Definitely agree		0 0% 1	Definitely disagree av.=4.53 md=5 dev.=0.52
 ^{1.5)} Feedback on my work has been returned in accordance with the stated deadlines 	Definitely agree	2 6 6 1 13.3% 40% 40% 6.7% 5 4 3 2		Definitely disagree av.=3.6 md=4 dev.=0.83
^{1.6)} I have received helpful comments on my work	Definitely agree	2 7 6 0 13.3% 46.7% 40% 0% 5 4 3 2		Definitely disagree av=3.73 md=4 dev.=0.7
 ^{1.7)} The library resources (e.g. books, online services) have supported my learning well 	Definitely agree	4 9 2 0 26.7% 60% 13.3% 0%		Definitely disagree av.=4.13 md=4 dev.=0.64
 ^{1.8)} The use of QMplus has made an appropriate contribution to this module 	Definitely agree	4 10 1 0 26.7% 66.7% 0% 5 4 3 2		Definitely disagree av.=4.2 md=4 dev.=0.56
^{1.9)} Module-specific resources (e.g. equipment, facilities, software, collections) have supported my learning well	Definitely agree	$\begin{array}{c} 3 & 9 & 3 & 0 \\ 20\% & 60\% & 20\% & 0\% \\ \hline 5 & 4 & 3 & 2 \end{array}$		Definitely disagree av.=4 md=4 dev.=0.65



School of Business and Management International Business Analysis (BUSM114) No. of responses = 19 (37.25%)

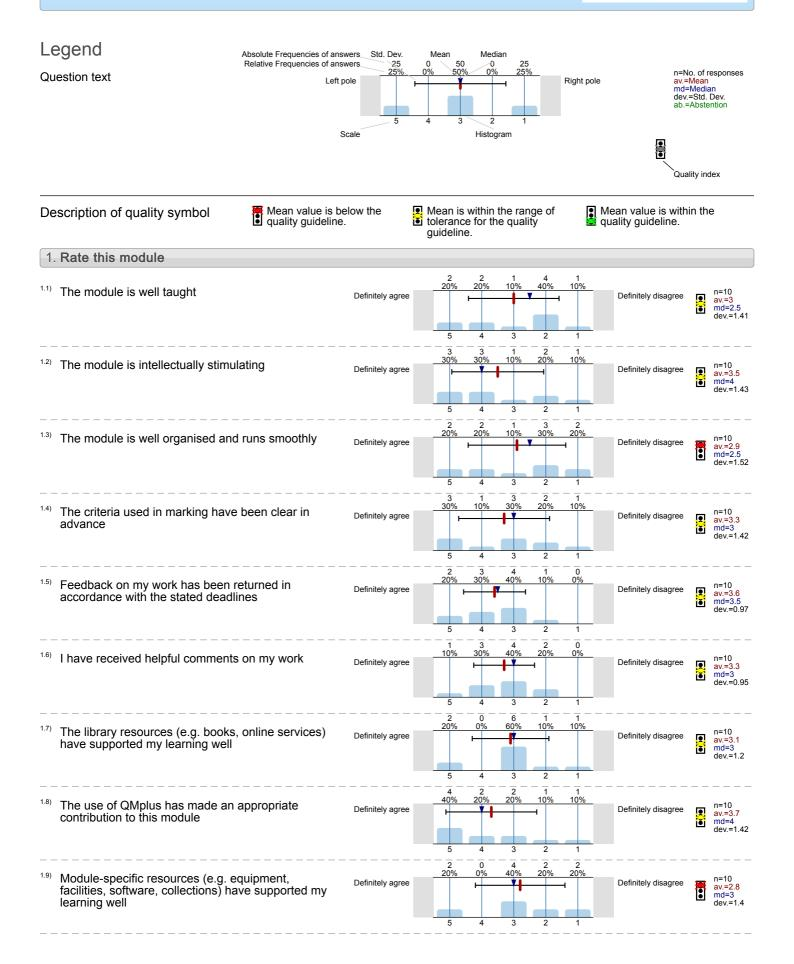
nswers 25 25%	Mean Median 0 50 0 25 0% 0% 25% 4 3 2 1 Histogram	Right pole	n=No. of responses av.=Mean md=Median dev.=Std. Dev. ab.=Abstention
			Quality index
below the ne.	Mean is within the range of tolerance for the quality guideline.	🊺 Mea 💆 qua	an value is within the lity guideline.
Definitely agree	9 47.4% 42.1% 10.5% 0% 5 4 3 2 4 3 2	0 0%	Definitely disagree n=19 av.=4.37 md=4 dev.=0.68
Definitely agree	9 8 2 0 47.4% 42.1% 10.5% 0% 5 4 3 2	0%	Definitely disagree av.=4.37 md=4 dev.=0.68
Definitely agree	$ \begin{array}{cccccccccccccccccccccccccccccccccccc$	0%	Definitely disagree av.=4.37 md=5 dev.=0.83
Definitely agree	$\begin{array}{c ccccccccccccccccccccccccccccccccccc$		Definitely disagree av.=4.26 md=4 dev.=0.87
Definitely agree	$\begin{array}{cccccccccccccccccccccccccccccccccccc$	1 5.3%	Definitely disagree av.=3.74 md=4 dev.=1.05
Definitely agree	5 6 7 0 $26.3% 31.6% 36.8% 0%$ $5 4 3 2$	1 5.3%	Definitely disagree av.=3.74 md=4 dev.=1.05
Definitely agree	$ \begin{array}{cccccccccccccccccccccccccccccccccccc$		Definitely disagree n=19 av.=4.05 md=4 dev.=1.13
Definitely agree	9 8 0 1 47.4% 42.1% 0% 5.3%		Definitely disagree av.=4.21 md=4 dev.=1.08
Definitely agree	6 10 2 0 31.6% 52.6% 10.5% 0% 5 4 3 2	1 5.3%	Definitely disagree n=19 av.=4.05 md=4 dev.=0.97
	ft pole Scale 5 Scale 5 Scale 5 5 5 5 5 5 5 5 5 5 5 5 5	Inswers 25% 0% 50 0% 25% It pole 25% 0% 50% 0% 25% the pole 25% 0% 50% 0% 50% the pole 25% 0% 10.5% 5.3% the pole 25% 0% 10.5% 5.3% the pole 25% 0% 50% 0% 5.3% the pole 25% 0% 50% 0% 50% the pole 25% 0% 0% 0% 50% the pole 25% 0% 0% 0% 50% the pole	Inswers $25, 0, 50, -0, 25, 25, 25, 25, 0, 0, 50, 0, 0, 25, 25, 25, 0, 0, 50, 0, 0, 25, 25, 25, 25, 0, 0, 0, 0, 25, 25, 25, 25, 25, 25, 25, 25, 25, 25$




School of Business and Management

International Macroeconomics and Finance (BUSM041) No. of responses = 10 (18.18%)

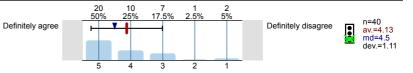






School of Business and Management Introduction to Marketing Management (BUSM137) No. of responses = 40 (24.69%)

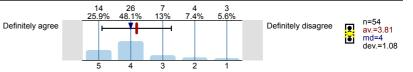
Legend Question text			Mean 0 50 50% 4 3	Median 0 25 0% 25% 25% 2 1 Histogram	Right pole	av.=1 md=1 dev.=	o, of responses I/ean Vedian Std. Dev. Abstention
						_	ty index
Description of quality symbol	Mean value is to dealer the second se	pelow the e.	Mean is w tolerance guideline.	rithin the rang for the quality	e of Ma	ean value is withi lality guideline.	n the
1. Rate this module							
^{1.1)} The module is well taught		Definitely agree	23 57.5%	12 3 30% 7.5%	2.5% 2.5%	Definitely disagree	n=40 av.=4.38 md=5 dev.=0.93
^{1.2)} The module is intellectually stimu	Ilating	Definitely agree	23 57.5%		2 1 5% 2.5%	Definitely disagree	n=40 av=4.3 md=5 dev.=1.02
^{1.3)} The module is well organised and	d runs smoothly	Definitely agree			2 1	Definitely disagree	n=40 av.=4.45 md=5 dev.=0.81
^{1.4)} The criteria used in marking have advance	e been clear in	Definitely agree		4 3	2 1 5% 2.5%	Definitely disagree	n=40 av.=4.28 md=4 dev.=0.93
^{1.5)} Feedback on my work has been accordance with the stated dead	returned in lines	Definitely agree	<u></u>	<u></u> <u></u> <u></u>	2 1	Definitely disagree	n=40 av.=4.23 md=4.5 dev.=0.97
^{1.6)} I have received helpful comment	s on my work	Definitely agree	2	8	2 1	Definitely disagree	n=40 av.=4.38 md=5 dev.=0.98
^{1.7)} The library resources (e.g. books have supported my learning well	s, online services)	Definitely agree		15 5 12.5%	2 1 5% 2.5%	Definitely disagree	n=40 av.=4.13 md=4 dev.=0.99
^{1.8)} The use of QMplus has made an contribution to this module	appropriate	Definitely agree	5	$\begin{array}{c ccccccccccccccccccccccccccccccccccc$	2 1 1 1 2.6% 2.6% 2 1	Definitely disagree	n=39 av.=4.36 md=5 dev.=0.93
^{1.9)} Module-specific resources (e.g. e facilities, software, collections) ha learning well	equipment, ave supported my	Definitely agree	<u></u>	4 3 14 5 35% 12.5% 4 3	2 1 <u>2</u> 1 <u>5% 2.5%</u> <u>2</u> 1	Definitely disagree	n=40 av.=4.15 md=4 dev.=1



School of Business and Management

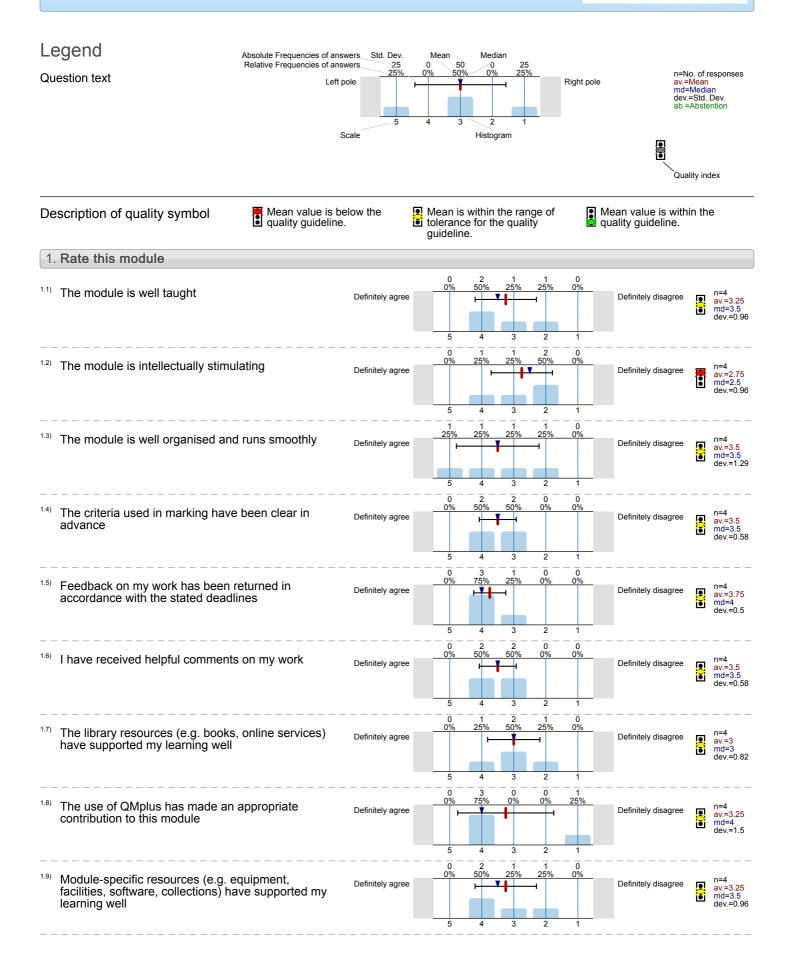
Introduction to Marketing Theory and Concepts (BUSM094) No. of responses = 54 (26.87%)

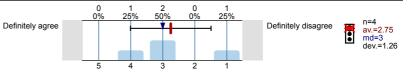
	bsolute Frequencies of ans Relative Frequencies of ans Left		Mean Media 0 50 0 0% 50% 0% 4 3 2	n 25 25% H	Right pole	av.=I md= dev.=	o. of responses Wean Wedian =Std. Dev. Abstention
		Scale	Histogra	am		Qual	ity index
Description of quality symbol	Mean value is b quality guideline	elow the e.	 Mean is within the tolerance for the guideline. 	he range of quality	D Ma	ean value is withi ality guideline.	
1. Rate this module							
^{1.1)} The module is well taught		Definitely agree	19 21 35.2% 38.9%	9 1 16.7% 1.9%	4 7.4%	Definitely disagree	n=54 av.=3.93 md=4 dev.=1.13
^{1.2)} The module is intellectually stimulat	ting	Definitely agree	16 19 29.6% 35.2%	12 5 22.2% 9.3%	2 3.7% 1	Definitely disagree	n=54 av.=3.78 md=4 dev.=1.09
^{1.3)} The module is well organised and n	uns smoothly	Definitely agree	17 26 32.1% 49.1%	4 3 7.5% 5.7% 1 3 2	3 5.7% 1	Definitely disagree	n=53 av.=3.96 md=4 dev.=1.07
^{1.4)} The criteria used in marking have b advance	een clear in	Definitely agree	22 12 41.5% 22.6%	8 - 8 - 15.1% 15.1% 3 2	3 5.7%	Definitely disagree	n=53 av.=3.79 md=4 dev.=1.29
^{1.5)} Feedback on my work has been ret accordance with the stated deadline	turned in es	Definitely agree		26 3 49.1% 5.7%	1 1.9%	Definitely disagree	n=53 av.=3.53 md=3 dev.=0.93
^{1.6)} I have received helpful comments c	on my work	Definitely agree	$\frac{12}{12}$	26 3 49.1% 5.7%	4 7.5%	Definitely disagree	n=53 av.=3.4 md=3 dev.=1.13
^{1.7)} The library resources (e.g. books, c have supported my learning well	online services)	Definitely agree	20 17 37.7% 32.1%	$-\frac{1}{13}$ $-\frac{1}{2}$ $-\frac{1}{2}$	1.9%	Definitely disagree	n=53 av.=4 md=4 dev.=0.98
 ^{1.8)} The use of QMplus has made an ap contribution to this module 	opropriate	Definitely agree	<u>20</u> <u>16</u>	3 2 12 2 22.2% 3.7% 3 2	<u>-</u> <u>4</u> <u>7.4%</u> 1	Definitely disagree	n=54 av.=3.85 md=4 dev.=1.19
^{1.9)} Module-specific resources (e.g. equ facilities, software, collections) have learning well	uipment, e supported my	Definitely agree	<u>14</u> <u>21</u>	14 2 25.9% 3.7% 1 3 2	<u> </u>	Definitely disagree	n=54 av.=3.76 md=4 dev.=1.06



School of Business and Management Leadership Skills for Business Analytics (BUSM139) No. of responses = 4 (14.29%)








School of Business and Management Leading Organisational Change (BUSM108) No. of responses = 31 (29.81%)



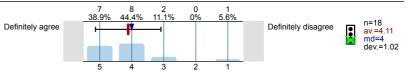
		uencies of answers uencies of answers Left pole Scale	Mean Median 0 50 0 25 0% 0% 25% 4 3 2 1 Histogram	Right pole	n=No. of responses av.=Mean md=Median dev.=Std. Dev. ab.=Abstention
					Quality index
Des	scription of quality symbol	n value is below the ty guideline.	 Mean is within the range of tolerance for the quality guideline. 	f 💽 Me	an value is within the ality guideline.
1.	Rate this module				
1.1)	The module is well taught	Definitely agree	$\begin{array}{c ccccccccccccccccccccccccccccccccccc$	0 0%	Definitely disagree n=31 av.=4.71 md=5 dev.=0.53
— — 1.2)	The module is intellectually stimulating	Definitely agree	19 11 1 0 61.3% 35.5% 3.2% 0% 5 4 3 2	0 	Definitely disagree n=31 av=4.58 md=5 dev.=0.56
— — 1.3)	The module is well organised and runs smo	pothly Definitely agree	$ \begin{array}{cccccccccccccccccccccccccccccccccccc$	0 	Definitely disagree n=31 av.=4.68 md=5 dev.=0.48
	The criteria used in marking have been clea advance	ar in Definitely agree	5 4 3 2		Definitely disagree n=31 av.=4.42 md=5 dev.=0.67
— — 1.5)	Feedback on my work has been returned in accordance with the stated deadlines	Definitely agree	$ \begin{array}{cccccccccccccccccccccccccccccccccccc$	0 	Definitely disagree n=31 av.=4.1 md=4 dev.=0.83
1.6)	I have received helpful comments on my wo	Drk Definitely agree	11140 35.5% 45.2% 19.4% 0%	0 	Definitely disagree n=31 av.=4.16 md=4 dev.=0.73
1.7)	The library resources (e.g. books, online se have supported my learning well	rvices) Definitely agree	1353 41.9% 32.3% 16.1% 9.7%		Definitely disagree n=31 av.=4.06 md=4 dev.=1
— — 1.8)	The use of QMplus has made an appropriation to this module	te Definitely agree	17112 54.8% 35.5% 3.2% 6.5%	<u>_</u>	Definitely disagree n=31 av.=4.39 md=5 dev.=0.84
	Module-specific resources (e.g. equipment, facilities, software, collections) have suppor learning well	Definitely agree	16 10 3 2 51.6% 32.3% 9.7% 6.5%	<u>0</u>	Definitely disagree n=31 av.=4.29 md=5 dev.=0.9

School of Business and Management, Leading Organisational Change, BUSM108



School of Business and Management Management Control (BUSM116) No. of responses = 18 (35.29%)


Legend Absolute Frequencies o Relative Frequencies o Question text		Mean Median 0 50 0 25 0% 0% 25% 4 3 2 1 Histogram	Right pole	n=No. of responses av.=Mean md=Median dev.=Std. Dev. ab.=Abstention
				Quality index
Description of quality symbol quality guide	s below the line.	 Mean is within the range of tolerance for the quality guideline. 	🌒 M 💆 qı	lean value is within the uality guideline.
1. Rate this module				
^{1.1)} The module is well taught	Definitely agree	$ \begin{array}{cccccccccccccccccccccccccccccccccccc$	1 5.6% 1	Definitely disagree av.=4.33 md=5 dev.=1.03
^{1.2)} The module is intellectually stimulating	Definitely agree	$ \begin{array}{cccccccccccccccccccccccccccccccccccc$	1 5.6% 1	Definitely disagree av.=4.33 md=4.5 dev.=0.97
^{1.3)} The module is well organised and runs smoothly	Definitely agree	$ \begin{array}{cccccccccccccccccccccccccccccccccccc$	1 5.6%	Definitely disagree n=18 av.=4.33 md=5 dev.=1.08
 ^{1.4)} The criteria used in marking have been clear in advance 	Definitely agree	$\begin{array}{c ccccccccccccccccccccccccccccccccccc$	1 1	Definitely disagree n=18 av.=4.28 md=4.5 dev.=1.02
 ^{1.5)} Feedback on my work has been returned in accordance with the stated deadlines 	Definitely agree	$ \begin{array}{cccccccccccccccccccccccccccccccccccc$	1 5.6%	Definitely disagree av.=4.06 md=4 dev.=1
^{1.6)} I have received helpful comments on my work	Definitely agree	5 6 6 0 27.8% 33.3% 33.3% 0% 5 4 3 2	1 5.6%	Definitely disagree md=18 av.=3.78 md=4 dev.=1.06
 ^{1.7)} The library resources (e.g. books, online services) have supported my learning well 	Definitely agree	7 6 3 0 38.9% 33.3% 16.7% 0% 5 4 3 2	2 11.1%	Definitely disagree n=18 av.=3.89 md=4 dev.=1.28
 ^{1.8)} The use of QMplus has made an appropriate contribution to this module 	Definitely agree	$ \begin{array}{c ccccccccccccccccccccccccccccccccccc$		Definitely disagree n=18 av.=4.17 md=4 dev.=1.1
 ^{1.9)} Module-specific resources (e.g. equipment, facilities, software, collections) have supported my learning well 	Definitely agree	8 5 4 0 44.4% 27.8% 22.2% 0% 5 4 3 2	1 5.6%	Definitely disagree av.=4.06 md=4 dev.=1.11



School of Business and Management Managerial Economics (BUSM051) No. of responses = 11 (19.64%)

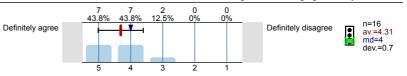


Legend Question text	Absolute Frequencies of ar Relative Frequencies of ar Lef		Mean Media 0 50 0 0% 50% 0% 4 3 2 Histog	25 25%	Right pole	av.=N md=N dev.=	o, of responses Mean Vledian Std. Dev. Abstention
						_	ty index
Description of quality symbol	Mean value is l quality guidelin	e.	Mean is within to tolerance for the guideline.	the range of e quality	I Ma	ean value is within ality guideline.	n the
1. Rate this module							
^{1.1)} The module is well taught		Definitely agree	4 4 36.4% 36.4%	3 0 27.3% 0% 	0 0% 1	Definitely disagree	n=11 av.=4.09 md=4 dev.=0.83
^{1.2)} The module is intellectually st	imulating	Definitely agree	30% 40%	$-\frac{3}{30\%}$ $-\frac{1}{0\%}$ $-\frac{1}{30\%}$ $-\frac{1}{3}$ -1		Definitely disagree	n=10 av.=4 md=4 dev.=0.82
^{1.3)} The module is well organised	and runs smoothly	Definitely agree	5 1 45.5% 9.1%	27.3% 18.2%		Definitely disagree	n=11 av.=3.82 md=4 dev.=1.25
 ^{1.4)} The criteria used in marking h advance 	ave been clear in	Definitely agree	<u>9</u> - <u>2</u> - 81.8% 18.2%		0%	Definitely disagree	n=11 av.=4.82 md=5 dev.=0.4
^{1.5)} Feedback on my work has be accordance with the stated de	en returned in eadlines	Definitely agree	7 4 63.6% 36.4%		 	Definitely disagree	n=11 av.=4.64 md=5 dev.=0.5
^{1.6)} I have received helpful comm	ents on my work	Definitely agree	5 4	- 3 0 27.3% 0% 	0%	Definitely disagree	n=11 av.=4.27 md=5 dev.=0.9
^{1.7)} The library resources (e.g. bo have supported my learning v	oks, online services) vell	Definitely agree	5 4	<u>1</u> 0 9.1% 0%	0%	Definitely disagree	n=11 av.=4.45 md=5 dev.=0.69
^{1.8)} The use of QMplus has made contribution to this module	an appropriate	Definitely agree	$-\frac{7}{63.6\%}$ $\frac{4}{36.4\%}$	$-\frac{3}{0}\frac{2}{0} - \frac{3}{0} - $		Definitely disagree	n=11 av.=4.64 md=5 dev.=0.5
^{1.9)} Module-specific resources (e. facilities, software, collections learning well	g. equipment,) have supported my	Definitely agree		$ \begin{array}{c} -\frac{1}{2} & -\frac{1}{0} \\ -\frac{1}{20\%} & 0\% \\ -\frac{1}{3} & 2 \end{array} $		Definitely disagree	n=10 av.=4.3 md=4.5 dev.=0.82



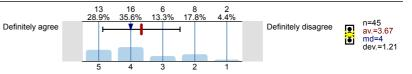
School of Business and Management Managing Diversity (BUSM017) No. of responses = 16 (32%)

Legend Absolute Frequencie Relative Frequencie	Left pole	Mean Median 0 50 0 25 0% 0% 25% 4 3 2 1	Right pole	n=No. of responses av.=Mean md=Median dev.=Std. Dev. ab.=Abstention
	Scale	Histogram		Quality index
Description of quality symbol Rean value quality gui	ie is below the deline.	Mean is within the range of tolerance for the quality guideline.	💽 Me	an value is within the ality guideline.
1. Rate this module				
^{1.1)} The module is well taught	Definitely agree	$ \begin{array}{cccccccccccccccccccccccccccccccccccc$	0	Definitely disagree av.=4.44 md=4.5 dev.=0.63
^{1.2)} The module is intellectually stimulating	Definitely agree	6 8 2 0 37.5% 50% 12.5% 0% 5 4 3 2		Definitely disagree mt=16 av.=4.25 mt=4 dev.=0.68
^{1.3)} The module is well organised and runs smoothly	Definitely agree	$ \begin{array}{cccccccccccccccccccccccccccccccccccc$		Definitely disagree m=16 av.=4.44 md=4.5 dev.=0.63
 ^{1.4)} The criteria used in marking have been clear in advance 	Definitely agree	$ \begin{array}{cccccccccccccccccccccccccccccccccccc$	0%	Definitely disagree n=16 av.=4.44 md=5 dev.=0.73
 ^{1.5)} Feedback on my work has been returned in accordance with the stated deadlines 	Definitely agree	$ \begin{array}{cccccccccccccccccccccccccccccccccccc$	0%	Definitely disagree mean of the second sec
^{1.6)} I have received helpful comments on my work	Definitely agree	$\begin{array}{c} -5 & -5 & -5 & -0 \\ 33.3\% & 33.3\% & 33.3\% & 0\% \\ \hline 5 & 4 & 3 & 2 \end{array}$		Definitely disagree n=15 av.=4 md=4 dev.=0.85
^{1.7)} The library resources (e.g. books, online service have supported my learning well	PS) Definitely agree	5 4 3 2		Definitely disagree md=16 av.=4.13 md=4 dev.=0.72
^{1.8)} The use of QMplus has made an appropriate contribution to this module	Definitely agree	$\begin{array}{c} -5 \\ -11 \\ 31.3\% \\ 68.8\% \\ 0\% \\ 0\% \\ 0\% \\ 0\% \\ 0\% \\ 0\% \\ 0\% \\ $	0 0%	Definitely disagree mtable av=4.31 mtable av=4.31 mtable av=4.31 mtable av=4.31 mtable av=4.31
^{1.9)} Module-specific resources (e.g. equipment, facilities, software, collections) have supported r learning well	Definitely agree	37.5% 56.3% 6.3% 0% 5 4 3 2		Definitely disagree av.=4.31 md=4 dev.=0.6



School of Business and Management Organisational Behaviour (BUSM069) No. of responses = 45 (36.89%)


Legend Question text	Absolute Frequencies of ans Relative Frequencies of ans Left p	wers 25 25%		dian 25 <u>% 25%</u> 	Right pole	av.=I md= dev.=	o. of responses Vean Median =Std. Dev. Abstention
	S	Scale	Histo	ogram		Qual	ity index
Description of quality symbol	Mean value is be quality guideline	elow the	 Mean is withir tolerance for t guideline. 	the range of he quality	💽 Mi	ean value is withi uality guideline.	n the
1. Rate this module							
^{1.1)} The module is well taught		Definitely agree	11 17 24.4% 37.8% 5 4	7 6 15.6% 13.3%	4 8.9% 1	Definitely disagree	n=45 av.=3.56 md=4 dev.=1.25
^{1.2)} The module is intellectually stimu	ulating	Definitely agree		11 5 24.4% 11.1%	2 4.4%	Definitely disagree	n=45 av.=3.67 md=4 dev.=1.13
^{1.3)} The module is well organised and	d runs smoothly	Definitely agree			2 4.5% 1	Definitely disagree	n=44 av.=3.93 md=4 dev.=1.15
^{1.4)} The criteria used in marking have advance	e been clear in	Definitely agree		5 0 0 11.4% 0% 	2 4.5%	Definitely disagree	n=44 av.=4.23 md=4 dev.=0.99
^{1.5)} Feedback on my work has been accordance with the stated dead	returned in lines	Definitely agree		12 1 27.3% 2.3%	0 0% 1	Definitely disagree	n=44 av.=4 md=4 dev.=0.84
^{1.6)} I have received helpful comment	s on my work	Definitely agree		3 2	1 2.2%	Definitely disagree	n=45 av.=3.82 md=4 dev.=1.03
 ^{1.7)} The library resources (e.g. books have supported my learning well 	s, online services)	Definitely agree		7 3 15.6% 6.7%	0%	Definitely disagree	n=45 av.=4.18 md=4 dev.=0.94
^{1.8)} The use of QMplus has made an contribution to this module	appropriate	Definitely agree	25 16 55.6% 35.6%	$\frac{1}{2}$ $\frac{1}{2}$ $-$	0% 0%	Definitely disagree	n=45 av.=4.42 md=5 dev.=0.78
^{1.9)} Module-specific resources (e.g. e facilities, software, collections) ha learning well	equipment, ave supported my	Definitely agree	20 17 44.4% 37.8% 5 4	$\frac{1}{7}\frac{1}{1}$		Definitely disagree	n=45 av.=4.24 md=4 dev.=0.8



School of Business and Management Public Management and Governance (BUSM142) No. of responses = 6 (40%)



		blute Frequencies of ans ative Frequencies of ans Left	swers 25 25%	Mean 0 50 0% 50% 4 3	Media 0 0%	an 25 25% ⊣ 1	Right pole	av.= md= dev.	lo. of r =Mean =Media :=Std. =Abste	Dev.
		\$	Scale		Histogr	am		Qua	ality inc	lex
De	scription of quality symbol	Mean value is b quality guideline	elow the	Mean is tolerance guideline	e for the	he range e quality	e of 🚺 🕻	Mean value is with quality guideline.	iin th	e
1.	Rate this module									
1.1)	The module is well taught		Definitely agree	3 50%	3 50%	0% (0 0 0% 0% 2 1	Definitely disagree		n=6 av.=4.5 md=4.5 dev.=0.55
— — 1.2)	The module is intellectually stimulatin	g	Definitely agree	4 66.7%	2 33.3%		0 0 0 0 0 0 0 0 0 0 0 0 0 0 0 0 0 0 0	Definitely disagree		n=6 av.=4.67 md=5 dev.=0.52
— — 1.3)	The module is well organised and rur	is smoothly	Definitely agree	2 33.3%	4 66.7%	0% (0 0 0% 0% 2 1	Definitely disagree		n=6 av.=4.33 md=4 dev.=0.52
	The criteria used in marking have bee advance	en clear in	Definitely agree			1 16.7% ($ \begin{array}{c} 2 \\ 0 \\ 0 \\ 0 \\ 0 \\ 0 \\ 0 \\ 0 \\ 0 \\ 0 \\ 0$	Definitely disagree		n=6 av.=4.17 md=4 dev.=0.75
— — 1.5)	Feedback on my work has been retur accordance with the stated deadlines	ned in	Definitely agree				2 1	Definitely disagree	•	n=6 av.=3.5 md=3.5 dev.=0.55
— — 1.6)	I have received helpful comments on	my work	Definitely agree			50% (2 1	Definitely disagree	e ē	n=6 av.=3.5 md=3.5 dev.=0.55
1.7)	The library resources (e.g. books, onl have supported my learning well	ine services)	Definitely agree	<u>2</u> - 33.3%	4 3 50% 4		2 1 2	Definitely disagree		n=6 av.=4 md=4 dev.=1.1
— — 1.8)	The use of QMplus has made an app contribution to this module	ropriate	Definitely agree	<u>5</u> 83.3%			$ \begin{array}{c} 2 \\ 0 \\ 0 \\ 0 \\ 0 \\ 0 \\ 0 \\ 0 \\ 0 \\ 0 \\ 1 \end{array} $	Definitely disagree		n=6 av.=4.67 md=5 dev.=0.82
	Module-specific resources (e.g. equip facilities, software, collections) have s learning well	oment, supported my	Definitely agree					Definitely disagree		n=6 av.=4.17 md=4 dev.=0.41



School of Business and Management Quantitative Research Methods (BUSM014) No. of responses = 22 (20.75%)

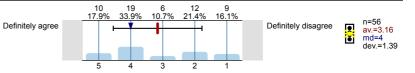
Legend Absolute Frequence Relative Frequence	ies of answers Std. Dev. ies of answers 25 Left pole 5 Scale	Mean Median 0% 50% 0% 25% 4 3 2 1 Histogram	Right pole	n=No. of responses av.=Mean md=Median dev.=Std. Dev. ab.=Abstention
		·		Quality index
guality gu	ue is below the judeline.	Mean is within the range of tolerance for the quality guideline.	🚺 Me	an value is within the ality guideline.
1. Rate this module				
^{1.1)} The module is well taught	Definitely agree	$\begin{array}{cccccccccccccccccccccccccccccccccccc$	1 4.5%	Definitely disagree av.=3.86 md=4 dev.=0.99
^{1.2)} The module is intellectually stimulating	Definitely agree	$ \begin{array}{cccccccccccccccccccccccccccccccccccc$	1 4.5% 1	Definitely disagree md=4 dev.=1.05
^{1.3)} The module is well organised and runs smooth	Y Definitely agree		2 9.1%	Definitely disagree md=2 av=3.82 md=4 dev.=1.3
 ^{1.4)} The criteria used in marking have been clear in advance 	Definitely agree	40.9% 40.9% 4.5% 9.1% 5 4 3 2		Definitely disagree av.=4.05 md=4 dev.=1.13
 ^{1.5)} Feedback on my work has been returned in accordance with the stated deadlines 	Definitely agree	7 11 3 0 31.8% 50% 13.6% 0% 5 4 3 2	1 4.5%	Definitely disagree av.=4.05 md=4 dev.=0.95
^{1.6)} I have received helpful comments on my work	Definitely agree	5 8 7 2 22.7% 36.4% 31.8% 9.1% 5 4 3 2	0	Definitely disagree md=2 av=3.73 md=4 dev.=0.94
 ^{1.7)} The library resources (e.g. books, online servic have supported my learning well 	es) Definitely agree	22.7% 22.7% 36.4% 18.2% 5 4 3 2		Definitely disagree av.=3.5 md=3 dev.=1.06
^{1.8)} The use of QMplus has made an appropriate contribution to this module	Definitely agree	5 4 3 2 5 4 3 2	1 4.5%	Definitely disagree av=4.18 md=4 dev.=1.01
 ^{1.9)} Module-specific resources (e.g. equipment, facilities, software, collections) have supported learning well 	Definitely agree	5 11 3 1 22.7% 50% 13.6% 4.5% 5 4 3 2 2 2 3 1 1 1 1 2 2 2 2 2 3 5 4 5 5 4 5 5 4 5 5 4 5 5 4 5 5 5 5 6 4 5 5 6 4 5 5 6 4 5 5 6 4 5 6 6 4 5 6 6 4 5 6 6 4 5 6 6 5 6 6 6 6 6 6 6 6 6 6 6 6 6	2	Definitely disagree mean of the second sec



School of Business and Management Relationship and Network Marketing (BUSM096) No. of responses = 57 (28.36%)



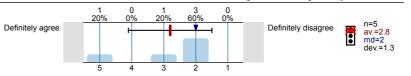
	te Frequencies of answers Std. Dev. 25 25% Left pole	Mean Median 0 50% 0 25 0% 25% 4 3 2 1	Right pole	n=No. of responses av=Mean md=Median dev.=Std. Dev. ab.=Abstention
	Scale	Histogram		Quality index
Description of quality symbol	Mean value is below the quality guideline.	 Mean is within the range of tolerance for the quality guideline. 	Mean y quality	value is within the guideline.
1. Rate this module				
^{1.1)} The module is well taught	Definitely agree	$e \begin{array}{c ccccccccccccccccccccccccccccccccccc$		initely disagree n=57 av.=3.33 md=4 dev.=1.34
^{1.2)} The module is intellectually stimulating	Definitely agree	$e \begin{array}{c ccccccccccccccccccccccccccccccccccc$		initely disagree n=57 av.=3.39 md=4 dev.=1.42
^{1.3)} The module is well organised and runs	smoothly Definitely agree	$e \begin{array}{c ccccccccccccccccccccccccccccccccccc$		initely disagree n=57 av.=3.49 md=4 dev.=1.23
 ^{1.4)} The criteria used in marking have beer advance 	I Clear in Definitely agree	$e \begin{array}{c ccccccccccccccccccccccccccccccccccc$		initely disagree In=57 av.=3.35 md=4 dev.=1.4
 ^{1.5)} Feedback on my work has been return accordance with the stated deadlines 	ed in Definitely agree	$e \begin{bmatrix} 10 & 10 & 30 & 4 \\ 17.9\% & 17.9\% & 53.6\% & 7.1\% \\ 5 & 4 & 3 & 2 \end{bmatrix}$	2 3.6% Defi	initely disagree av.=3.39 md=3 dev.=0.98
^{1.6)} I have received helpful comments on n	ny work Definitely agree		7 12.7% Defi	initely disagree av=3.22 md=3 dev.=1.24
^{1.7)} The library resources (e.g. books, onlir have supported my learning well	IE SERVICES) Definitely agree	1524114 26.8% 42.9% 19.6% 7.1%	2 3.6%	initely disagree av.=3.82 md=4 dev.=1.03
^{1.8)} The use of QMplus has made an appro contribution to this module	opriate Definitely agree	172675 29.8% 45.6% 12.3% 8.8%	2 3.5%	initely disagree n=57 av.=3.89 md=4 dev.=1.05
^{1.9)} Module-specific resources (e.g. equipn facilities, software, collections) have su learning well	nent, Definitely agree pported my	$e \underbrace{\begin{array}{c} 11 & 21 & 17 & 4 \\ 20\% & 38.2\% & 30.9\% & 7.3\% \\ 5 & 4 & 3 & 2 \end{array}}_{5 & 4 & 3 & 2}$	2 3.6% Defi	initely disagree n=55 av.=3.64 md=4 dev.=1.01



School of Business and Management Strategic Analysis (BUSM147) No. of responses = 5 (17.86%)

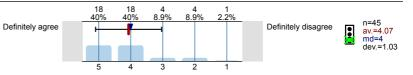
	Frequencies of answers Std. Dev. Frequencies of answers 25 Left pole 5 Scale	Mean Median 0% 50% 0% 25% 4 3 2 1 Histogram	Right pole	n=No. of responses av.=Mean md=Median dev.=Std. Dev. ab.=Abstention
				Quality index
Description of quality symbol	ean value is below the uality guideline.	 Mean is within the range of tolerance for the quality guideline. 	🚺 Mean value 🚔 quality guid	e is within the leline.
1. Rate this module				
^{1.1)} The module is well taught	Definitely agree	$ \begin{array}{cccccccccccccccccccccccccccccccccccc$	0 0% Definitely	disagree I av.=3.6 md=4 dev.=1.14
^{1.2)} The module is intellectually stimulating	Definitely agree		0	disagree av=3 md=2 dev.=1.41
^{1.3)} The module is well organised and runs s	moothly Definitely agree	$ \begin{array}{cccccccccccccccccccccccccccccccccccc$	0 0% Definitely	disagree e av.=3.4 md=3 dev.=1.14
 ^{1.4)} The criteria used in marking have been c advance 	clear in Definitely agree	$ \begin{array}{cccccccccccccccccccccccccccccccccccc$	Definitely	disagree n=5 av.=2.8 md=2 dev.=1.3
^{1.5)} Feedback on my work has been returned accordance with the stated deadlines	i n Definitely agree	$ \begin{array}{c ccccccccccccccccccccccccccccccccccc$	0 0% Definitely	disagree n=5 av.=4.2 md=4 dev.=0.45
^{1.6)} I have received helpful comments on my	WORK Definitely agree	$ \begin{array}{cccccccccccccccccccccccccccccccccccc$	0 0% Definitely	disagree e av.=3.4 md=3 dev.=1.14
 ^{1.7)} The library resources (e.g. books, online have supported my learning well 	Services) Definitely agree	$ \begin{array}{cccccccccccccccccccccccccccccccccccc$	0 0%	disagree av.=3.4 md=3 dev.=1.14
^{1.8)} The use of QMplus has made an approp contribution to this module	riate Definitely agree	$ \begin{array}{cccccccccccccccccccccccccccccccccccc$	0	disagree av.=3.6 md=3 dev.=0.89
^{1.9)} Module-specific resources (e.g. equipme facilities, software, collections) have supplearning well	nt, Definitely agree ported my	$ \begin{array}{cccccccccccccccccccccccccccccccccccc$	0 0% Definitely	disagree av.=3.4 md=3 dev.=1.14

School of Business and Management, Strategic Analysis, BUSM147



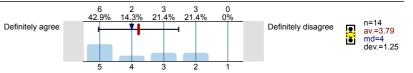
School of Business and Management Strategic Management (BUSM086) No. of responses = 45 (25.42%)

Legend Question text	Absolute Frequencies of ar Relative Frequencies of ar Left		Mean Media 0 50% 0% 4 3 2 Histogra	25 25% H	Right pole	av.=1 md=1 dev.=	o. of responses Vean Median Std. Dev. Abstention
						Qual	ity index
Description of quality symbol	Mean value is l	e.	Mean is within the tolerance for the guideline.	he range of e quality	I Mi	ean value is withi uality guideline.	n the
1. Rate this module							
^{1.1)} The module is well taught		Definitely agree	20 17 44.4% 37.8%	4 3 8.9% 6.7% 	1 2.2% 1	Definitely disagree	n=45 av.=4.16 m=4 dev.=1
^{1.2)} The module is intellectually st	imulating	Definitely agree	20 20 44.4% 44.4%	3 6.7% 2.2% 3 2	1 2.2% 1	Definitely disagree	n=45 av.=4.27 md=4 dev.=0.86
^{1.3)} The module is well organised	and runs smoothly	Definitely agree	23 10 51.1% 22.2%	7 2 15.6% 4.4%	3 6.7%	Definitely disagree	n=45 av.=4.07 md=5 dev.=1.21
^{1.4)} The criteria used in marking h advance	ave been clear in	Definitely agree	<u> </u>	5 3 11.1% 6.7% H		Definitely disagree	n=45 av.=4.18 md=4 dev.=0.89
^{1.5)} Feedback on my work has be accordance with the stated de	en returned in adlines	Definitely agree	$\frac{1}{17}\frac{1}{11}$		 	Definitely disagree	n=44 av.=3.98 md=4 dev.=0.95
^{1.6)} I have received helpful comm	ents on my work	Definitely agree		$\begin{array}{c} 1 \\ 13 \\ 28.9\% \\ 2.2\% \\ \hline \\ 3 \\ 2 \end{array}$	0 	Definitely disagree	n=45 av.=4.09 md=4 dev.=0.9
 ^{1.7)} The library resources (e.g. bo have supported my learning w 	oks, online services) vell	Definitely agree	$\frac{1}{16}$ $\frac{1}{17}$ $$	$3 - \frac{1}{8} = $	1 2.2%	Definitely disagree	n=45 av.=3.87 md=4 dev.=1.16
^{1.8)} The use of QMplus has made contribution to this module	an appropriate	Definitely agree	$\frac{1}{18}$ $\frac{1}{15}$ $\frac{1}{15}$	6 4 13.3% 8.9%	<u>-</u> <u>2</u> <u>4.4%</u> <u>1</u>	Definitely disagree	n=45 av.=3.96 md=4 dev.=1.15
^{1.9)} Module-specific resources (e. facilities, software, collections learning well	g. equipment,) have supported my	Definitely agree		7 4	1 0% 1	Definitely disagree	n=44 av.=4.05 md=4 dev.=0.96



School of Business and Management The Global Economy (BUSM022) No. of responses = 14 (25.45%)


Legend Question text	cies of answers Std. Dev. 25 25% Left pole 5 Scale	Mean Median 0 50 0 25 0% 50% 0% 25% 4 3 2 1 Histogram	Right pole av. md dev ab.	No. of responses =Mean =Median <=Std. Dev. =Abstention
Description of quality symbol	lue is below the uideline.	Mean is within the range of tolerance for the quality guideline.	Mean value is with guideline.	nin the
1. Rate this module				
^{1.1)} The module is well taught	Definitely agree	$\begin{array}{c} 3 & 5 & 1 & 4 \\ 21.4\% & 35.7\% & 7.1\% & 28.6\% \\ \hline \\ 5 & 4 & 3 & 2 \end{array}$	1 7.1% Definitely disagree	n=14 av.=3.36 md=4 dev.=1.34
^{1.2)} The module is intellectually stimulating	Definitely agree	3 21.4% 35.7% 28.6% 7.1% 5 4 3 2	1 7.1% Definitely disagree	n=14 av.=3.57 md=4 dev.=1.16
^{1.3)} The module is well organised and runs smooth	ly Definitely agree	5 4 3 2	1 7.1% Definitely disagree	n=14 av.=3.64 md=4 dev.=1.39
 ^{1.4)} The criteria used in marking have been clear in advance 	Definitely agree	6 4 3 1 42.9% 28.6% 21.4% 7.1%	0% 0% Definitely disagree	n=14 av.=4.07 md=4 dev.=1
^{1.5)} Feedback on my work has been returned in accordance with the stated deadlines	Definitely agree	9 64.3% 21.4% 7.1% 7.1% 5 4 3 2	0 0% Definitely disagree	n=14 av.=4.43 md=5 dev.=0.94
^{1.6)} I have received helpful comments on my work	Definitely agree	9 3 1 1 64.3% 21.4% 7.1% 7.1% 5 4 3 2	0 0% Definitely disagree	n=14 av.=4.43 md=5 dev.=0.94
 ^{1.7)} The library resources (e.g. books, online servic have supported my learning well 	CES) Definitely agree	5 5 4 $035.7% 35.7\% 28.6\% 0\%5$ 4 3 2	0% 0% Definitely disagree	n=14 av.=4.07 md=4 dev.=0.83
^{1.8)} The use of QMplus has made an appropriate contribution to this module	Definitely agree	7 6 1 0 50% 42.9% 7.1% 0% 5 4 3 2	0% 0% Definitely disagree	n=14 av.=4.43 md=4.5 dev.=0.65
^{1.9)} Module-specific resources (e.g. equipment, facilities, software, collections) have supported learning well	Definitely agree My	6 42.9% 21.4% 35.7% 0% 5 4 3 3 5 4 3 2	0 0% Definitely disagree	n=14 av.=4.07 md=4 dev.=0.92



School of Business and Management Understanding Consumer Behaviour (BUSM058) No. of responses = 54 (26.87%)



Legend Question text	Absolute Frequencies of an Relative Frequencies of an Left		Mean Median 0% 50% 0% 25 0% 0% 25 4 3 2 Histogram	5 % Right pole	n=No. o av.=Mee md=Mer dev.=Str ab.=Abs	lian I. Dev.
					Quality	ndex
Description of quality symbol	DI Mean value is t u quality guidelin	pelow the pelow	Mean is within the ra tolerance for the qua guideline.	nge of 🛛 🚺 M lity 🛃 qu	ean value is within t uality guideline.	he
1. Rate this module						
^{1.1)} The module is well taught		Definitely agree	38 13 2 70.4% 24.1% 3.7%	0 1 0% 1.9% 2 1	Definitely disagree	n=54 av.=4.61 md=5 dev.=0.74
^{1.2)} The module is intellectually	/ stimulating	Definitely agree	34 18 1 63% 33.3% 1.9% 1 5 4 3	2 1	Definitely disagree	n=54 av.=4.57 md=5 dev.=0.63
^{1.3)} The module is well organis	ed and runs smoothly	Definitely agree	38 13 1 70.4% 24.1% 1.9%	2 1	Definitely disagree	n=54 av.=4.59 md=5 dev.=0.79
^{1.4)} The criteria used in marking advance	g have been clear in	Definitely agree	40 11 1 74.1% 20.4% 1.9%	1 1 1.9% 1.9% 2 1	Definitely disagree	n=54 av.=4.63 md=5 dev.=0.78
^{1.5)} Feedback on my work has accordance with the stated	been returned in deadlines	Definitely agree	32 19 1 60.4% 35.8% 1.9%	0 1 0% 1.9%	Definitely disagree	n=53 av.=4.53 md=5 dev.=0.72
^{1.6)} I have received helpful con	nments on my work	Definitely agree	5 4 3 35 15 1 67.3% 28.8% 1.9%	2 1 0 1 0% 1.9%	Definitely disagree	n=52 av.=4.6 md=5 dev.=0.72
^{1.7)} The library resources (e.g. have supported my learning	books, online services) g well	Definitely agree	5 4 3 31 - 18 - 4 57.4% 33.3% 7.4%		Definitely disagree	n=54 av.=4.44 md=5 dev.=0.79
^{1.8)} The use of QMplus has ma contribution to this module	ade an appropriate	Definitely agree	5 4 3 32 17 3 60.4% 32.1% 5.7% $5 4 3$	$ \begin{array}{c ccccccccccccccccccccccccccccccccccc$	Definitely disagree	n=53 av.=4.51 md=5 dev.=0.7
^{1.9)} Module-specific resources facilities, software, collectic learning well	(e.g. equipment, ons) have supported my	Definitely agree	31 17 6 57.4% 31.5% 11.1%		Definitely disagree	n=54 av.=4.46 md=5 dev.=0.69



School of Business and Management World Economy and Development (BUSM090) No. of responses = 12 (42.86%)

	egend estion text			0 50 0% 50% 0 4 3	edian 0 25 % 25% 2 1 0gram	Right pole	av.=N md=I dev.=	, of responses lean Aedian Std. Dev. Abstention
							Qual	ty index
De	scription of quality symbol	Mean value is to quality guideline	elow the	 Mean is within tolerance for a guideline. 	n the range the quality	of 🌔 Me	ean value is withi ality guideline.	n the
1.	Rate this module							
1.1)	The module is well taught		Definitely agree	66.7% 33.3% 5 4			Definitely disagree	n=12 av.=4.67 md=5 dev.=0.49
1.2)	The module is intellectually stin	nulating	Definitely agree				Definitely disagree	n=12 av.=4.67 md=5 dev.=0.49
— — 1.3)	The module is well organised a	nd runs smoothly	Definitely agree	7 5 58.3% 41.7%	<u>6 0% 0'</u>	0 0 0 % 0% 2 1	Definitely disagree	n=12 av.=4.58 md=5 dev.=0.51
 1.4)	The criteria used in marking ha advance	ve been clear in	Definitely agree		1 (6 8.3% 0	0	Definitely disagree	n=12 av.=4.5 md=5 dev.=0.67
— — 1.5)	Feedback on my work has been accordance with the stated dea	n returned in dlines	Definitely agree	9 2 75% 16.7% 5 4	1 (6 8.3% 0	<u></u>	Definitely disagree	n=12 av.=4.67 md=5 dev.=0.65
1.6)	I have received helpful commer	nts on my work	Definitely agree		1 (<u>6 8.3% 0</u> 1	0 0 0 0 0 0 0 0 0 0 0 0 0 0 0 0 0 0 0 0	Definitely disagree	n=12 av.=4.42 md=4.5 dev.=0.67
1.7)	The library resources (e.g. bool have supported my learning we	ks, online services)	Definitely agree	5 4 <u>6 4</u> <u>50% 33.3%</u> 1 V	$-\frac{3}{2} - \frac{2}{0}$		Definitely disagree	n=12 av.=4.33 md=4.5 dev.=0.78
— — 1.8)	The use of QMplus has made a contribution to this module	in appropriate	Definitely agree		1(8.3% 0	2 1	Definitely disagree	n=12 av.=4.58 md=5 dev.=0.67
— — 1.9)	Module-specific resources (e.g. facilities, software, collections) learning well	equipment, have supported my	Definitely agree		2 — 0 6 16.7% 0 1	$\frac{1}{0} \frac{1}{0}$	Definitely disagree	n=12 av.=4.25 md=4 dev.=0.75

