Beyond Acting (DRA302) No. of responses = 10 (66.67%)



Legend

Question text




n=No. of responses av.=Mean md=Median dev.=Std. Dev. ab.=Abstention



Description of quality symbol

Mean value is below the quality guideline.

Mean is within the range of tolerance for the quality quideline.

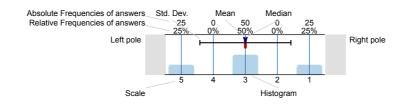


Culture Performance and Globalisation (DRA304) No. of responses = 15 (71.43%)



Legend

Question text



n=No. of responses av.=Mean md=Median dev.=Std. Dev. ab.=Abstention



Description of quality symbol

Mean value is below the quality guideline.

Mean is within the range of tolerance for the quality guideline.



Livelihoods (DRA346) No. of responses = 29 (41.43%)



Legend

Question text



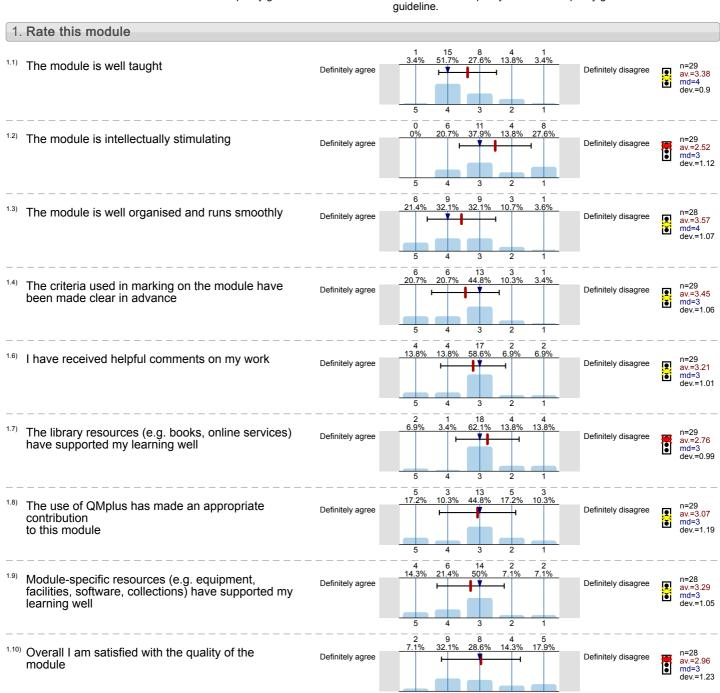
n=No. of responses av.=Mean md=Median dev.=Std. Dev. ab.=Abstention



Description of quality symbol

Mean value is below the quality guideline.

 Mean is within the range of tolerance for the quality guideline.

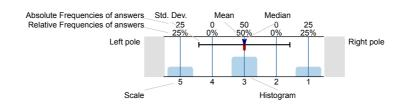


Performance and Community (DRA337) No. of responses = 13 (59.09%)



Legend

Question text



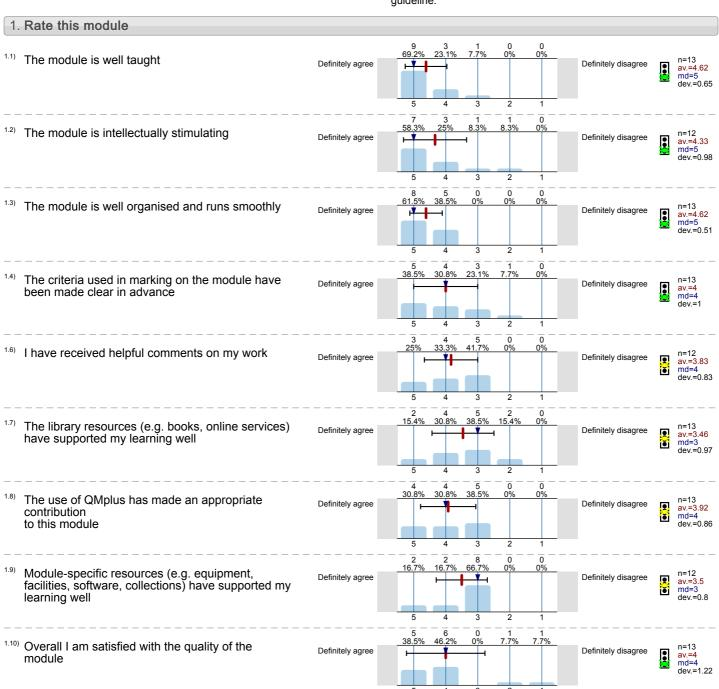
n=No. of responses av.=Mean md=Median dev.=Std. Dev. ab.=Abstention



Description of quality symbol

Mean value is below the quality guideline.

 Mean is within the range of tolerance for the quality guideline.

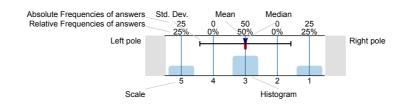


Performance Art from the 1970s to the Present (DRA359) No. of responses = 11 (52.38%)



Legend

Question text



n=No. of responses av.=Mean md=Median dev.=Std. Dev. ab.=Abstention



Description of quality symbol

Mean value is below the quality guideline.

Mean is within the range of tolerance for the quality guideline.

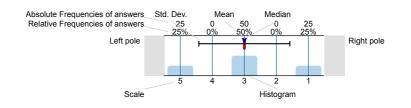


Performance Composition (DRA310) No. of responses = 14 (66.67%)



Legend

Question text



n=No. of responses av.=Mean md=Median dev.=Std. Dev. ab.=Abstention



Description of quality symbol

Mean value is below the quality guideline.

Mean is within the range of tolerance for the quality guideline.

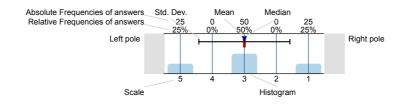


Places of Performance (DRA312) No. of responses = 9 (42.86%)



Legend

Question text



n=No. of responses av.=Mean md=Median dev.=Std. Dev. ab.=Abstention



Description of quality symbol

Mean value is below the quality guideline.

Mean is within the range of tolerance for the quality guideline. Mean value is within the quality guideline.


1. Rate this module 8 88.9% The module is well taught n=9 Definitely agree Definitely disagree av.=4.89 md=5 dev.=0.33 0 0 100% 1.2) The module is intellectually stimulating n=9 av.=5 md=5 dev.=0 Definitely agree Definitely disagree 3 100% The module is well organised and runs smoothly Definitely agree Definitely disagree av.=5 md=5 dev.=0 88.9% The criteria used in marking on the module have Definitely agree Definitely disagree av.=4.89 md=5 been made clear in advance dev.=0.33 77.8% 22.2% ^{1.6)} I have received helpful comments on my work n=9 av.=4.78 md=5 dev.=0.44 Definitely agree Definitely disagree <u>0°</u> 4 44.4% n The library resources (e.g. books, online services) n=9 Definitely agree Definitely disagree av.=4.33 md=4 dev.=0.71 have supported my learning well 0 77.8% 22.2% n=9 av.=4.78 md=5 dev.=0.44 The use of QMplus has made an appropriate Definitely agree Definitely disagree contribution to this module 0 0 66.7% 33.3% Module-specific resources (e.g. equipment, n=9 av.=4.67 md=5 dev.=0.5 Definitely agree Definitely disagree facilities, software, collections) have supported my learning well 0 88.9% 1.10) Overall I am satisfied with the quality of the n=9 av.=4.89 md=5 dev.=0.33 Definitely agree Definitely disagree 4 module

Shakespeare after Shakespeare (DRA316) No. of responses = 14 (66.67%)



Legend

Question text



n=No. of responses av.=Mean md=Median dev.=Std. Dev. ab.=Abstention



Description of quality symbol

Mean value is below the quality guideline.

Mean is within the range of tolerance for the quality guideline.

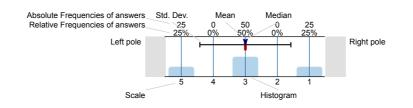


Show Business: Theatre and Capitalism (DRA360) No. of responses = 11 (50%)



Legend

Question text



n=No. of responses av.=Mean md=Median dev.=Std. Dev. ab.=Abstention



Description of quality symbol

Mean value is below the quality guideline.

Mean is within the range of tolerance for the quality guideline.



Cultural Politics and Performance (DRA115)

No. of responses = 42



Legend

Question text



n=No. of responses av.=Mean md=Median dev.=Std. Dev. ab.=Abstention



Description of quality symbol

Mean value is below the quality guideline.

Mean is within the range of tolerance for the quality quideline.

Mean value is within the quality guideline.

1. Rate this module The module is well taught Definitely agree Definitely disagree av.=4.62 md=5 dev.=0.62 57.1% 33.3% 1.2) The module is intellectually stimulating n=42 av.=4.48 md=5 dev.=0.67 Definitely agree Definitely disagree 28.6% 69% The module is well organised and runs smoothly n=42 av.=4.67 md=5 dev.=0.53 Definitely agree Definitely disagree 35.7% The criteria used in marking on the module have n=42 av.=4.43 md=5 Definitely agree Definitely disagree been made clear in advance dev.=0.74 28 66.7% 21.4% ^{1.6)} I have received helpful comments on my work Definitely agree _ Definitely disagree n=42 av.=4.52 md=5 dev.=0.77 16 38.1% 0 n The library resources (e.g. books, online services) Definitely agree Definitely disagree av.=4.19 md=4 dev.=0.77 have supported my learning well 15 35.7% 59.5% n=42 av.=4.55 md=5 dev.=0.59 The use of QMplus has made an appropriate Definitely agree Definitely disagree contribution to this module 10 0 45.2% 23.8% Module-specific resources (e.g. equipment, n=42 av.=4.21 md=4 dev.=0.81 Definitely agree Definitely disagree facilities, software, collections) have supported my learning well 1.10) Overall I am satisfied with the quality of the n=42 av.=4.38 md=5 dev.=0.73 Definitely agree Definitely disagree module

Off-stage London (DRA333)

No. of responses = 25



Legend

Question text



n=No. of responses av.=Mean md=Median dev.=Std. Dev. ab.=Abstention



Description of quality symbol

Mean value is below the quality guideline.

Mean is within the range of tolerance for the quality guideline.

Mean value is within the quality guideline.

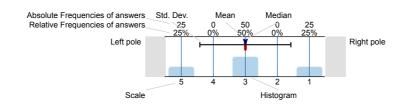
1. Rate this module The module is well taught n=25 Definitely agree Definitely disagree av.=4.76 md=5 dev.=0.44 1.2) The module is intellectually stimulating n=25 av.=3.8 md=4 dev.=1.19 Definitely agree Definitely disagree • ě 40% The module is well organised and runs smoothly n=25 av.=3.92 md=4 dev.=1.15 Definitely agree Definitely disagree • ĕ The criteria used in marking on the module have n=25 av.=3.68 md=4 dev.=1.14 Definitely agree Definitely disagree been made clear in advance 10 ^{1.6)} I have received helpful comments on my work n=25 av.=4.32 md=4 dev.=0.8 Definitely agree Definitely disagree n n=25 av.=3.68 md=4 dev.=0.8 The library resources (e.g. books, online services) Definitely agree Definitely disagree have supported my learning well 2 8.7% 26 21.7% 30.4% n=23 av.=3.3 md=4 dev.=1.58 The use of QMplus has made an appropriate Definitely agree Definitely disagree contribution ĕ to this module 32% Module-specific resources (e.g. equipment, n=25 av.=3.68 md=4 dev.=0.99 Definitely agree Definitely disagree facilities, software, collections) have supported my įĕį learning well 1.10) Overall I am satisfied with the quality of the n=25 av.=3.6 md=4 dev.=1.35 Definitely agree Definitely disagree module

Verbatim Testimonial and Tribunal (DRA350) No. of responses = 18



Legend

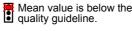
Question text



n=No. of responses av.=Mean md=Median dev.=Std. Dev. ab.=Abstention



Description of quality symbol



Mean is within the range of tolerance for the quality auideline.

