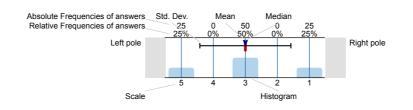
Economics and Finance

Elements of Accounting (ECN120/1) No. of responses = 18 (81.82%)



Legend

Question text



n=No. of responses av.=Mean md=Median dev.=Std. Dev. ab.=Abstention

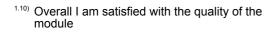


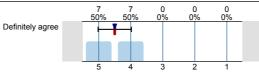
Description of quality symbol

Mean value is below the quality guideline.

Mean is within the range of tolerance for the quality guideline. Mean value is within the quality guideline.

1. Rate this module The module is well taught Definitely agree Definitely disagree av.=4.53 md=5 dev.=0.64 9 31.3% 56.3% 12.5% 1.2) The module is intellectually stimulating n=16 av.=4.19 md=4 Definitely agree Definitely disagree dev.=0.66 3 The module is well organised and runs smoothly n=14 av.=4.5 md=4.5 dev.=0.52 Definitely agree Definitely disagree 46.7% The criteria used in marking have been clear in n=15 av.=4.27 md=4 dev.=0.7 Definitely agree Definitely disagree advance 7.1% 35.7% 50% Feedback on my work has been returned in n=14 av.=4 md=4.5 dev.=1.11 Definitely agree Definitely disagree accordance with the stated deadlines ^{1.6)} I have received helpful comments on my work n=15 Definitely agree Definitely disagree av.=4 md=4 dev.=0.93 28.6% 42.9% n=14 av.=3.71 md=4 dev.=1.07 The library resources (e.g. books, online services) Definitely agree Definitely disagree have supported my learning well ĕ 0 40% The use of QMplus has made an appropriate n=15 av.=4.47 md=5 dev.=0.64 Definitely agree Definitely disagree contribution to this module Module-specific resources (e.g. equipment, n=14 av.=4.07 md=4 dev.=0.92 Definitely agree Definitely disagree facilities, software, collections) have supported my learning well.





Definitely disagree

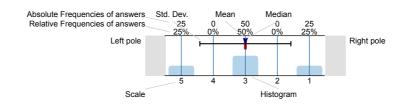


Macroeconomics_1_ECN106_Sem2_2017-18 () Seminar Leader: No. of responses = 132 (%)



Legend

Question text




n=No. of responses av.=Mean md=Median dev.=Std. Dev. ab.=Abstention



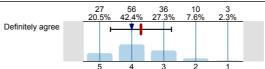
Description of quality symbol

Mean value is below the quality guideline.

Mean is within the range of tolerance for the quality guideline. Mean value is within the quality guideline.



1.10) Overall I am satisfied with the quality of the module



Definitely disagree

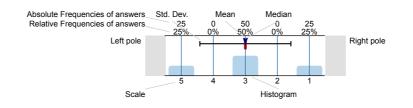


Mathematical_Methods_in_Economics_&_Business_2_ECN124_Sem2_2017-18 () Seminar Leader:
No. of responses = 122 (%)



Legend

Question text




n=No. of responses av.=Mean md=Median dev.=Std. Dev. ab.=Abstention



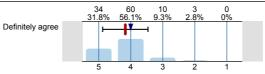
Description of quality symbol

Mean value is below the quality guideline.

Mean is within the range of tolerance for the quality guideline. Mean value is within the quality guideline.



Overall I am satisfied with the quality of the module



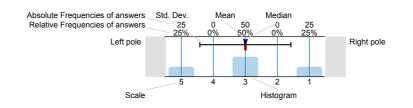


Microeconomics_1_ECN111_Sem2_2017-18 () Seminar Leader: No. of responses = 125 (%)



Legend

Question text



n=No. of responses av.=Mean md=Median dev.=Std. Dev. ab.=Abstention



Description of quality symbol

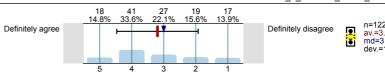
Mean value is below the quality guideline.

Mean is within the range of tolerance for the quality quideline.

Mean value is within the quality guideline.

1. Rate this module The module is well taught Definitely agree Definitely disagree . av.=3.67 md=4 dev.=1.15 50 30 41.3% 24.8% 1.2) The module is intellectually stimulating n=121 av.=3.69 md=4 dev.=1.05 Definitely agree Definitely disagree • ě 23.4% 22.6% 21.8% 13.7% 18.5% The module is well organised and runs smoothly n=124 Definitely agree Definitely disagree • av.=3.03 md=3 dev.=1.41 اقاً 39 28.3% The criteria used in marking have been clear in n=120 Definitely agree Definitely disagree av.=3.22 md=3 dev.=1.25 advance ě 39 32.8% Feedback on my work has been returned in n=119 av.=2.64 md=3 dev.=1.2 Definitely agree Definitely disagree accordance with the stated deadlines 5 10 50 41% ^{1.6)} I have received helpful comments on my work n=122 Definitely agree Definitely disagree av.=2.84 md=3 dev.=1.14 46 37.7% n=122 av.=3.25 md=3 dev.=1.12 The library resources (e.g. books, online services) Definitely agree Definitely disagree • have supported my learning well ĕ 34 27.9% 20 16.4% 14 11.5% 35.2% The use of QMplus has made an appropriate n=122 av.=3.61 md=4 dev.=1.26 Definitely agree Definitely disagree contribution to this module įĕį Module-specific resources (e.g. equipment, n=123 av.=3.24 md=3 dev.=1.14 Definitely agree Definitely disagree facilities, software, collections) have supported my learning well.

1.10) Overall I am satisfied with the quality of the module




Statistical_Methods_in_Economics_ECN121_Sem2_2017-18 () Seminar Leader:
No. of responses = 103 (%)



Legend

Question text



n=No. of responses av.=Mean md=Median dev.=Std. Dev. ab.=Abstention



Description of quality symbol

Mean value is below the quality guideline.

Mean is within the range of tolerance for the quality quideline.

Mean value is within the quality guideline.

