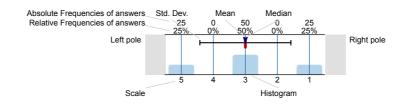
### Economics and Finance Behavioural Economics (ECOM101) No. of responses = 35 (100%)



## Legend

Question text



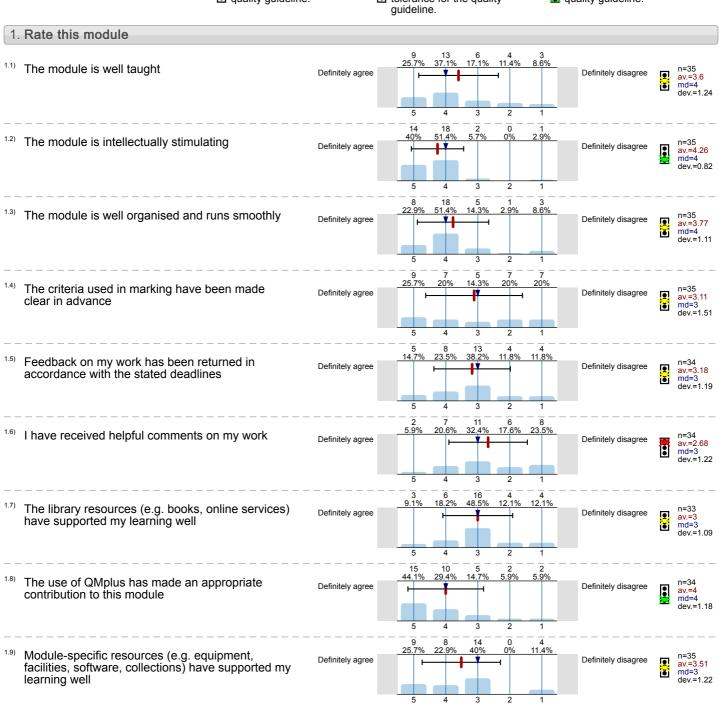
n=No. of responses av.=Mean md=Median dev.=Std. Dev. ab.=Abstention

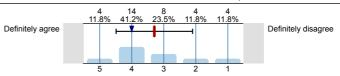


Description of quality symbol

Mean value is below the quality guideline.

Mean is within the range of tolerance for the quality guideline.



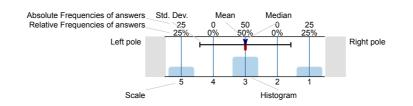


### Economics and Finance Corporate Finance (ECOM015) No. of responses = 54 (50.94%)



## Legend

Question text



n=No. of responses av.=Mean md=Median dev.=Std. Dev. ab.=Abstention

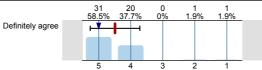


Description of quality symbol

Mean value is below the quality guideline.

Mean is within the range of tolerance for the quality guideline. Mean value is within the quality guideline.

#### 1. Rate this module The module is well taught Definitely agree Definitely disagree av.=4.5 md=5 dev.=0.77 26 26 48.1% 48.1% 1.2) The module is intellectually stimulating n=54 av.=4.41 md=4 dev.=0.71 Definitely agree Definitely disagree 38.9% 57.4% The module is well organised and runs smoothly n=54 av.=4.5 md=5 dev.=0.72 Definitely agree Definitely disagree 51.9% The criteria used in marking have been made n=54 av.=4.33 md=5 dev.=0.82 Definitely agree Definitely disagree clear in advance 16 30.2% 26.4% Feedback on my work has been returned in Definitely agree Definitely disagree accordance with the stated deadlines n <sup>1.6)</sup> I have received helpful comments on my work n=52 Definitely agree av.=3.88 md=4 dev.=0.9 Definitely disagree 26 48.1% 14.8% n=54 av.=4.06 md=4 dev.=0.83 The library resources (e.g. books, online services) Definitely agree Definitely disagree have supported my learning well 17 32.1% 62.3% The use of QMplus has made an appropriate n=53 av.=4.55 md=5 dev.=0.67 Definitely agree Definitely disagree contribution to this module Module-specific resources (e.g. equipment, n=53 av.=4.25 md=4 dev.=0.78 Definitely agree Definitely disagree facilities, software, collections) have supported my learning well



Definitely disagree



Econometrics A (ECOM003) No. of responses = 36 (62.07%)



# Legend

Question text



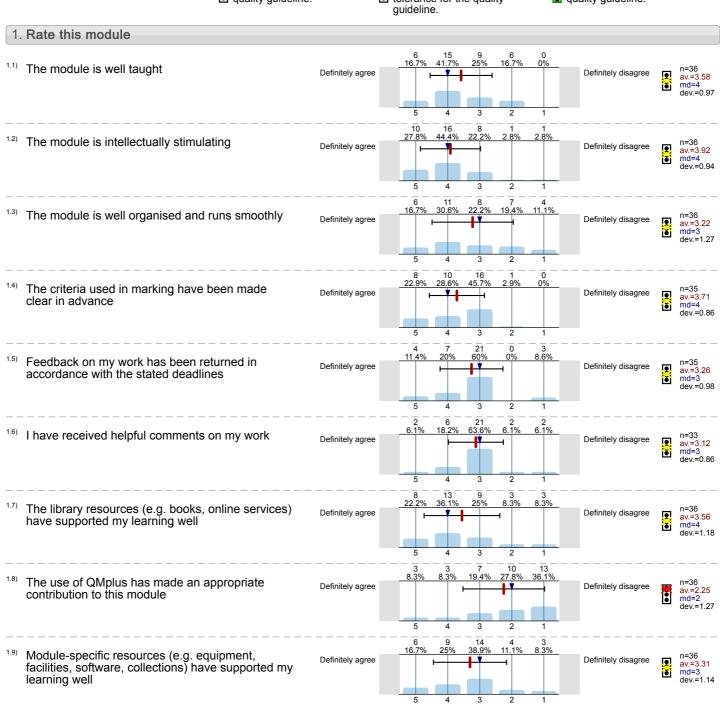
n=No. of responses av.=Mean md=Median dev.=Std. Dev. ab.=Abstention

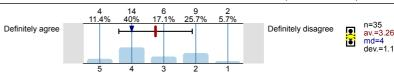


Description of quality symbol

Mean value is below the quality guideline.

Mean is within the range of tolerance for the quality quideline.






### Economics and Finance Econometrics for Finance (ECOM072) No. of responses = 46 (31.72%)



## Legend

Question text



n=No. of responses av.=Mean md=Median dev.=Std. Dev. ab.=Abstention



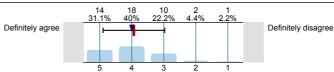
Description of quality symbol

Mean value is below the quality guideline.

Mean is within the range of tolerance for the quality quideline.

Mean value is within the quality guideline.

#### 1. Rate this module The module is well taught Definitely agree Definitely disagree av.=3.78 md=4 dev.=1 19 10 27.3% 43.2% 1.2) The module is intellectually stimulating n=44 av.=3.91 md=4 dev.=0.88 Definitely agree Definitely disagree • ě 42 The module is well organised and runs smoothly n=40 Definitely agree Definitely disagree av.=4 md=4 dev.=0.93 39.1% 41 The criteria used in marking have been made n=46 av.=4.15 md=4 Definitely agree Definitely disagree clear in advance dev.=0.84 24.4% 35.6% Feedback on my work has been returned in n=45 av.=3.82 md=4 dev.=1.03 Definitely agree Definitely disagree • accordance with the stated deadlines įĕį <sup>1.6)</sup> I have received helpful comments on my work n=45 av.=3.67 md=4 dev.=1.02 Definitely agree Definitely disagree 13 29.5% 20 13.6% 45.5% The library resources (e.g. books, online services) n=44 av.=3.91 md=4 dev.=1.01 Definitely agree Definitely disagree have supported my learning well ĕ 37.8% The use of QMplus has made an appropriate n=45 av.=4.11 md=4 dev.=0.88 Definitely agree Definitely disagree contribution to this module Module-specific resources (e.g. equipment, n=43 av.=4 md=4 dev.=1.02 Definitely agree Definitely disagree facilities, software, collections) have supported my learning well

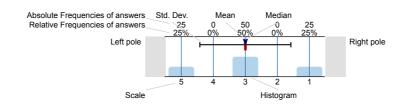


Financial Modelling in Excel (1) (ECOM116) No. of responses = 38 (64.41%)



## Legend

Question text




n=No. of responses av.=Mean md=Median dev.=Std. Dev. ab.=Abstention

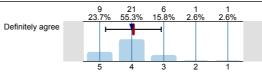


Description of quality symbol

Mean value is below the quality guideline.

Mean is within the range of tolerance for the quality guideline.





Definitely disagree

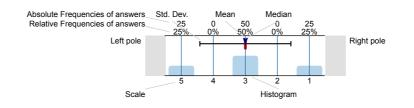


Investment Banking Law (1) (ECOM117) No. of responses = 29 (49.15%)



## Legend

Question text



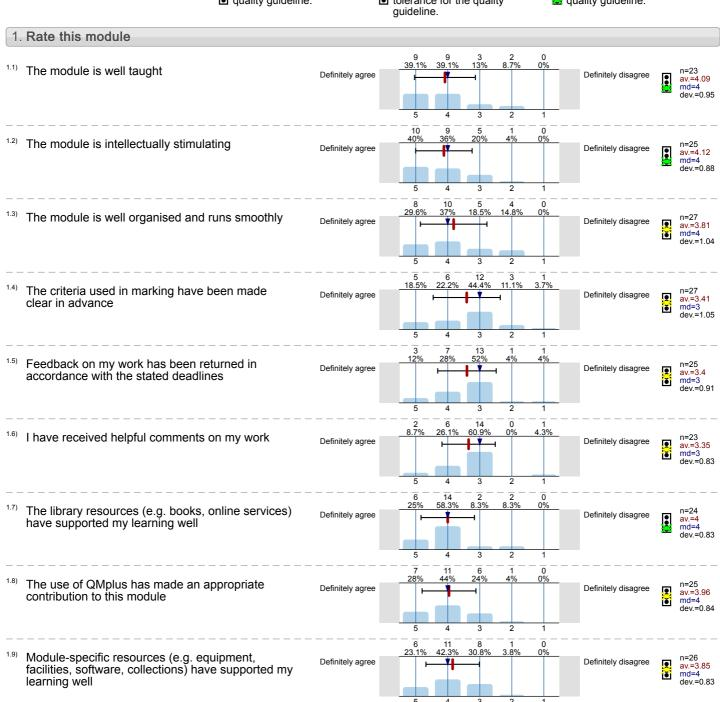
n=No. of responses av.=Mean md=Median dev.=Std. Dev. ab.=Abstention

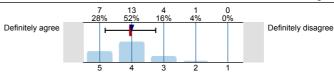


Description of quality symbol

Mean value is below the quality guideline.

Mean is within the range of tolerance for the quality guideline.








Investments (1) (ECOM065) No. of responses = 66 (54.1%)



# Legend

Question text



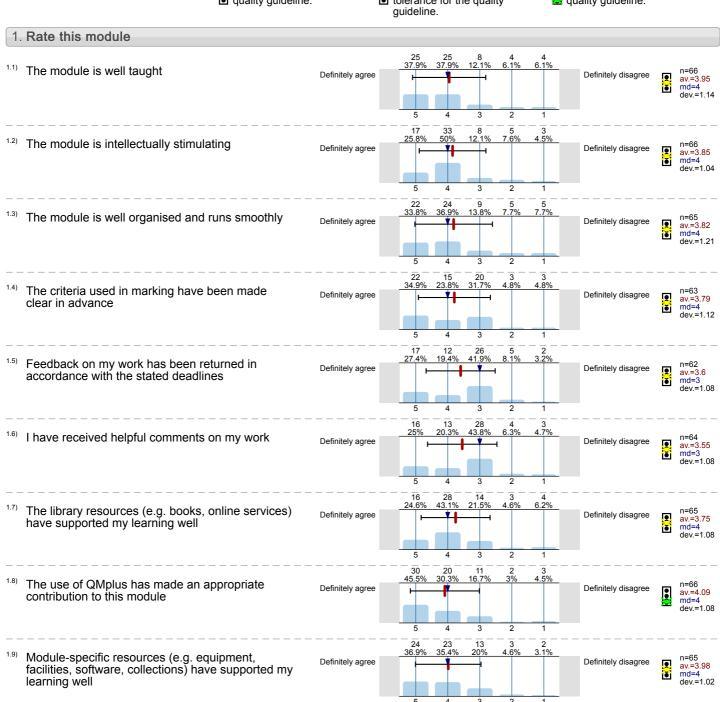
n=No. of responses av.=Mean md=Median dev.=Std. Dev. ab.=Abstention

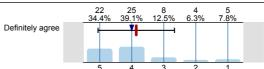


Description of quality symbol

Mean value is below the quality guideline.

Mean is within the range of tolerance for the quality quideline.








Macroeconomics A (ECOM001) No. of responses = 14 (42.42%)



# Legend

Question text



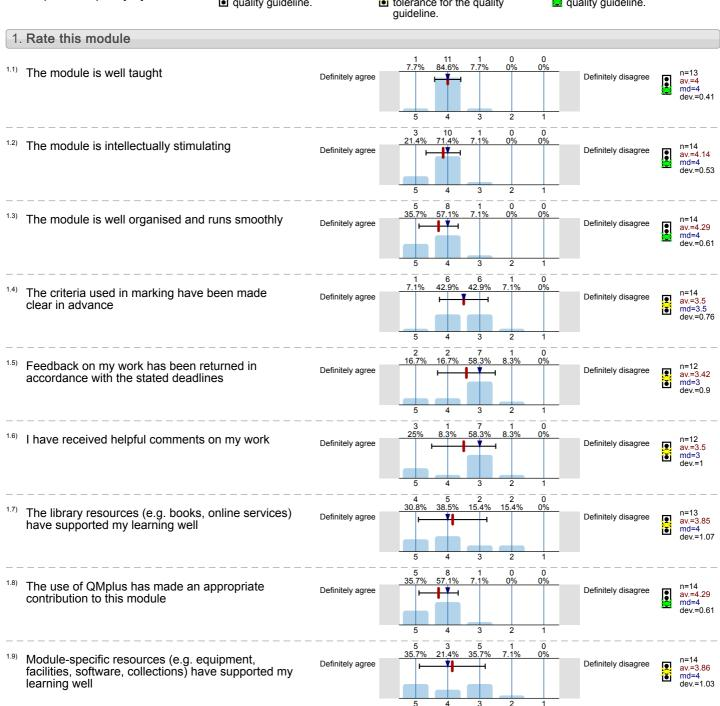
n=No. of responses av.=Mean md=Median dev.=Std. Dev. ab.=Abstention

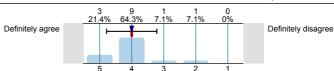


Description of quality symbol

Mean value is below the quality guideline.

Mean is within the range of tolerance for the quality auideline.



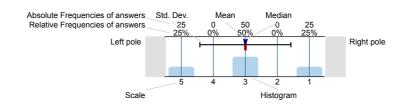


Microeconomics A (ECOM002) No. of responses = 25 (67.57%)



# Legend

Question text




n=No. of responses av.=Mean md=Median dev.=Std. Dev. ab.=Abstention

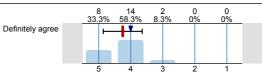


Description of quality symbol

Mean value is below the quality guideline.

Mean is within the range of tolerance for the quality guideline.





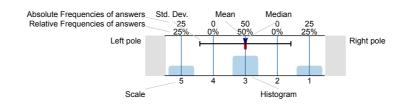
Definitely disagree n=24 av.=4.25 md=4 dev.=0.6

Practical Valuation (1) (ECOM118) No. of responses = 29 (49.15%)



# Legend

Question text



n=No. of responses av.=Mean md=Median dev.=Std. Dev. ab.=Abstention

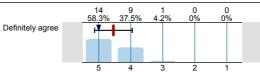


Description of quality symbol

Mean value is below the quality guideline.

Mean is within the range of tolerance for the quality quideline. Mean value is within the quality guideline.

#### 1. Rate this module The module is well taught n=26 Definitely agree Definitely disagree av.=4.46 md=5 dev.=0.65 14 0 56% 1.2) The module is intellectually stimulating n=25 av.=4.48 md=5 Definitely agree Definitely disagree dev.=0.65 47.8% The module is well organised and runs smoothly n=23 av.=4.52 md=5 dev.=0.51 Definitely agree Definitely disagree The criteria used in marking have been made n=25 av.=4.4 md=4 dev.=0.65 Definitely agree Definitely disagree clear in advance 9 37.5% 10 Feedback on my work has been returned in n=24 av.=4.21 md=4 dev.=0.78 Definitely agree Definitely disagree accordance with the stated deadlines n <sup>1.6)</sup> I have received helpful comments on my work n=24 Definitely agree Definitely disagree av.=4.13 md=4 dev.=0.8 0 n=25 av.=4.16 md=4 dev.=0.75 The library resources (e.g. books, online services) Definitely agree Definitely disagree have supported my learning well 0 58.3% 29.2% The use of QMplus has made an appropriate n=24 av.=4.46 md=5 dev.=0.72 Definitely agree Definitely disagree contribution to this module 0 Module-specific resources (e.g. equipment, n=23 av.=4.04 md=4 dev.=0.82 Definitely agree Definitely disagree facilities, software, collections) have supported my learning well



Definitely disagree




Primary Markets and Securities (1) (ECOM119) No. of responses = 32 (54.24%)



## Legend

Question text



n=No. of responses av.=Mean md=Median dev.=Std. Dev. ab.=Abstention



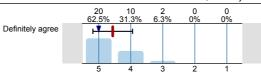
Description of quality symbol

Mean value is below the quality guideline.

Mean is within the range of tolerance for the quality guideline. Mean value is within the quality guideline.

#### 1. Rate this module The module is well taught n=32 Definitely agree \* Definitely disagree av.=4.66 md=5 dev.=0.48 19 59.4% 34.4% 1.2) The module is intellectually stimulating n=32 av.=4.53 md=5 Definitely agree Definitely disagree dev.=0.62 37.5% 56.3% The module is well organised and runs smoothly n=32 av.=4.47 md=5 dev.=0.72 Definitely agree Definitely disagree 10 31 The criteria used in marking have been made n=32 av.=4.19 md=4 Definitely agree Definitely disagree clear in advance dev.=0.82 38.7% Feedback on my work has been returned in n=31 av.=3.84 md=4 dev.=0.9 Definitely agree Definitely disagree • accordance with the stated deadlines įĕį 5 0 n <sup>1.6)</sup> I have received helpful comments on my work n=31 Definitely agree Definitely disagree av.=4.03 md=4 dev.=0.84 10 21.9% 31.3% n=32 av.=4.06 md=4 dev.=0.95 The library resources (e.g. books, online services) Definitely agree Definitely disagree have supported my learning well 10 31.3% 0 59.4% The use of QMplus has made an appropriate n=32 av.=4.5 md=5 dev.=0.67 Definitely agree Definitely disagree contribution to this module Module-specific resources (e.g. equipment, n=31 av.=4.13 md=4 dev.=0.81 Definitely agree Definitely disagree facilities, software, collections) have supported my learning well

<sup>1.10)</sup> Overall I am satisfied with the quality of the module



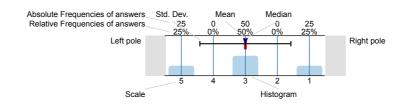
Definitely disagree n=32 av.=4 md=

Strategy, Leadership and Management of Investment Banking Firms (1) (ECOM120) No. of responses = 24 (40.68%)



## Legend

Question text




n=No. of responses av.=Mean md=Median dev.=Std. Dev. ab.=Abstention

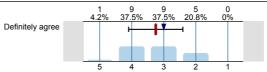


Description of quality symbol

Mean value is below the quality guideline.

Mean is within the range of tolerance for the quality guideline.






Definitely disagree n=24 av.=3.2 md=3 dev.=0.

Time Series Analysis (ECOM014) No. of responses = 25 (47.17%)



# Legend

Question text



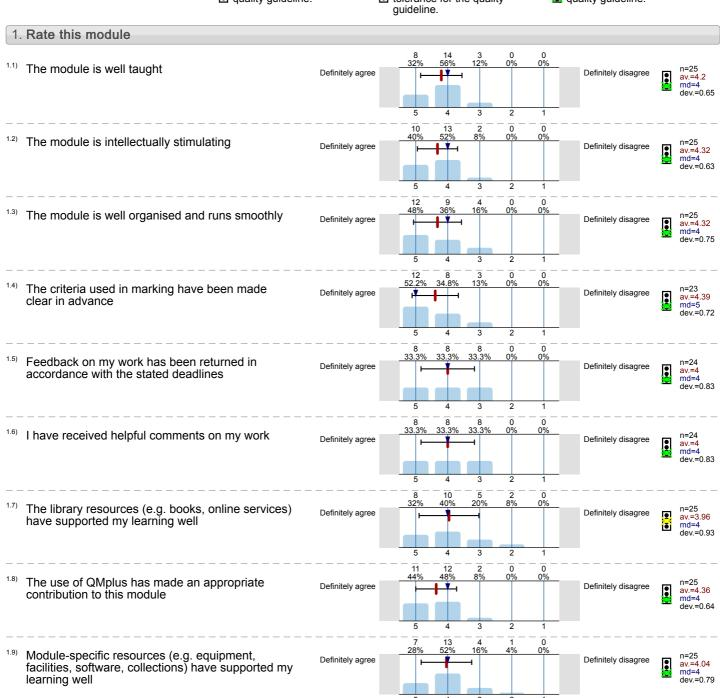
n=No. of responses av.=Mean md=Median dev.=Std. Dev. ab.=Abstention

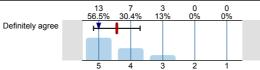


Description of quality symbol

Mean value is below the quality guideline.

Mean is within the range of tolerance for the quality guideline.





Definitely disagree

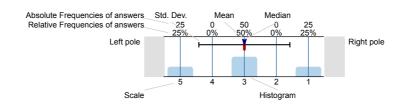


Valuation (1) (ECOM105) No. of responses = 37 (51.39%)



# Legend

Question text



n=No. of responses av.=Mean md=Median dev.=Std. Dev. ab.=Abstention



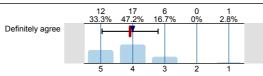
Description of quality symbol

Mean value is below the quality guideline.

Mean is within the range of tolerance for the quality auideline.



<sup>1.10)</sup> Overall I am satisfied with the quality of the module





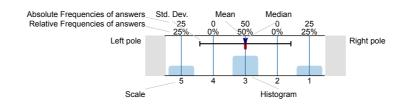
# Applied Corporate Finance (ECOM104)

No. of responses = 117 (%)



# Legend

Question text



n=No. of responses av.=Mean md=Median dev.=Std. Dev. ab.=Abstention

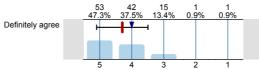


Description of quality symbol

Mean value is below the quality guideline.

Mean is within the range of tolerance for the quality guideline.





Definitely disagree




# Applied Finance with Eviews (ECOM122)

No. of responses = 349 (%)



## Legend

Question text



n=No. of responses av.=Mean md=Median dev.=Std. Dev. ab.=Abstention



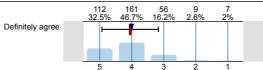
Description of quality symbol

Mean value is below the quality guideline.

Mean is within the range of tolerance for the quality guideline.



<sup>1.10)</sup> Overall I am satisfied with the quality of the module



Definitely disagree



# Business Finance (ECOM051)

No. of responses = 218 (%)



## Legend

Question text



n=No. of responses av.=Mean md=Median dev.=Std. Dev. ab.=Abstention

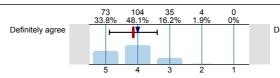


Description of quality symbol

Mean value is below the quality guideline.

 Mean is within the range of tolerance for the quality guideline.





Definitely disagree


## Commercial and Investment Banking (ECOM049)

No. of responses = 361



# Legend

Question text



n=No. of responses av.=Mean md=Median dev.=Std. Dev. ab.=Abstention



Description of quality symbol

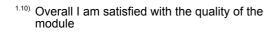
Mean value is below the quality guideline.

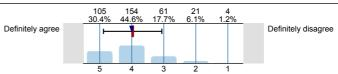
Mean is within the range of tolerance for the quality auideline.

Mean value is within the quality guideline.

#### 1. Rate this module The module is well taught n=353 Definitely agree Definitely disagree av.=3.98 md=4 dev.=0.9 112 157 12 31.5% 1.2) The module is intellectually stimulating n=355 av.=4.03 md=4 Definitely agree Definitely disagree dev.=0.84 31.9% 19.9% The module is well organised and runs smoothly n=357 av.=3.97 md=4 dev.=0.94 Definitely agree Definitely disagree • اقاً 147 133 41.1% 37 The criteria used in marking have been made n=358 av.=4.11 md=4 dev.=0.94 Definitely agree Definitely disagree clear in advance 137 0.9% 39.5% n=349 av.=4.14 md=4 dev.=0.86 Feedback on my work has been returned in Definitely agree Definitely disagree accordance with the stated deadlines 5 <sup>1.6)</sup> I have received helpful comments on my work n=358 Definitely agree Definitely disagree av.=4.1 md=4 dev.=0.88 68 99 169 14 47.5% 19.1% n=356 av.=3.96 md=4 dev.=0.88 The library resources (e.g. books, online services) Definitely agree Definitely disagree have supported my learning well ĕ The use of QMplus has made an appropriate n=356 av.=4.24 md=4 dev.=0.8 Definitely agree Definitely disagree contribution to this module 119 0.3% Module-specific resources (e.g. equipment, n=357 av.=4.06 md=4 Definitely agree Definitely disagree facilities, software, collections) have supported my learning well dev.=0.82

**● ●** 





## Investment Management (ECOM050)

No. of responses = 369



#### Legend

Question text




n=No. of responses av.=Mean md=Median dev.=Std. Dev. ab.=Abstention



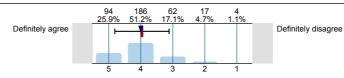
Description of quality symbol

Mean value is below the quality guideline.

Mean is within the range of tolerance for the quality guideline.



Overall I am satisfied with the quality of the module



n=363 av.=3.96 md=4 dev.=0.8

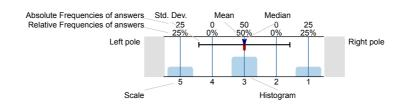
#### Quantitative Methods in Finance (ECOM053)

No. of responses = 284



### Legend

Question text



n=No. of responses av.=Mean md=Median dev.=Std. Dev. ab.=Abstention



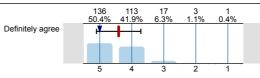
Description of quality symbol

Mean value is below the quality guideline.

Mean is within the range of tolerance for the quality auideline.



<sup>1.10)</sup> Overall I am satisfied with the quality of the module





# Quantitative Techniques (ECOM037)

No. of responses = 76



### Legend

Question text




n=No. of responses av.=Mean md=Median dev.=Std. Dev. ab.=Abstention



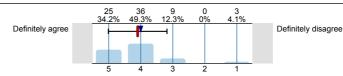
Description of quality symbol

Mean value is below the quality guideline.

Mean is within the range of tolerance for the quality guideline.



Overall I am satisfied with the quality of the module



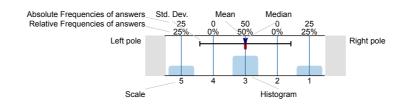
### Topics in Econometrics (ECOM085)

No. of responses = 12



### Legend

Question text




n=No. of responses av.=Mean md=Median dev.=Std. Dev. ab.=Abstention



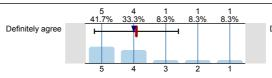
Description of quality symbol

Mean value is below the quality guideline.

Mean is within the range of tolerance for the quality guideline.



1.10) Overall I am satisfied with the quality of the module



Definitely disagree

## Topics in Financial Economics (ECOM086)

No. of responses = 11



#### Legend

Question text




n=No. of responses av.=Mean md=Median dev.=Std. Dev. ab.=Abstention



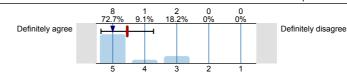
Description of quality symbol

Mean value is below the quality guideline.

Mean is within the range of tolerance for the quality quideline.



1.10) Overall I am satisfied with the quality of the module




### Topics in Macroeconomics (ECOMO83)

No. of responses = 6



### Legend

Question text




n=No. of responses av.=Mean md=Median dev.=Std. Dev. ab.=Abstention



Description of quality symbol

Mean value is below the quality guideline.

Mean is within the range of tolerance for the quality quideline.



1.10) Overall I am satisfied with the quality of the module



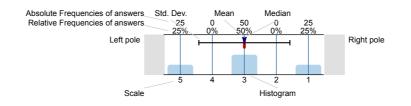
#### Topics in Microeconomics (ECOM086)

No. of responses = 8



### Legend

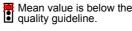
Question text



n=No. of responses av.=Mean md=Median dev.=Std. Dev. ab.=Abstention



Description of quality symbol



Mean is within the range of tolerance for the quality auideline.

Mean value is within the quality guideline.

#### 1. Rate this module The module is well taught n=8 Definitely agree Definitely disagree av.=4.5 md=5 dev.=0.76 87.5% 1.2) The module is intellectually stimulating n=8 av.=4.75 md=5 dev.=0.71 Definitely agree Definitely disagree 3 The module is well organised and runs smoothly n=8 av.=4.5 md=5 dev.=0.93 Definitely agree Definitely disagree • The criteria used in marking have been made Definitely agree Definitely disagree av.=5 md=5 dev.=0 clear in advance 87.5% 12.5% Feedback on my work has been returned in n=8 av.=4.88 md=5 dev.=0.35 Definitely agree Definitely disagree accordance with the stated deadlines 0 n 12.5% <sup>1.6)</sup> I have received helpful comments on my work n=8 Definitely agree Definitely disagree av.=4.63 md=5 dev.=0.74 87.5% 12.5% n=8 av.=4.88 md=5 dev.=0.35 The library resources (e.g. books, online services) Definitely agree Definitely disagree have supported my learning well 0 0 87.5% 12.5% The use of QMplus has made an appropriate n=8 av.=4.88 md=5 dev.=0.35 Definitely agree Definitely disagree contribution to this module n 0 87 Module-specific resources (e.g. equipment, n=8 av.=4.88 md=5 dev.=0.35 Definitely agree Definitely disagree facilities, software, collections) have supported my learning well

Definitely disagree

1.10) Overall I am satisfied with the quality of the module

Definitely agree 5 4 3 2 1

