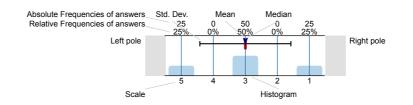
Applied Mathematics for Business (IFP3016) No. of responses = 30 (93.75%)



Legend

Question text



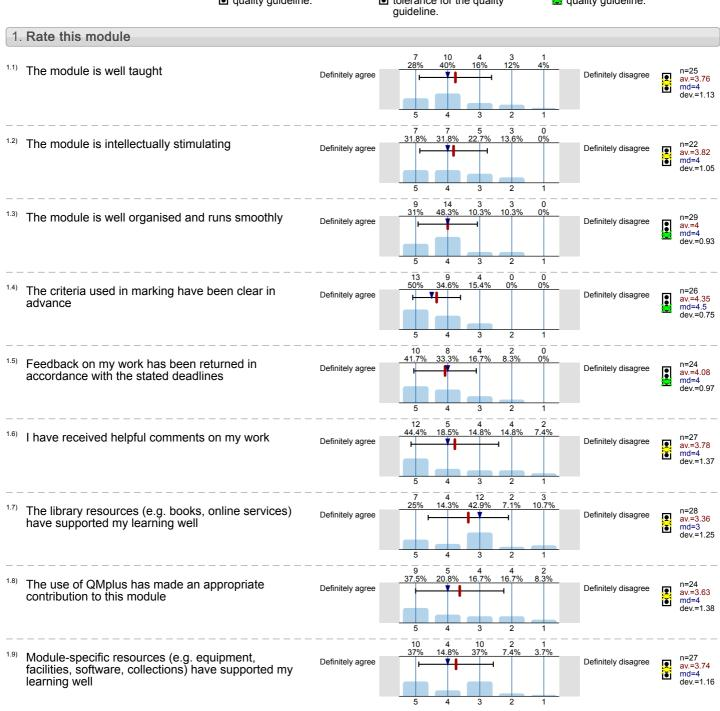
n=No. of responses av.=Mean md=Median dev.=Std. Dev. ab.=Abstention



Description of quality symbol

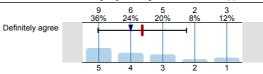
Mean value is below the quality guideline.

Mean is within the range of tolerance for the quality



Definitely disagree

Overall I am satisfied with the quality of the module

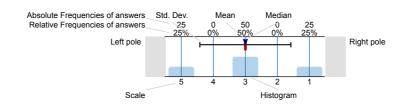


English Language and Study Skills (IFP3000) No. of responses = 79 (73.15%)



Legend

Question text



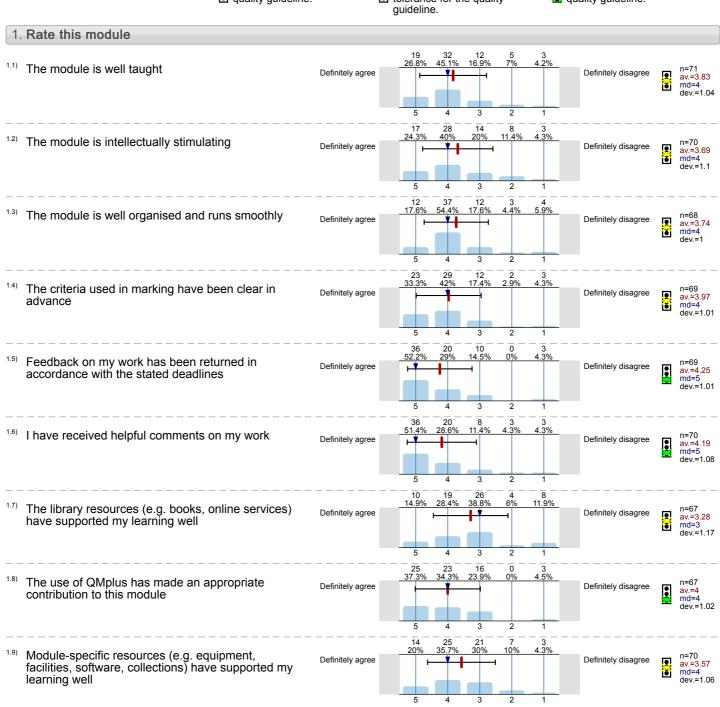
n=No. of responses av.=Mean md=Median dev.=Std. Dev. ab.=Abstention



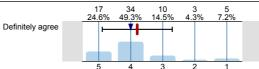
Description of quality symbol

Mean value is below the quality guideline.

Mean is within the range of tolerance for the quality



1.10) Overall I am satisfied with the quality of the module



Definitely disagree

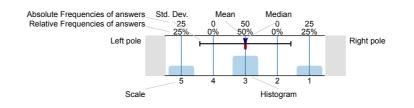


French Language and Culture I (a) for IFP (IFP4011) No. of responses = 8 (88.89%)



Legend

Question text




n=No. of responses av.=Mean md=Median dev.=Std. Dev. ab.=Abstention



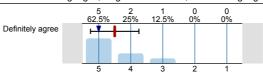
Description of quality symbol

Mean value is below the quality guideline.

Mean is within the range of tolerance for the quality guideline.



1.10) Overall I am satisfied with the quality of the module



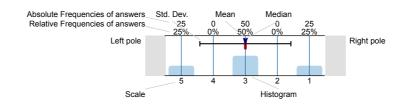


Introduction to Business and Management (IFP3015) No. of responses = 59 (78.67%)



Legend

Question text



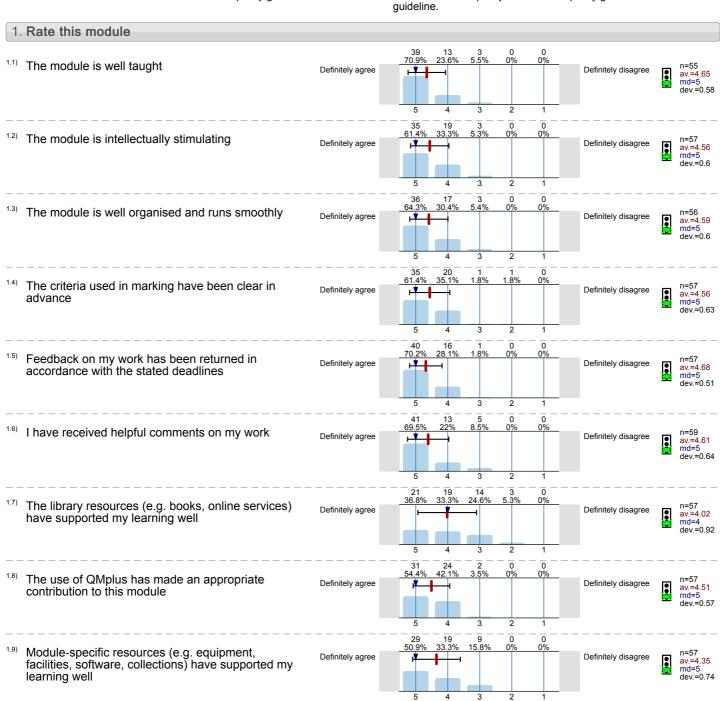
n=No. of responses av.=Mean md=Median dev.=Std. Dev. ab.=Abstention



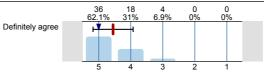
Description of quality symbol

Mean value is below the quality guideline.

Mean is within the range of tolerance for the quality guideline.



Overall I am satisfied with the quality of the module





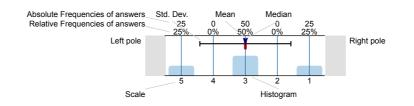
Definitely disagree

Introduction to Human Geography (IFP3005) No. of responses = 25 (75.76%)



Legend

Question text




n=No. of responses av.=Mean md=Median dev.=Std. Dev. ab.=Abstention



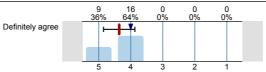
Description of quality symbol

Mean value is below the quality guideline.

Mean is within the range of tolerance for the quality



Overall I am satisfied with the quality of the module




Definitely disagree

Introduction to Politics (IFP3003) No. of responses = 28 (51.85%)



Legend

Question text



n=No. of responses av.=Mean md=Median dev.=Std. Dev. ab.=Abstention

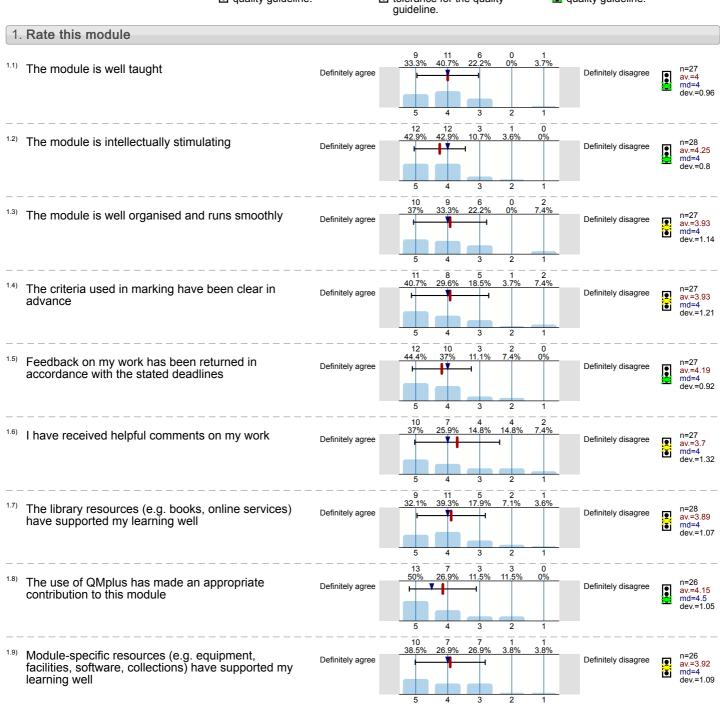
Page 1



Description of quality symbol

Mean value is below the quality guideline.

Mean is within the range of tolerance for the quality guideline.



Overall I am satisfied with the quality of the module

