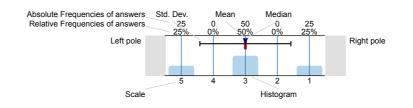
Africa and International Politics (POL372) No. of responses = 49 (50.52%)



Legend

Question text



n=No. of responses av.=Mean md=Median dev.=Std. Dev. ab.=Abstention

Page 1

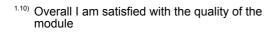


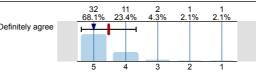
Description of quality symbol

Mean value is below the quality guideline.

Mean is within the range of tolerance for the quality guideline.










Analysing Public Policy (POL350) No. of responses = 46 (58.23%)



Legend

Question text



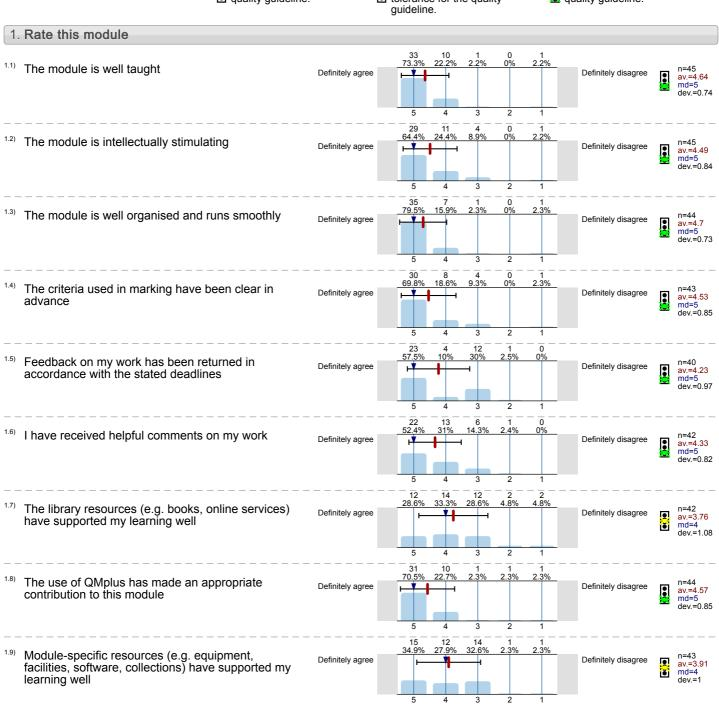
n=No. of responses av.=Mean md=Median dev.=Std. Dev. ab.=Abstention



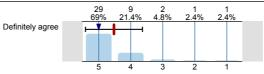
Description of quality symbol

Mean value is below the quality guideline.

Mean is within the range of tolerance for the quality guideline.



1.10) Overall I am satisfied with the quality of the module



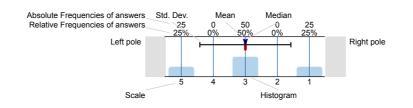


Global Ethics (POL385) No. of responses = 42 (67.74%)



Legend

Question text




n=No. of responses av.=Mean md=Median dev.=Std. Dev. ab.=Abstention



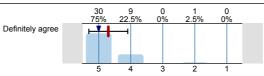
Description of quality symbol

Mean value is below the quality guideline.

Mean is within the range of tolerance for the quality guideline.



Overall I am satisfied with the quality of the module



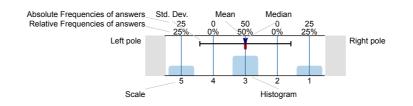
Definitely disagree n=40 av.=4.7 md=5 dev.=0.6

Globalisation: Issues and Debates (POL355) No. of responses = 41 (45.56%)



Legend

Question text




n=No. of responses av.=Mean md=Median dev.=Std. Dev. ab.=Abstention



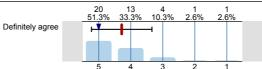
Description of quality symbol

Mean value is below the quality guideline.

Mean is within the range of tolerance for the quality auideline.



Overall I am satisfied with the quality of the module



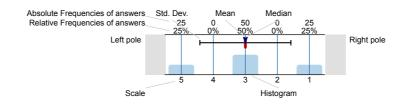


Parliamentary Studies (POL373) No. of responses = 41 (78.85%)



Legend

Question text




n=No. of responses av.=Mean md=Median dev.=Std. Dev. ab.=Abstention



Description of quality symbol

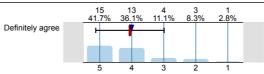
Mean value is below the quality guideline.

Mean is within the range of tolerance for the quality guideline.



Definitely disagree

1.10) Overall I am satisfied with the quality of the module






Race and Racism in World Politics (POL377) No. of responses = 49 (66.22%)



Legend

Question text



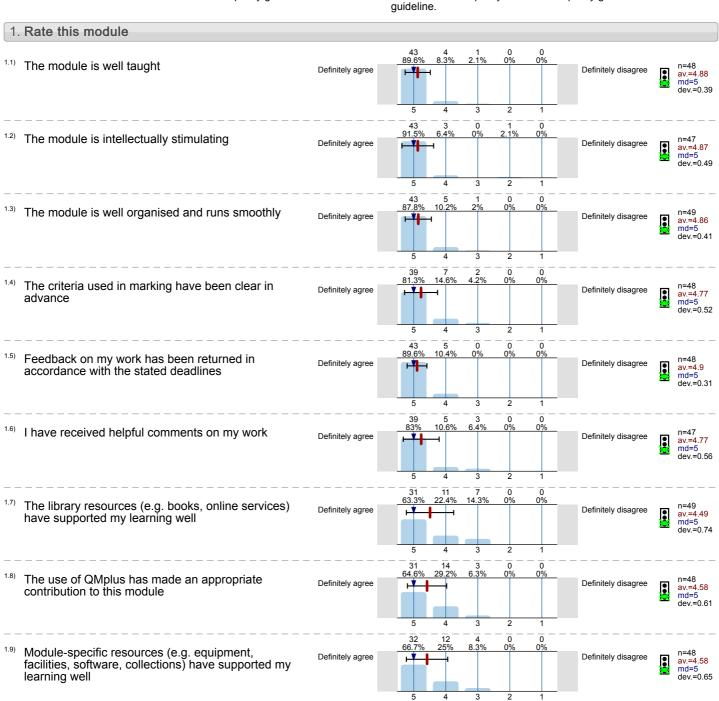
n=No. of responses av.=Mean md=Median dev.=Std. Dev. ab.=Abstention



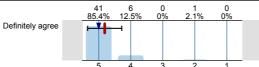
Description of quality symbol

Mean value is below the quality guideline.

Mean is within the range of tolerance for the quality guideline.



Overall I am satisfied with the quality of the module






Radical Politics Today (POL379) No. of responses = 33 (67.35%)



Legend

Question text



n=No. of responses av.=Mean md=Median dev.=Std. Dev. ab.=Abstention


Page 1



Description of quality symbol

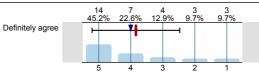
Mean value is below the quality guideline.

Mean is within the range of tolerance for the quality guideline.



Definitely disagree

1.10) Overall I am satisfied with the quality of the module




The Politics of Southeast Asia (POL381) No. of responses = 24 (50%)



Legend

Question text



n=No. of responses av.=Mean md=Median dev.=Std. Dev. ab.=Abstention


Page 1



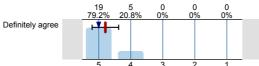
Description of quality symbol

Mean value is below the quality guideline.

Mean is within the range of tolerance for the quality guideline.



1.10) Overall I am satisfied with the quality of the module



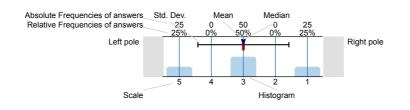


The Politics of the Post-Colonial Middle East (POL365) No. of responses = 81 (70.43%)



Legend

Question text



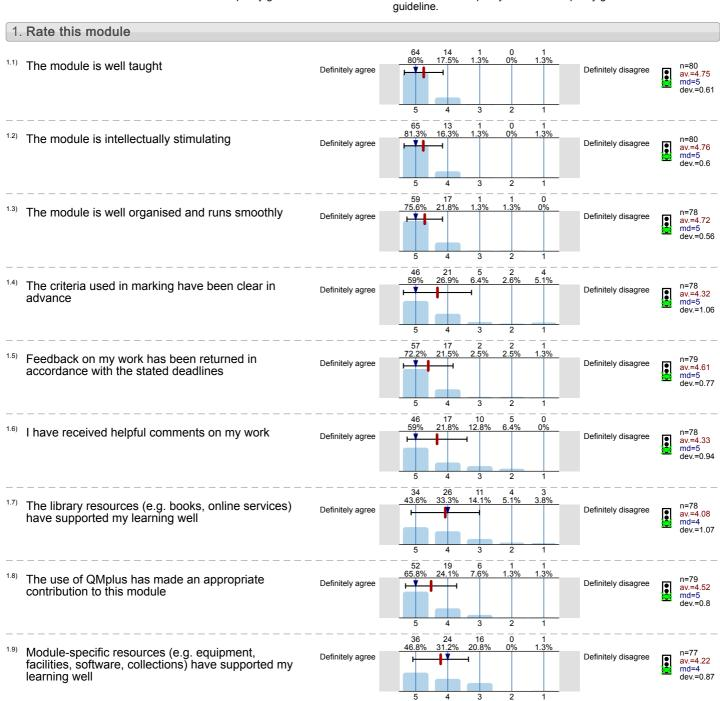
n=No. of responses av.=Mean md=Median dev.=Std. Dev. ab.=Abstention



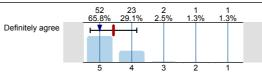
Description of quality symbol

Mean value is below the quality guideline.

Mean is within the range of tolerance for the quality guideline.



1.10) Overall I am satisfied with the quality of the module




US Foreign Policy (POL358) No. of responses = 52 (66.67%)



Legend

Question text




n=No. of responses av.=Mean md=Median dev.=Std. Dev. ab.=Abstention



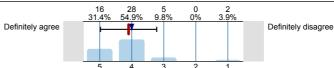
Description of quality symbol

Mean value is below the quality guideline.

Mean is within the range of tolerance for the quality quideline.



1.10) Overall I am satisfied with the quality of the module




Utopia and Dystopia: Political, Economic and Literary Dreamworlds (POL380) No. of responses = 30 (54.55%)



Legend

Question text



n=No. of responses av.=Mean md=Median dev.=Std. Dev. ab.=Abstention



Description of quality symbol

Mean value is below the quality guideline.

Mean is within the range of tolerance for the quality guideline.



Overall I am satisfied with the quality of the module

