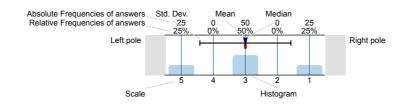
Applied Performance (DRA339) No. of responses = 12 (80%)



# Legend

Question text



n=No. of responses av.=Mean md=Median dev.=Std. Dev. ab.=Abstention

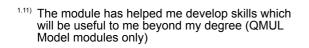



Description of quality symbol

Mean value is below the quality guideline.

Mean is within the range of tolerance for the quality








Feeling It: Emotion and Sensation in the Theatre (DRA307) No. of responses = 20 (95.24%)



## Legend

Question text



n=No. of responses av.=Mean md=Median dev.=Std. Dev. ab.=Abstention



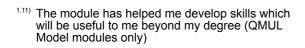
Description of quality symbol

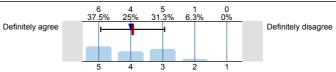
Mean value is below the quality guideline.

Mean is within the range of tolerance for the quality quideline



n=16 av.=3.94 md=4 dev.=1



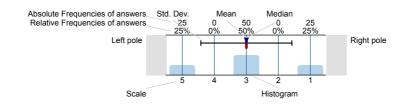


Making Site Specific Performance (DRA356) No. of responses = 6 (40%)



## Legend

Question text



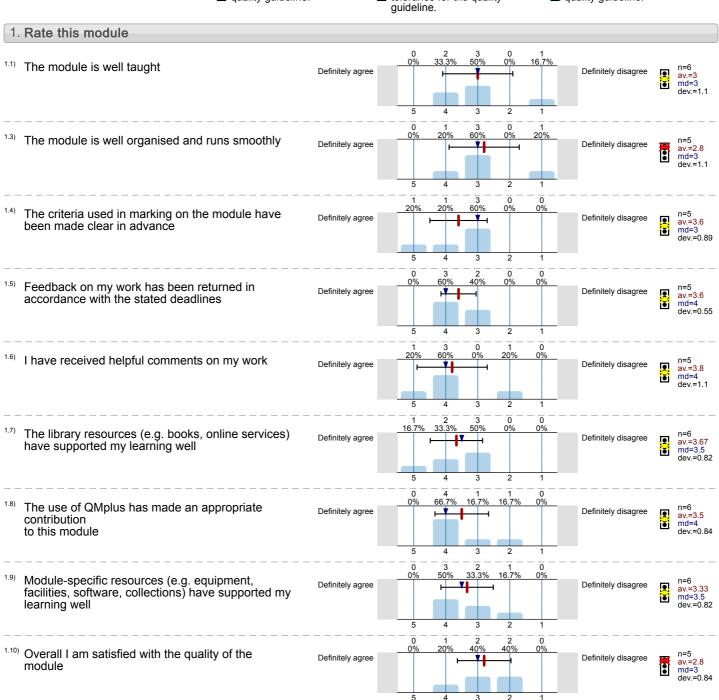
n=No. of responses av.=Mean md=Median dev.=Std. Dev. ab.=Abstention



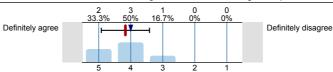
Description of quality symbol

Mean value is below the quality guideline.

Mean is within the range of tolerance for the quality



1.11) The module has helped me develop skills which will be useful to me beyond my degree (QMUL Model modules only)



n=6 av.=4.17 md=4 dev.=0.75

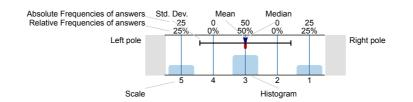
Page 2

Performance and Celebrity (DRA341) No. of responses = 16 (76.19%)



# Legend

Question text



n=No. of responses av.=Mean md=Median dev.=Std. Dev. ab.=Abstention

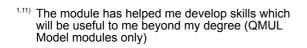



Description of quality symbol

Mean value is below the quality guideline.

Mean is within the range of tolerance for the quality







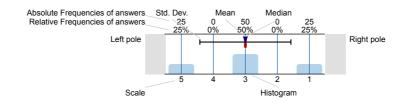
n=13 av.=4.77 md=5 dev.=0.44

Performance in the Gallery (DRA355) No. of responses = 13 (86.67%)



# Legend

Question text



n=No. of responses av.=Mean md=Median dev.=Std. Dev. ab.=Abstention



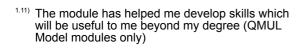
Description of quality symbol

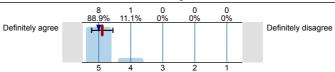
Mean value is below the quality guideline.

Mean is within the range of tolerance for the quality



n=9 av.=4.89 md=5 dev.=0.33



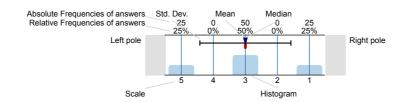


Show Business: Theatre and Capitalism (DRA360) No. of responses = 13 (61.9%)



## Legend

Question text



n=No. of responses md=Median dev.=Std. Dev. ab.=Abstention




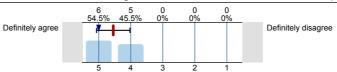
Description of quality symbol

Mean value is below the Mean value is ac quality guideline.

Mean is within the range of tolerance for the quality





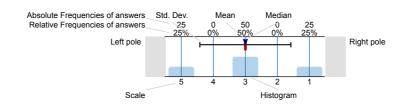


n=11 av.=4.55 md=5 dev.=0.52 Written\_Research\_Project\_DRA329\_Sem2\_2018-19 () Seminar Leader: No. of responses = 28 (%)



## Legend

Question text



n=No. of responses av.=Mean md=Median dev.=Std. Dev. ab.=Abstention



Description of quality symbol

Mean value is below the quality guideline.

Mean is within the range of tolerance for the quality guideline.

