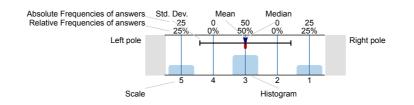
English and Drama London/Culture/Performance (DRA114/1) No. of responses = 9 (42.86%)



Legend

Question text



n=No. of responses av.=Mean md=Median dev.=Std. Dev. ab.=Abstention

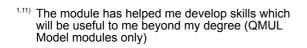



Description of quality symbol

Mean value is below the quality guideline.

Mean is within the range of tolerance for the quality







n=9 av.=4.56 md=5 dev.=0.53

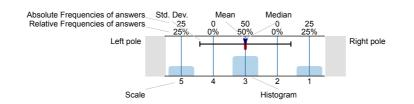
Page 2

English and Drama London/Culture/Performance (DRA114/2) No. of responses = 9 (42.86%)



Legend

Question text



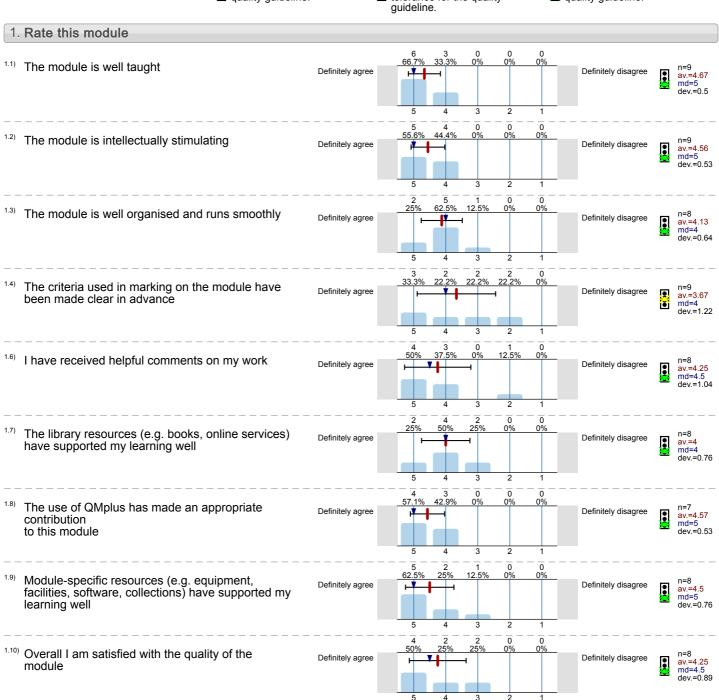
n=No. of responses av.=Mean md=Median dev.=Std. Dev. ab.=Abstention




Description of quality symbol

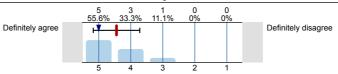
Mean value is below the quality guideline.

Mean is within the range of tolerance for the quality



n=9 av.=4.44 md=5 dev.=0.73



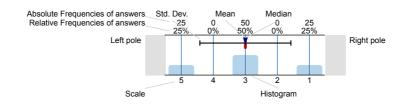


English and Drama London/Culture/Performance (DRA114/3) No. of responses = 7 (33.33%)



Legend

Question text



n=No. of responses av.=Mean md=Median dev.=Std. Dev. ab.=Abstention

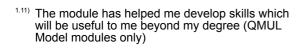


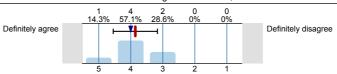
Description of quality symbol

Mean value is below the quality guideline.

Mean is within the range of tolerance for the quality








n=7 av.=3.86 md=4 dev.=0.69

English and Drama London/Culture/Performance (DRA114/4) No. of responses = 4 (19.05%)



Legend

Question text



md=Median dev.=Std. Dev. ab.=Abstention

n=No. of responses




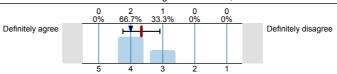
Description of quality symbol

Mean value is below the quality guideline.

Mean is within the range of tolerance for the quality guideline.







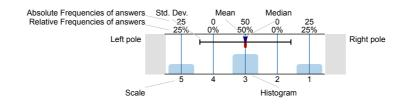
n=3 av.=3.67 md=4 dev.=0.58

English and Drama London/Culture/Performance (DRA114/5) No. of responses = 12 (57.14%)



Legend

Question text



n=No. of responses av.=Mean md=Median dev.=Std. Dev. ab.=Abstention

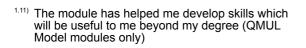


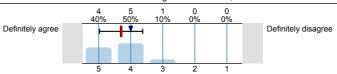
Description of quality symbol

Mean value is below the quality guideline.

Mean is within the range of tolerance for the quality







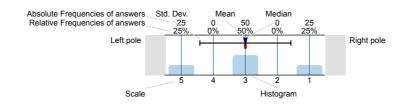
n=10 av.=4.3 md=4 dev.=0.67

English and Drama London/Culture/Performance (DRA114/6) No. of responses = 8 (38.1%)



Legend

Question text



n=No. of responses av.=Mean md=Median dev.=Std. Dev. ab.=Abstention

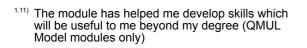



Description of quality symbol

Mean value is below the quality guideline.

Mean is within the range of tolerance for the quality








English and Drama Making Theatre (DRA116/1) No. of responses = 11 (73.33%)



Legend

Question text



n=No. of responses av.=Mean md=Median dev.=Std. Dev. ab.=Abstention




Description of quality symbol

Mean value is below the quality guideline.

Mean is within the range of tolerance for the quality








n=10 av.=4 md=5 dev.=1.63

English and Drama Making Theatre (DRA116/2) No. of responses = 13 (86.67%)



Legend

Question text



n=No. of responses av.=Mean md=Median dev.=Std. Dev. ab.=Abstention




Description of quality symbol

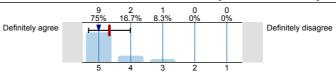
Mean value is below the quality guideline.

Mean is within the range of tolerance for the quality



n=12 av.=4.67 md=5 dev.=0.65






English and Drama Making Theatre (DRA116/3) No. of responses = 11 (73.33%)



Legend

Question text



n=No. of responses av.=Mean md=Median dev.=Std. Dev. ab.=Abstention




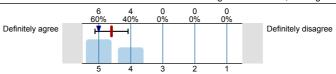
Description of quality symbol

Mean value is below the quality guideline.

Mean is within the range of tolerance for the quality







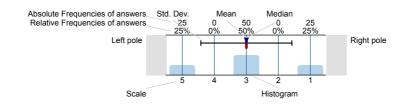
n=10 av.=4.6 md=5 dev.=0.52

English and Drama Practices (DRA117/2) No. of responses = 10 (47.62%)



Legend

Question text




n=No. of responses av.=Mean md=Median dev.=Std. Dev. ab.=Abstention

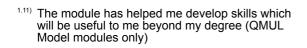


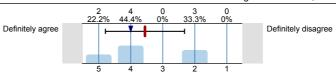
Description of quality symbol

Mean value is below the quality guideline.

Mean is within the range of tolerance for the quality guideline.








n=9 av.=3.56 md=4 dev.=1.24

English and Drama Practices (DRA117/4) No. of responses = 10 (47.62%)



Legend

Question text




n=No. of responses av.=Mean md=Median dev.=Std. Dev. ab.=Abstention

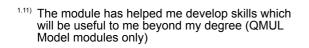


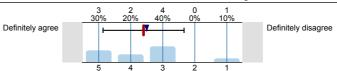
Description of quality symbol

Mean value is below the quality guideline.

Mean is within the range of tolerance for the quality








Page 2

English and Drama Practices (DRA117/5) No. of responses = 33 (157.14%)



Legend

Question text



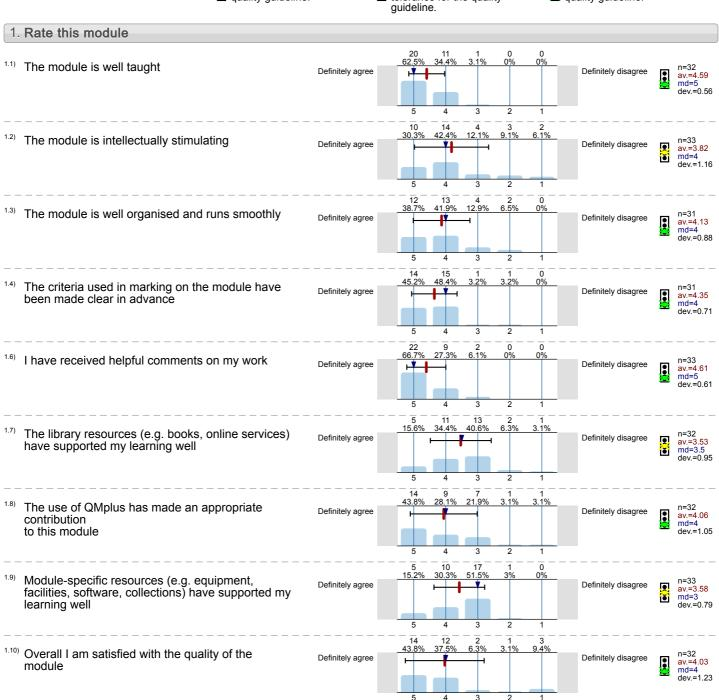
n=No. of responses av.=Mean md=Median dev.=Std. Dev. ab.=Abstention




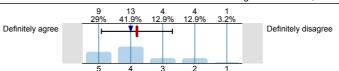
Description of quality symbol

Mean value is below the quality guideline.

Mean is within the range of tolerance for the quality







Page 2