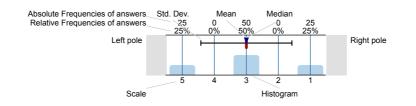
Electronic Engineering and Computer Science 21st Century Networks (ECS703P) No. of responses = 6 (60%)



Legend

Question text



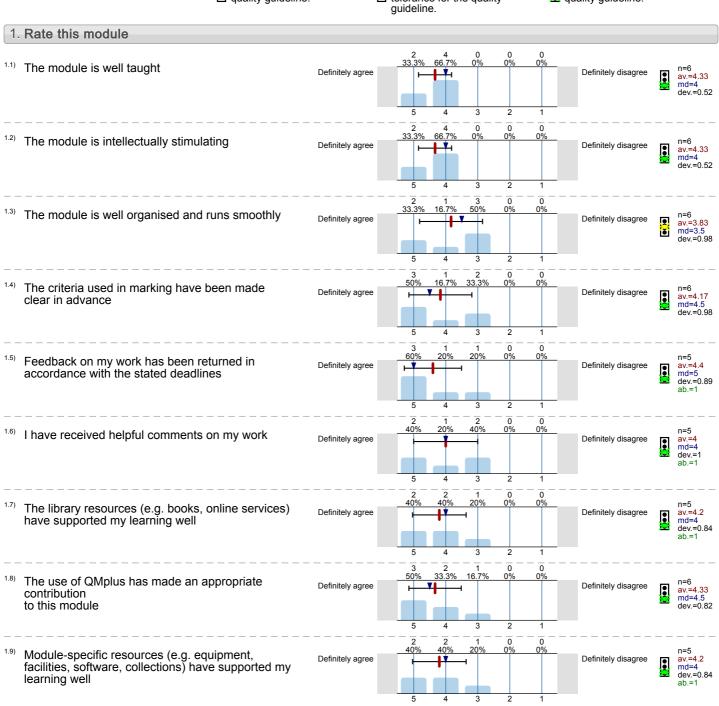
n=No. of responses av.=Mean md=Median dev.=Std. Dev. ab.=Abstention

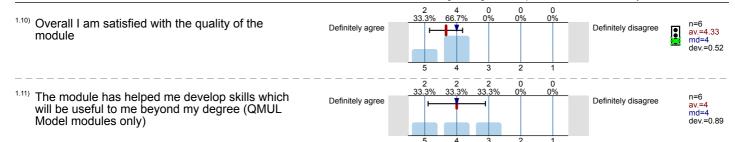


Description of quality symbol

Mean value is below the quality guideline.

Mean is within the range of tolerance for the quality



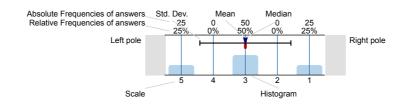


Electronic Engineering and Computer Science Applied Statistics (ECS764P) No. of responses = 42 (50.6%)



Legend

Question text



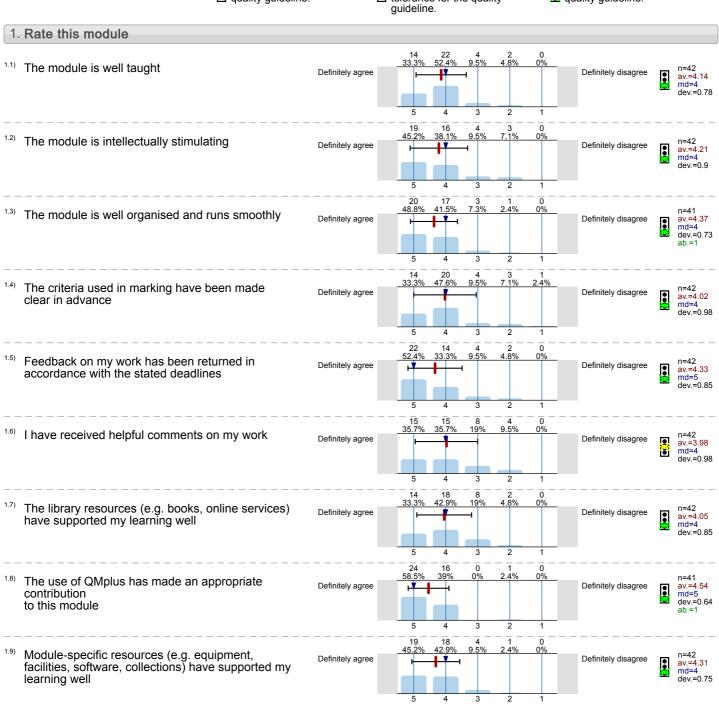
n=No. of responses av.=Mean md=Median dev.=Std. Dev. ab.=Abstention

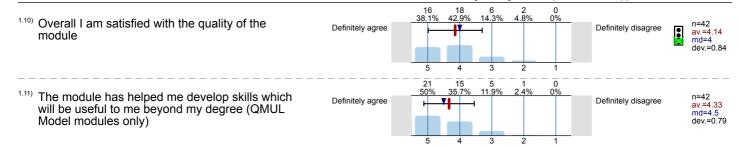


Description of quality symbol

Mean value is below the quality guideline.

Mean is within the range of tolerance for the quality





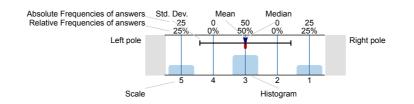
Electronic Engineering and Computer Science

Artificial Intelligence in Games (ECS7002P) Seminar Leader: Dr Diego Perez-Liebana No. of responses = 25 (59.52%)



Legend

Question text




n=No. of responses av.=Mean md=Median dev.=Std. Dev. ab.=Abstention

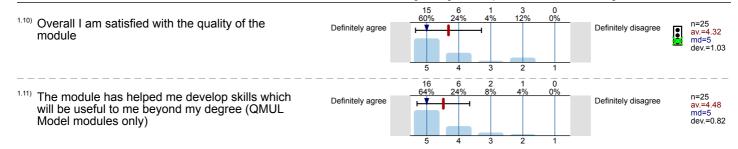


Description of quality symbol

Mean value is below the quality guideline.

Mean is within the range of tolerance for the quality



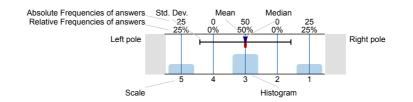


Electronic Engineering and Computer Science Big Data Processing (ECS765P) No. of responses = 46 (48.42%)



Legend

Question text



n=No. of responses av.=Mean md=Median dev.=Std. Dev. ab.=Abstention

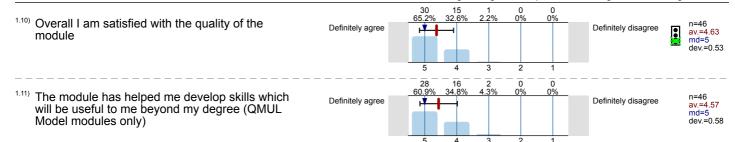


Description of quality symbol

Mean value is below the quality guideline.

Mean is within the range of tolerance for the quality



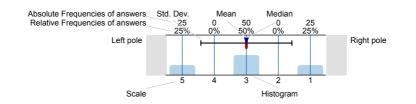


Electronic Engineering and Computer Science Computer Programming (ECS780P) No. of responses = 32 (56.14%)



Legend

Question text




n=No. of responses av.=Mean md=Median dev.=Std. Dev. ab.=Abstention

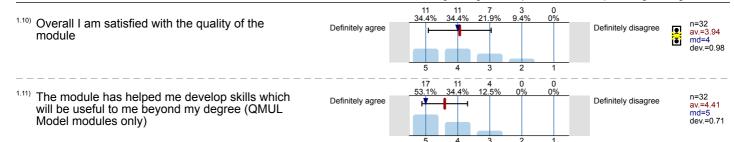


Description of quality symbol

Mean value is below the quality guideline.

Mean is within the range of tolerance for the quality






Electronic Engineering and Computer Science Control Systems (ECS788P) No. of responses = 9 (69.23%)



Legend

Question text



n=No. of responses av.=Mean md=Median dev.=Std. Dev. ab.=Abstention

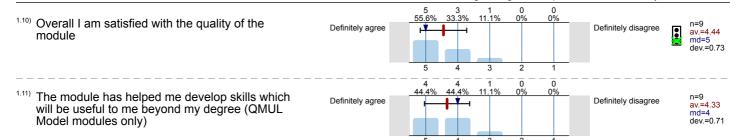


Description of quality symbol

Mean value is below the quality guideline.

Mean is within the range of tolerance for the quality






Electronic Engineering and Computer Science Data Mining (ECS766P) No. of responses = 63 (50%)



Legend

Question text




n=No. of responses av.=Mean md=Median dev.=Std. Dev. ab.=Abstention

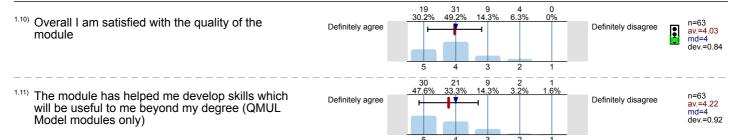


Description of quality symbol

Mean value is below the quality guideline.

Mean is within the range of tolerance for the quality






Electronic Engineering and Computer Science Database Systems (ECS740P) No. of responses = 31 (55.36%)



Legend

Question text



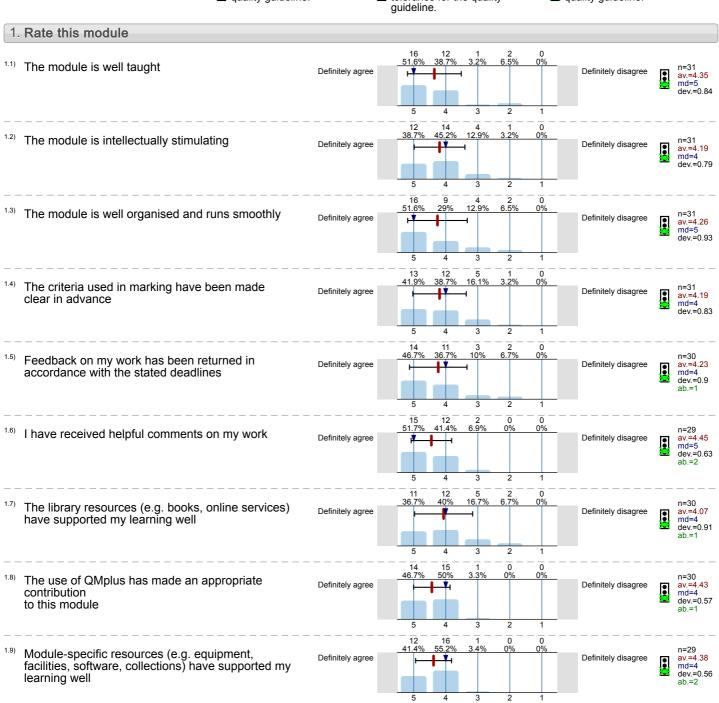
n=No. of responses av.=Mean md=Median dev.=Std. Dev. ab.=Abstention

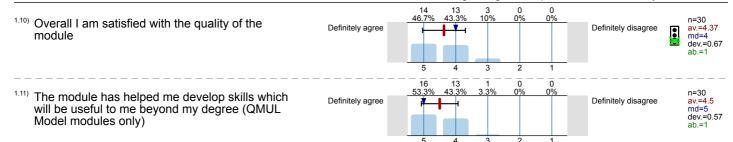


Description of quality symbol

Mean value is below the quality guideline.

Mean is within the range of tolerance for the quality






Electronic Engineering and Computer Science Design for Human Interaction (ECS712P) No. of responses = 11 (91.67%)



Legend

Question text



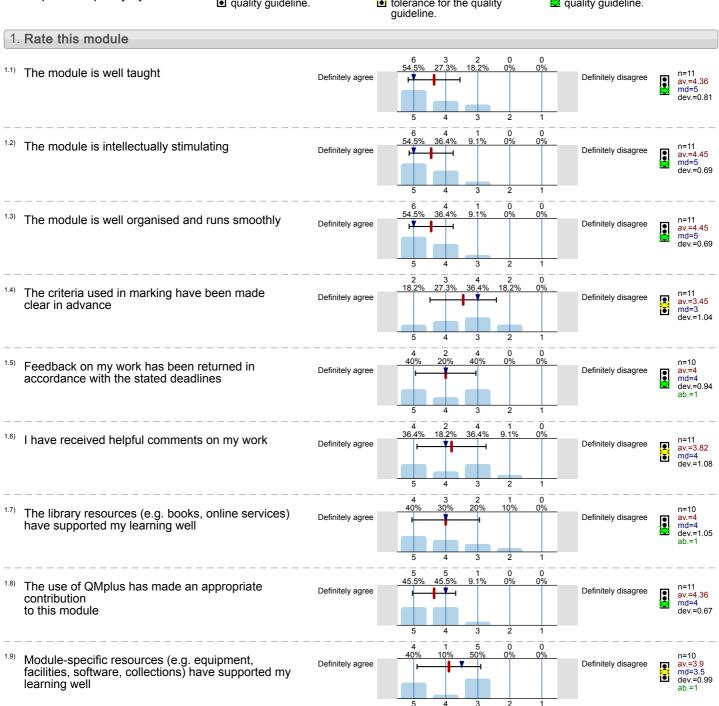
n=No. of responses av.=Mean md=Median dev.=Std. Dev. ab.=Abstention

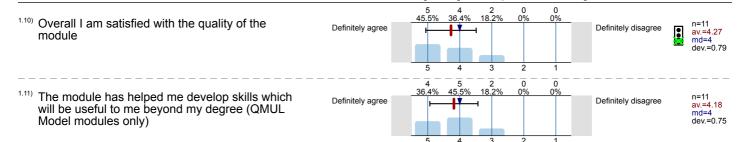


Description of quality symbol

Mean value is below the quality guideline.

Mean is within the range of tolerance for the quality






Electronic Engineering and Computer Science Electronic Sensing (ECS700P) No. of responses = 8 (61.54%)



Legend

Question text




n=No. of responses av.=Mean md=Median dev.=Std. Dev. ab.=Abstention

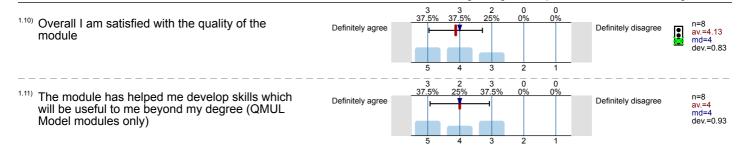


Description of quality symbol

Mean value is below the quality guideline.

Mean is within the range of tolerance for the quality



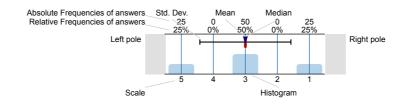


Electronic Engineering and Computer Science Embedded Systems (ECS714P) No. of responses = 8 (53.33%)



Legend

Question text




n=No. of responses av.=Mean md=Median dev.=Std. Dev. ab.=Abstention

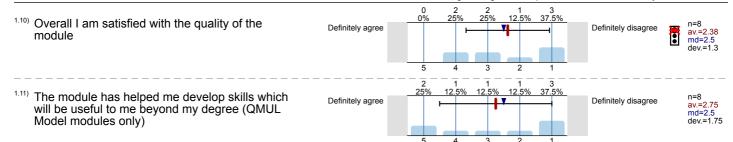


Description of quality symbol

Mean value is below the quality guideline.

Mean is within the range of tolerance for the quality guideline.






Electronic Engineering and Computer Science Enabling Communication Technologies for IoT (ECS783P) No. of responses = 8 (72.73%)





Question text



n=No. of responses av.=Mean md=Median dev.=Std. Dev. ab.=Abstention

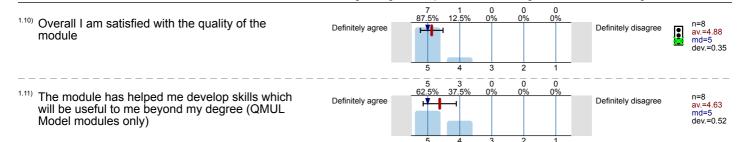


Description of quality symbol

Mean value is below the quality guideline.

Mean is within the range of tolerance for the quality






Electronic Engineering and Computer Science Functional Programming (ECS713P) No. of responses = 22 (46.81%)



Legend

Question text




n=No. of responses av.=Mean md=Median dev.=Std. Dev. ab.=Abstention

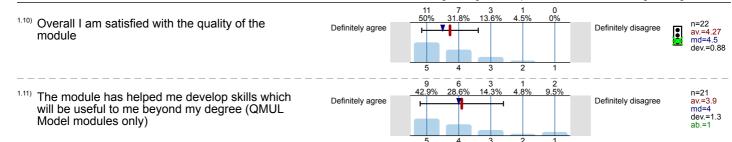


Description of quality symbol

Mean value is below the quality guideline.

Mean is within the range of tolerance for the quality quideline






Electronic Engineering and Computer Science Fundamentals of DSP (ECS707P) No. of responses = 7 (36.84%)



Legend

Question text




n=No. of responses av.=Mean md=Median dev.=Std. Dev. ab.=Abstention

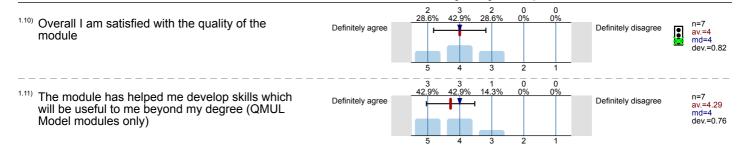


Description of quality symbol

Mean value is below the quality guideline.

Mean is within the range of tolerance for the quality quideline






Electronic Engineering and Computer Science Information Systems (ECS718P) No. of responses = 30 (52.63%)



Legend

Question text




n=No. of responses av.=Mean md=Median dev.=Std. Dev. ab.=Abstention

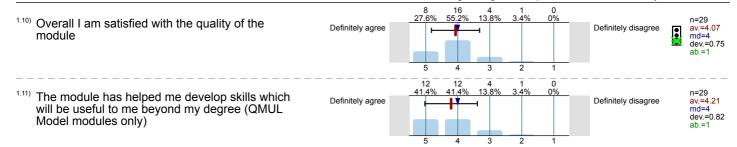


Description of quality symbol

Mean value is below the quality guideline.

Mean is within the range of tolerance for the quality quideline






Electronic Engineering and Computer Science Interactive Digital Multimedia Techniques (ECS742P) No. of responses = 18 (72%)



Legend

Question text




n=No. of responses av.=Mean md=Median dev.=Std. Dev. ab.=Abstention

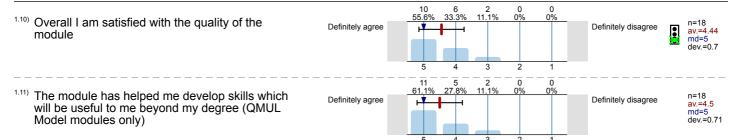


Description of quality symbol

Mean value is below the quality guideline.

Mean is within the range of tolerance for the quality



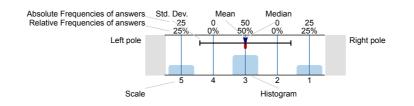


Electronic Engineering and Computer Science Introduction to Computer Vision (ECS709P) No. of responses = 21 (67.74%)



Legend

Question text




n=No. of responses av.=Mean md=Median dev.=Std. Dev. ab.=Abstention

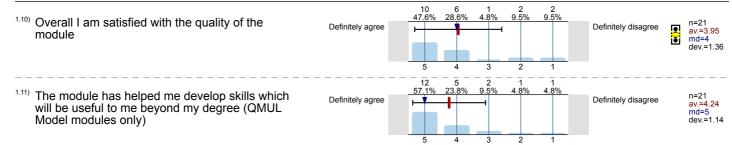


Description of quality symbol

Mean value is below the quality guideline.

Mean is within the range of tolerance for the quality quideline






Electronic Engineering and Computer Science Introduction to IOT (ECS782P) No. of responses = 9 (81.82%)



Legend

Question text




n=No. of responses av.=Mean md=Median dev.=Std. Dev. ab.=Abstention

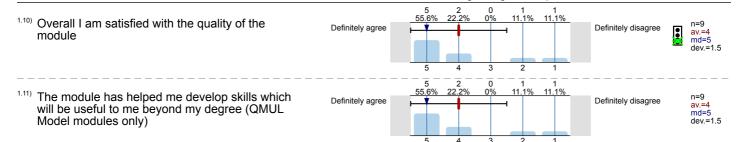


Description of quality symbol

Mean value is below the quality guideline.

Mean is within the range of tolerance for the quality






Electronic Engineering and Computer Science Introduction to Object-Oriented Programming (ECS793P) No. of responses = 9 (37.5%)





Question text



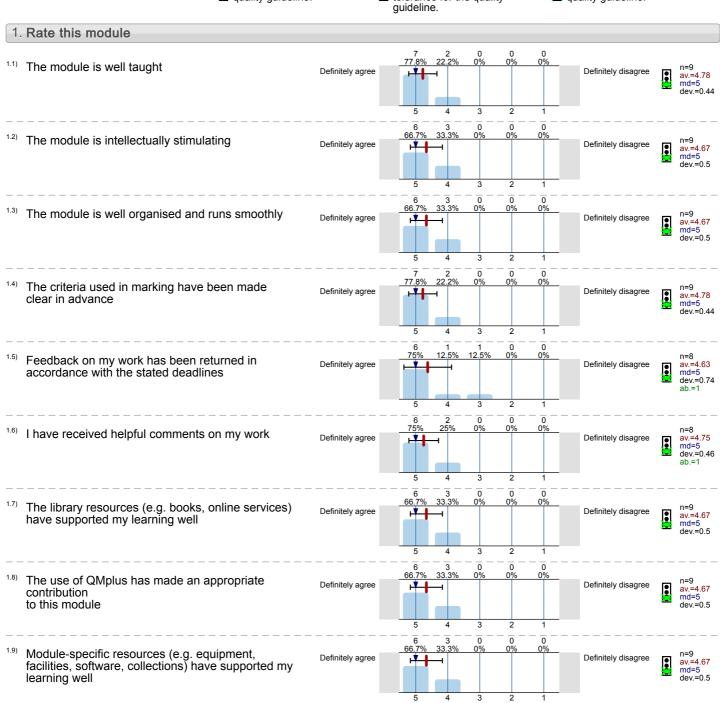
n=No. of responses av.=Mean md=Median dev.=Std. Dev. ab.=Abstention

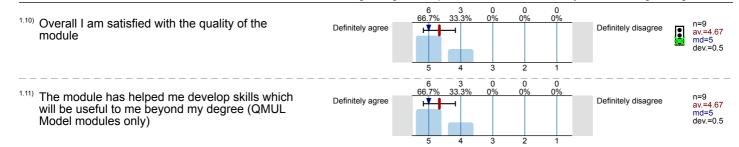


Description of quality symbol

Mean value is below the quality guideline.

Mean is within the range of tolerance for the quality






Electronic Engineering and Computer Science Machine Learning (ECS708P) No. of responses = 80 (51.61%)



Legend

Question text




n=No. of responses av.=Mean md=Median dev.=Std. Dev. ab.=Abstention

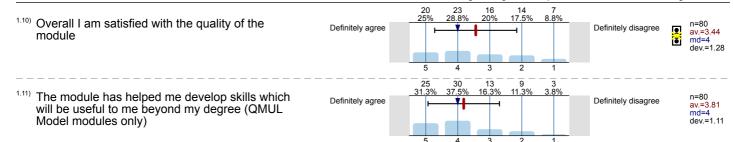


Description of quality symbol

Mean value is below the quality guideline.

Mean is within the range of tolerance for the quality






Electronic Engineering and Computer Science

Mobile and WLAN Technologies (ECS702P) No. of responses = 3 (50%)



Legend

Question text



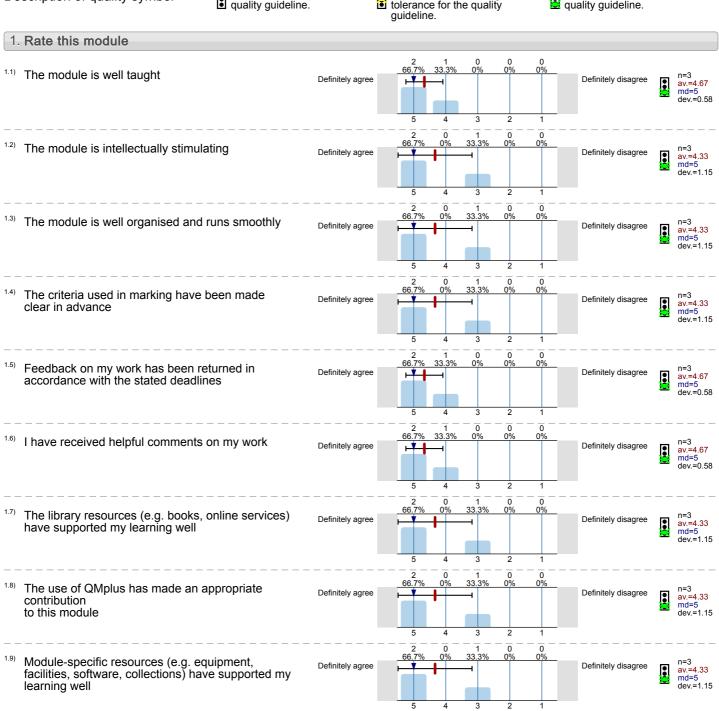
n=No. of responses md=Median dev.=Std. Dev. ab.=Abstention

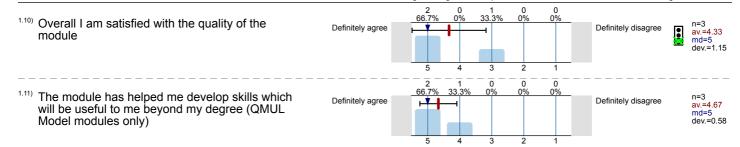


Description of quality symbol

Mean value is below the Mean value is ac quality guideline.

Mean is within the range of tolerance for the quality






Electronic Engineering and Computer Science Music Perception and Cognition (ECS741P) No. of responses = 8 (47.06%)



Legend

Question text




n=No. of responses av.=Mean md=Median dev.=Std. Dev. ab.=Abstention

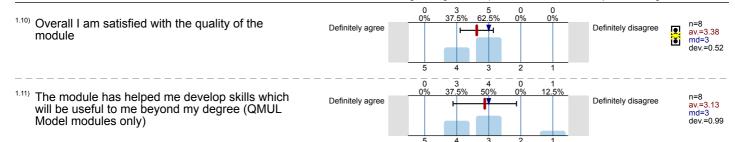


Description of quality symbol

Mean value is below the quality guideline.

Mean is within the range of tolerance for the quality






Electronic Engineering and Computer Science Natural Language Processing (ECS763P) No. of responses = 12 (44.44%)



Legend

Question text



n=No. of responses av.=Mean md=Median dev.=Std. Dev. ab.=Abstention



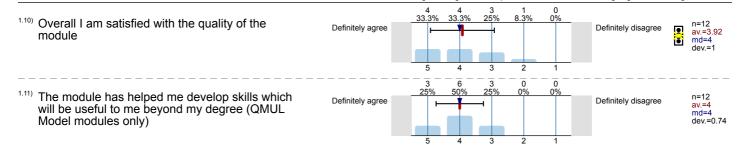
Description of quality symbol

Mean value is below the quality guideline.

Mean is within the range of tolerance for the quality

Mean value is within the quality guideline.

guideline. 1. Rate this module 4 33.3% 1.1) The module is well taught n=12 av.=3.67 md=4 dev.=0.89 Definitely agree Definitely disagree • Õ 41.7% 16.7% 41.7% The module is intellectually stimulating Definitely agree Definitely disagree av.=4.25 md=4 dev.=0.75 16.7% 41.7% ^{1.3)} The module is well organised and runs smoothly Definitely agree Definitely disagree av.=3.42 md=3 dev.=1.24 ĕ 33.3% 8.3% n=12 av.=3.5 md=3.5 dev.=1.24 The criteria used in marking have been made Definitely agree Definitely disagree . clear in advance ĕ 5 1.5) Feedback on my work has been returned in accordance with the stated deadlines n=12 Definitely agree Definitely disagree av.=3.67 md=4 dev.=1.3 0 ^{1.6)} I have received helpful comments on my work n=12 av.=4.17 md=4 dev.=0.83 Definitely agree Definitely disagree 0 50% The library resources (e.g. books, online services) n=12 av.=3.75 md=3.5 dev.=0.87 Definitely agree Definitely disagree have supported my learning well The use of QMplus has made an appropriate n=12 av.=4.25 md=4.5 Definitely agree Definitely disagree contribution to this module Module-specific resources (e.g. equipment, n=12 av.=3.92 md=4 dev.=0.79 Definitely agree Definitely disagree • facilities, software, collections) have supported my ĕ learning well




Electronic Engineering and Computer Science Power Electronics (ECS720P) No. of responses = 10 (62.5%)



Legend

Question text




n=No. of responses av.=Mean md=Median dev.=Std. Dev. ab.=Abstention

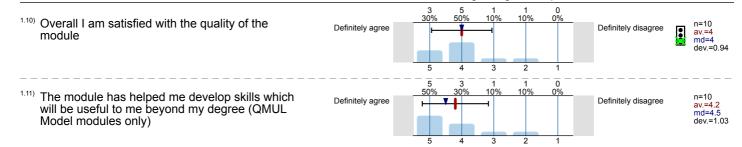


Description of quality symbol

Mean value is below the quality guideline.

Mean is within the range of tolerance for the quality






Electronic Engineering and Computer Science Program Specifications (ECS715P) No. of responses = 6 (66.67%)



Legend

Question text



n=No. of responses av.=Mean md=Median dev.=Std. Dev. ab.=Abstention

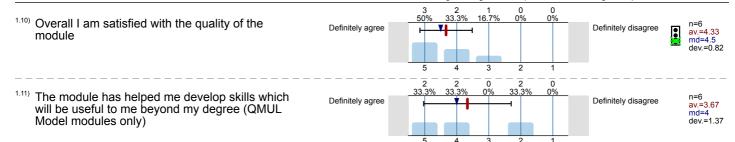


Description of quality symbol

Mean value is below the quality guideline.

Mean is within the range of tolerance for the quality guideline.



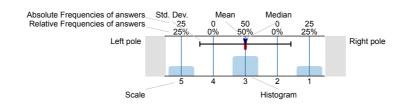


Electronic Engineering and Computer Science Semi-structured Data and Advanced Data Modelling (ECS789P) No. of responses = 23 (39.66%)





Question text




n=No. of responses av.=Mean md=Median dev.=Std. Dev. ab.=Abstention

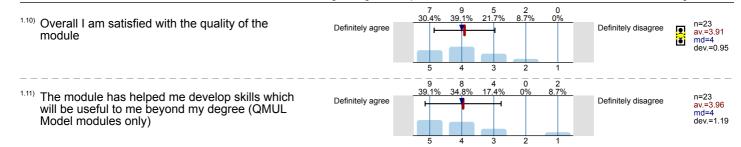


Description of quality symbol

Mean value is below the quality guideline.

Mean is within the range of tolerance for the quality






Electronic Engineering and Computer Science Software and Network Services Design (ECS705P) No. of responses = 8 (57.14%)



Legend

Question text




n=No. of responses av.=Mean md=Median dev.=Std. Dev. ab.=Abstention

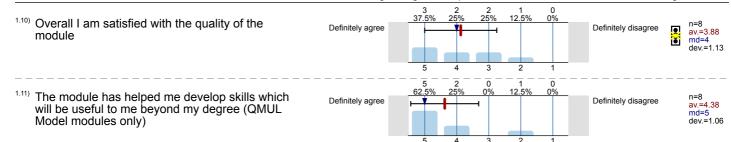


Description of quality symbol

Mean value is below the quality guideline.

Mean is within the range of tolerance for the quality






Electronic Engineering and Computer Science Sound Recording and Production Techniques (ECS749P) No. of responses = 17 (70.83%)



Legend

Question text



n=No. of responses av.=Mean md=Median dev.=Std. Dev. ab.=Abstention



Description of quality symbol

Mean value is below the quality guideline.

Mean is within the range of tolerance for the quality guideline.

