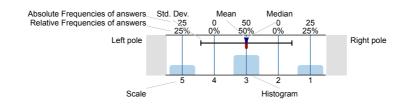
School of Mathematical Sciences Data Analytics (MTH781P) No. of responses = 19 (67.86%)



Legend

Question text




n=No. of responses av.=Mean md=Median dev.=Std. Dev. ab.=Abstention

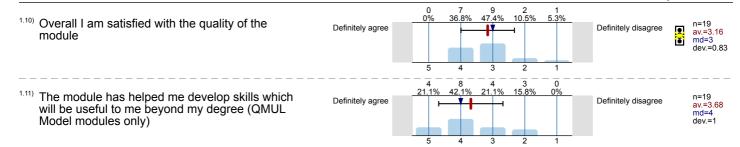


Description of quality symbol

Mean value is below the quality guideline.

Mean is within the range of tolerance for the quality guideline.



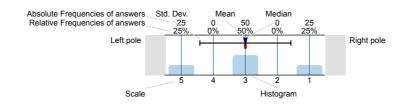


School of Mathematical Sciences Dynamical Systems (MTH744P) No. of responses = 6 (60%)



Legend

Question text




n=No. of responses av.=Mean md=Median dev.=Std. Dev. ab.=Abstention

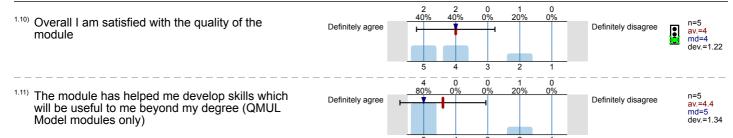


Description of quality symbol

Mean value is below the quality guideline.

Mean is within the range of tolerance for the quality guideline.



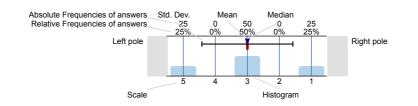


School of Mathematical Sciences Foundations of Mathematical Modelling in Finance (MTH771P) No. of responses = 22 (78.57%)



Legend

Question text



md=Median dev.=Std. Dev. ab.=Abstention

Quality index

n=No. of responses

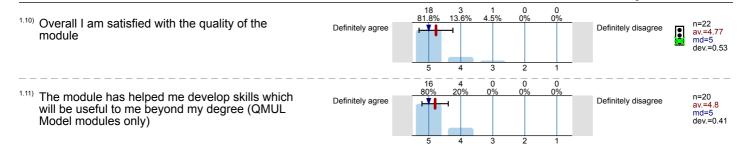
Description of quality symbol

Mean value is below the quality guideline.

Mean is within the range of tolerance for the quality quideline

Mean value is within the quality guideline.

guideline. 1. Rate this module 20 90.9% 0% 1.1) The module is well taught n=22 av.=4.91 md=5 Definitely agree Definitely disagree dev.=0.29 0 68.2% 31.8% The module is intellectually stimulating n=22 av.=4.68 md=5 dev.=0.48 Definitely agree Definitely disagree 18 85.7% 14 ^{1.3)} The module is well organised and runs smoothly n=21 av.=4.86 md=5 Definitely agree Definitely disagree -4 dev.=0.36 16 22.7% 72.7% n=22 av.=4.68 md=5 dev.=0.57 The criteria used in marking have been clear in Definitely agree Definitely disagree advance 19 86.4% n 0 n 1.5) Feedback on my work has been returned in accordance with the stated deadlines n=22 Definitely agree av.=4.86 md=5 dev.=0.35 Definitely disagree 77.3% 18.2% ^{1.6)} I have received helpful comments on my work n=22 av.=4.73 md=5 Definitely agree Definitely disagree dev.=0.55 3 13.6% 50% 27.3% The library resources (e.g. books, online services) n=22 av.=4 md=4.5 dev.=1.2 Definitely agree Definitely disagree have supported my learning well 15 n=21 av.=4.67 md=5 The use of QMplus has made an appropriate Definitely agree **, V** Definitely disagree contribution to this module dev.=0.58 65% Module-specific resources (e.g. equipment, n=20 av.=4.35 md=5 dev.=0.99 Definitely agree Definitely disagree facilities, software, collections) have supported my learning well

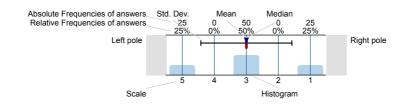


School of Mathematical Sciences Graphs and Networks (MTH750P) No. of responses = 13 (86.67%)



Legend

Question text




n=No. of responses av.=Mean md=Median dev.=Std. Dev. ab.=Abstention

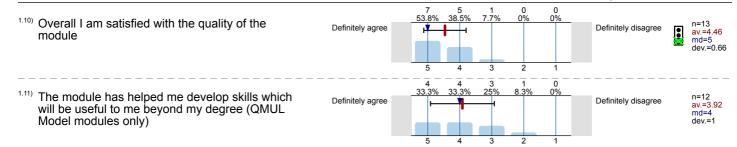


Description of quality symbol

Mean value is below the quality guideline.

Mean is within the range of tolerance for the quality guideline.






School of Mathematical Sciences Group Theory (MTHM024) No. of responses = 5 (83.33%)



Legend

Question text




n=No. of responses av.=Mean md=Median dev.=Std. Dev. ab.=Abstention

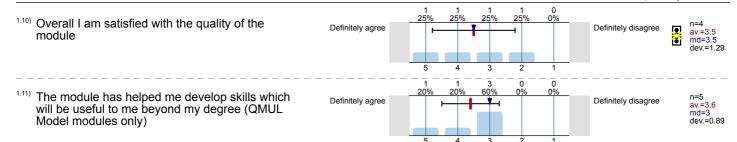


Description of quality symbol

Mean value is below the quality guideline.

Mean is within the range of tolerance for the quality






School of Mathematical Sciences Programming for Business Analytics (MTH785P) No. of responses = 23 (82.14%)



Legend

Question text



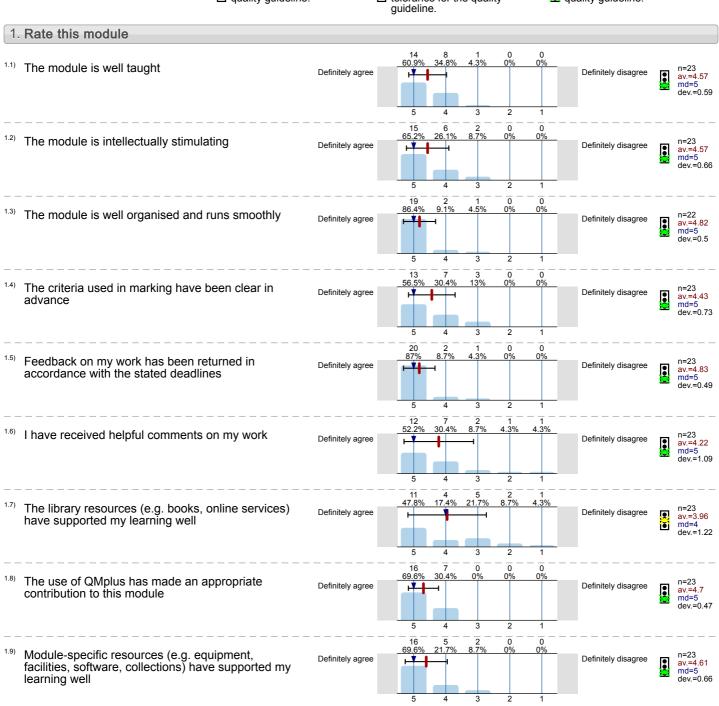
n=No. of responses av.=Mean md=Median dev.=Std. Dev. ab.=Abstention

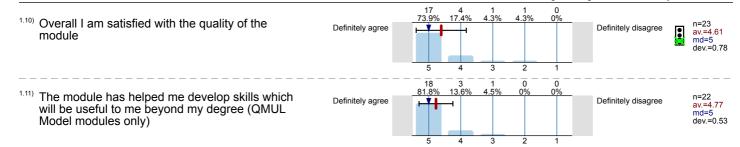


Description of quality symbol

Mean value is below the quality guideline.

Mean is within the range of tolerance for the quality



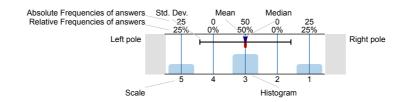


School of Mathematical Sciences Programming in C++ for Finance (MTH790P) No. of responses = 17 (73.91%)



Legend

Question text



n=No. of responses av.=Mean md=Median dev.=Std. Dev. ab.=Abstention

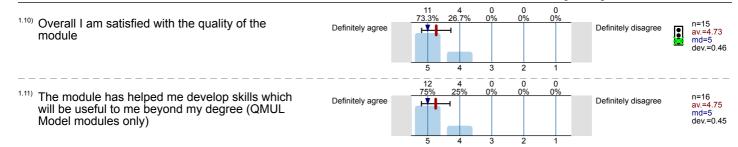


Description of quality symbol

Mean value is below the quality guideline.

Mean is within the range of tolerance for the quality






School of Mathematical Sciences Research Methods in Mathematical Sciences (MTH700P) No. of responses = 12 (54.55%)





Question text



n=No. of responses av.=Mean md=Median dev.=Std. Dev. ab.=Abstention

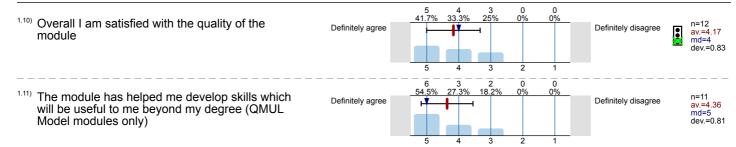


Description of quality symbol

Mean value is below the quality guideline.

Mean is within the range of tolerance for the quality quideline



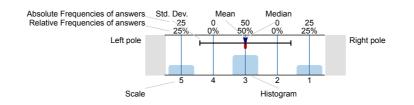


School of Mathematical Sciences Topics in Probability and Stochastic Processes (MTH712P) No. of responses = 9 (90%)



Legend

Question text



n=No. of responses av.=Mean md=Median dev.=Std. Dev. ab.=Abstention

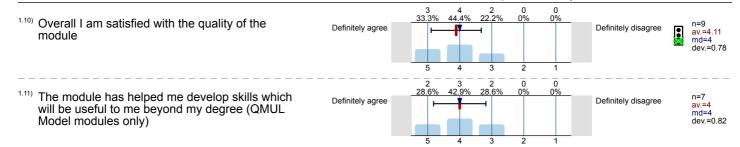


Description of quality symbol

Mean value is below the quality guideline.

Mean is within the range of tolerance for the quality



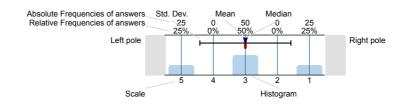


School of Mathematical Sciences Topics in Scientific Computing (MTH739P) No. of responses = 11 (52.38%)



Legend

Question text



n=No. of responses av.=Mean md=Median dev.=Std. Dev. ab.=Abstention



Description of quality symbol

Mean value is below the quality guideline.

Mean is within the range of tolerance for the quality



