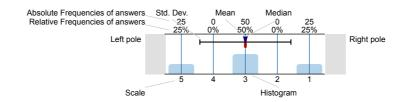
School of Business and Management Business Law (BUS205)

No. of responses = 58 (31.35%)



Legend

Question text



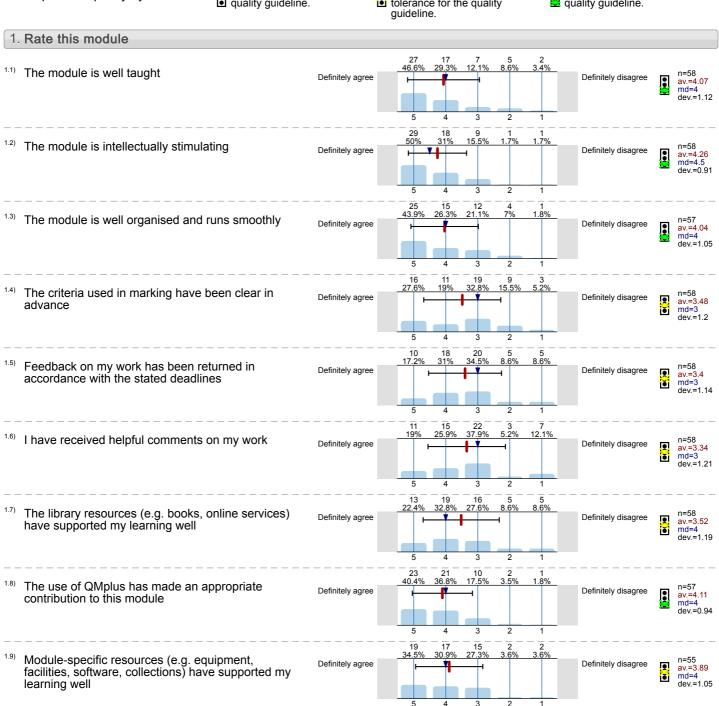
n=No. of responses av.=Mean md=Median dev.=Std. Dev. ab.=Abstention

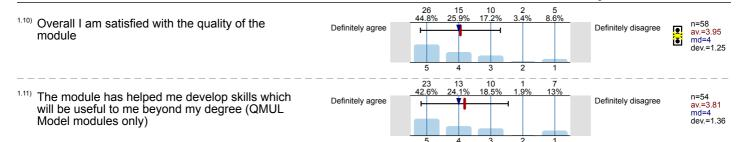


Description of quality symbol

Mean value is below the quality guideline.

Mean is within the range of tolerance for the quality





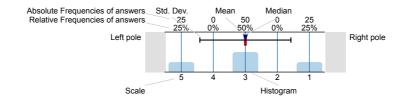
School of Business and Management Corporate Financial Reporting (BUS241)

No. of responses = 14 (41.18%)



Legend

Question text




n=No. of responses av.=Mean md=Median dev.=Std. Dev. ab.=Abstention

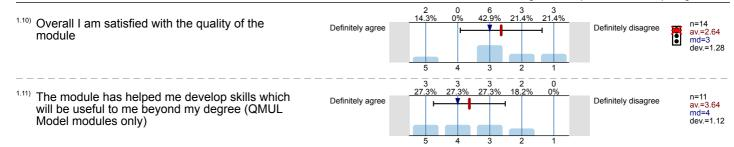


Description of quality symbol

Mean value is below the quality guideline.

Mean is within the range of tolerance for the quality





School of Business and Management Entrepreneurial Learning (BUS230)

No. of responses = 58 (40.56%)



Legend

Question text




n=No. of responses av.=Mean md=Median dev.=Std. Dev. ab.=Abstention

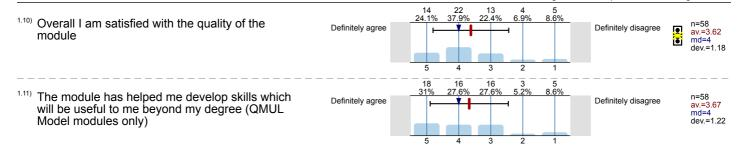


Description of quality symbol

Mean value is below the quality guideline.

Mean is within the range of tolerance for the quality





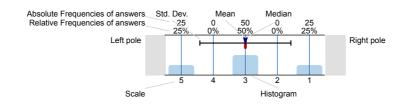
School of Business and Management Ethics and Business (BUS212)

No. of responses = 44 (32.59%)



Legend

Question text



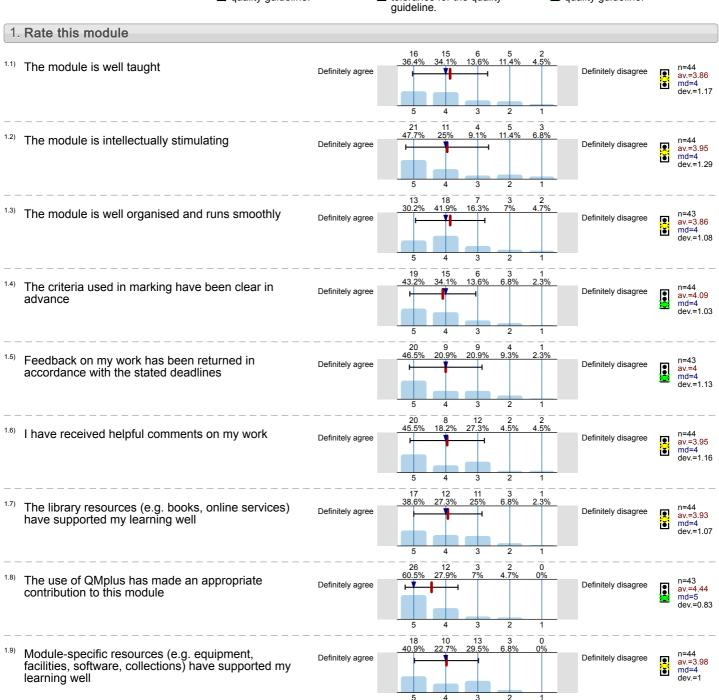
n=No. of responses av.=Mean md=Median dev.=Std. Dev. ab.=Abstention

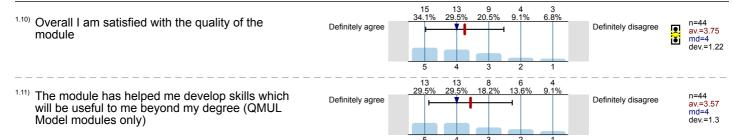


Description of quality symbol

Mean value is below the quality guideline.

Mean is within the range of tolerance for the quality





School of Business and Management Evidence-Based Management (BUS242)

No. of responses = 21 (23.33%)



Legend

Question text



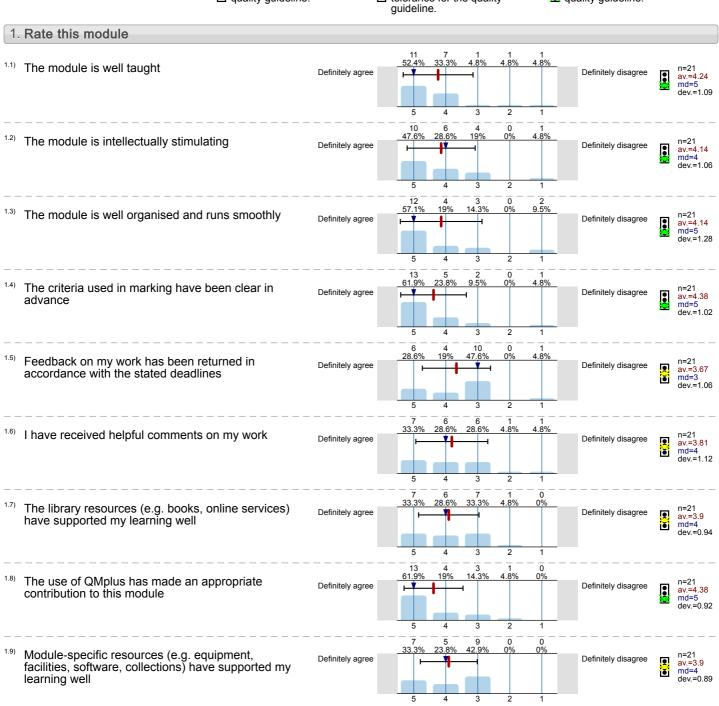
n=No. of responses av.=Mean md=Median dev.=Std. Dev. ab.=Abstention

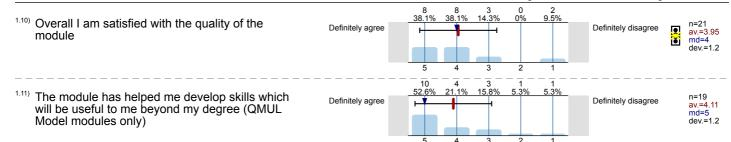


Description of quality symbol

Mean value is below the quality guideline.

Mean is within the range of tolerance for the quality





School of Business and Management

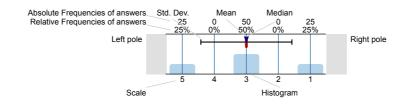
Financial Institutions (BUS201)

No. of responses = 35 (38.89%)



Legend

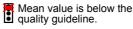
Question text



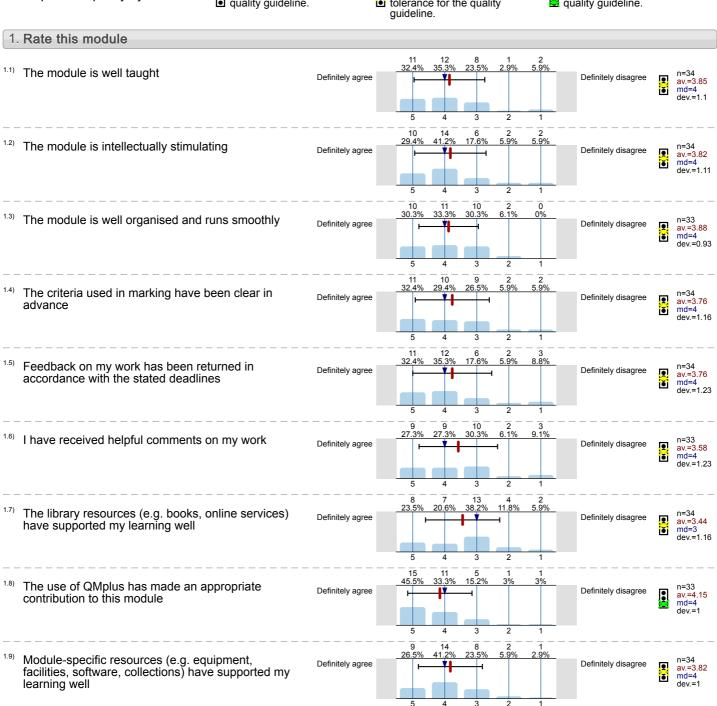
n=No. of responses av.=Mean md=Median dev.=Std. Dev. ab.=Abstention

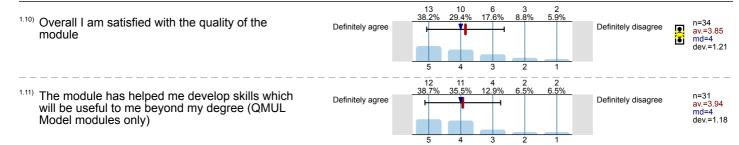


Description of quality symbol



Mean is within the range of tolerance for the quality quideline






School of Business and Management International Corporate Reporting (BUS224)

No. of responses = 30 (25%)



Legend

Question text



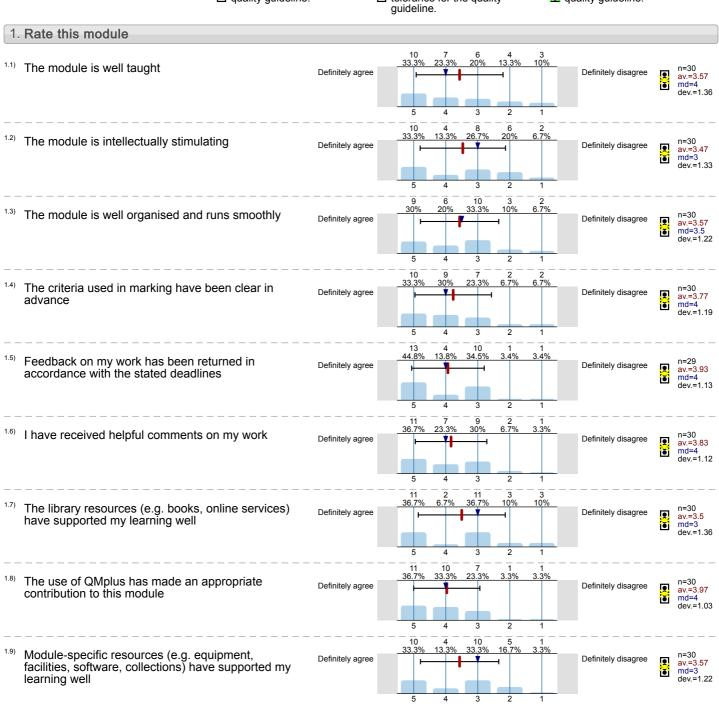
n=No. of responses av.=Mean md=Median dev.=Std. Dev. ab.=Abstention

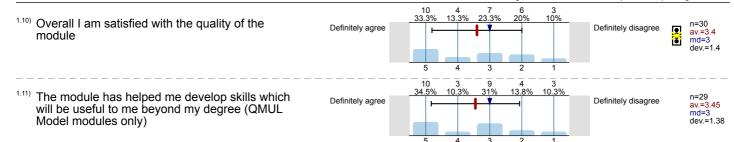


Description of quality symbol

Mean value is below the quality guideline.

Mean is within the range of tolerance for the quality





School of Business and Management

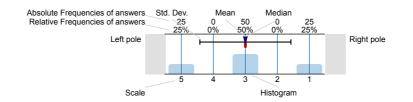
Management Accounting for Decision Making (BUS239)

No. of responses = 35 (29.17%)



Legend

Question text



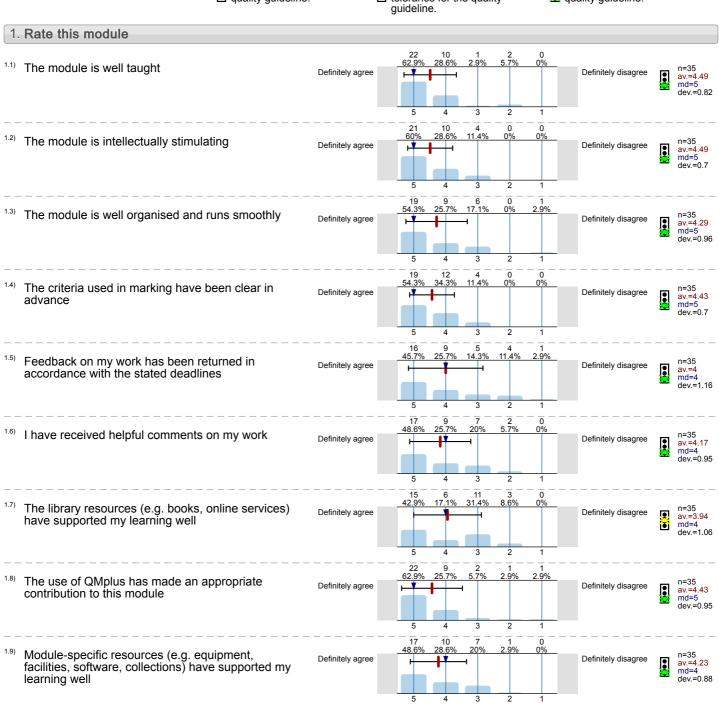
n=No. of responses av.=Mean md=Median dev.=Std. Dev. ab.=Abstention

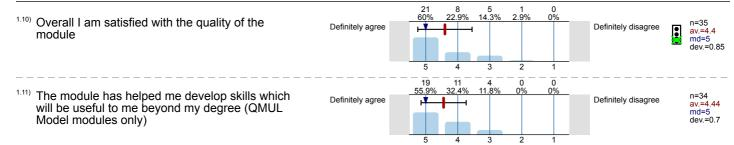


Description of quality symbol

Mean value is below the quality guideline.

Mean is within the range of tolerance for the quality quideline





School of Business and Management

Microeconomics for Managers (BUS208)

No. of responses = 43 (36.75%)



Legend

Question text




n=No. of responses av.=Mean md=Median dev.=Std. Dev. ab.=Abstention

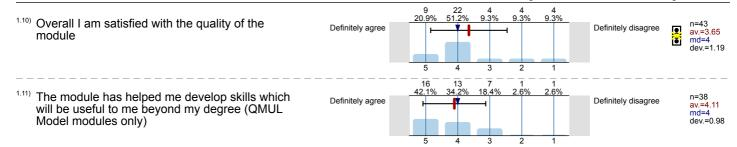


Description of quality symbol

Mean value is below the quality guideline.

Mean is within the range of tolerance for the quality





School of Business and Management Operations Management (BUS002)

No. of responses = 78 (34.51%)



Legend

Question text



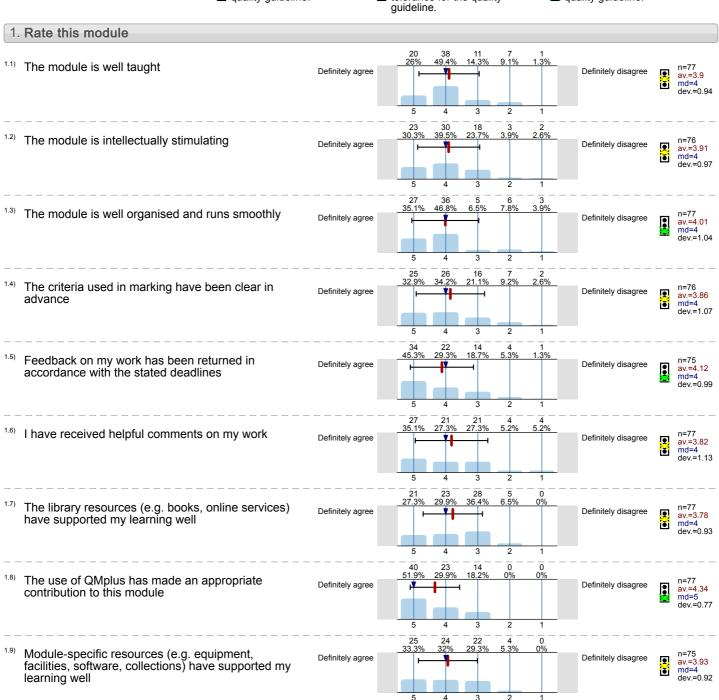
n=No. of responses av.=Mean md=Median dev.=Std. Dev. ab.=Abstention

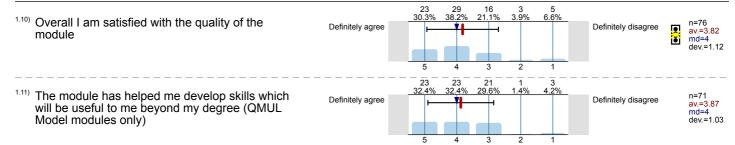


Description of quality symbol

Mean value is below the quality guideline.

Mean is within the range of tolerance for the quality





School of Business and Management Persuasive Strategies in Marketing (BUS220)

No. of responses = 6 (40%)



Legend

Question text



n=No. of responses av.=Mean md=Median dev.=Std. Dev. ab.=Abstention

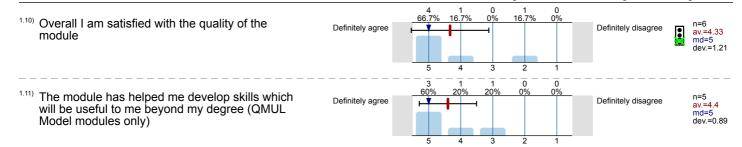


Description of quality symbol

Mean value is below the quality guideline.

Mean is within the range of tolerance for the quality





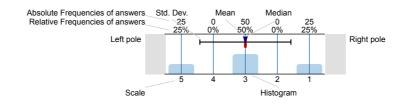
School of Business and Management Research Methodology (BUS007)

No. of responses = 25 (25%)



Legend

Question text



n=No. of responses av.=Mean md=Median dev.=Std. Dev. ab.=Abstention

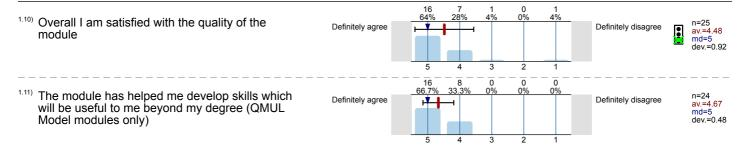


Description of quality symbol

Mean value is below the quality guideline.

Mean is within the range of tolerance for the quality





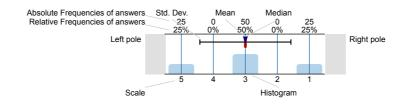
School of Business and Management Services Marketing (BUS240)

No. of responses = 12 (21.43%)



Legend

Question text



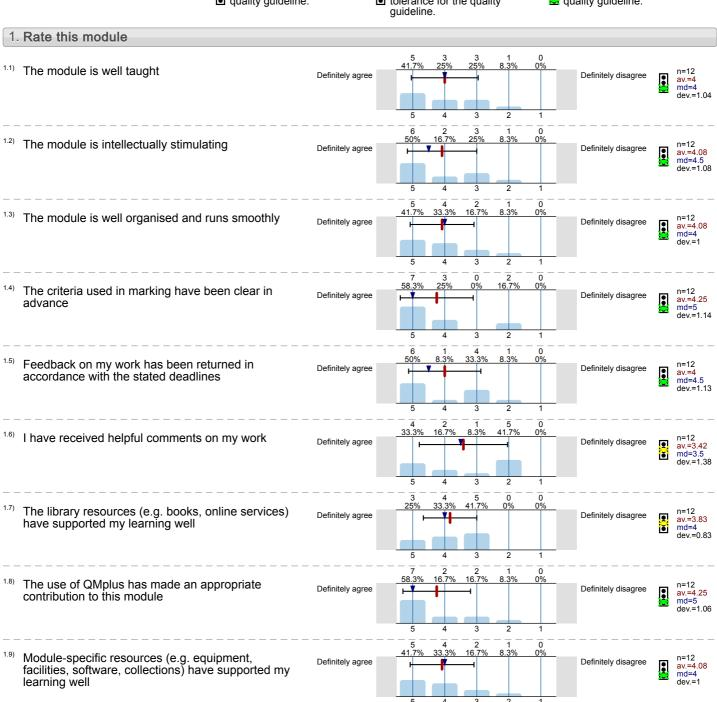
n=No. of responses av.=Mean md=Median dev.=Std. Dev. ab.=Abstention

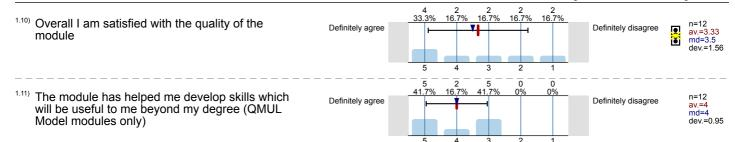


Description of quality symbol

Mean value is below the quality guideline.

Mean is within the range of tolerance for the quality





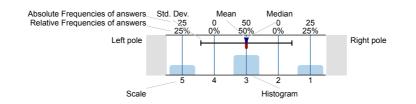
School of Business and Management Strategic Marketing (BUS226)

No. of responses = 16 (29.09%)



Legend

Question text




n=No. of responses av.=Mean md=Median dev.=Std. Dev. ab.=Abstention

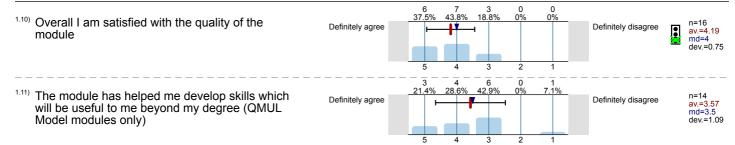


Description of quality symbol

Mean value is below the quality guideline.

Mean is within the range of tolerance for the quality guideline.






School of Business and Management Strategy (BUS204)

No. of responses = 84 (37.84%)



Legend

Question text



n=No. of responses av.=Mean md=Median dev.=Std. Dev. ab.=Abstention



Description of quality symbol

Mean value is below the quality guideline.

Mean is within the range of tolerance for the quality quideline

