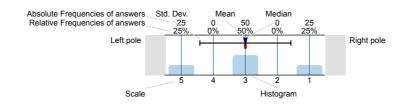
School of Business and Management Accounting for Business Models (BUSM070)

No. of responses = 13 (54.17%)



Legend

Question text



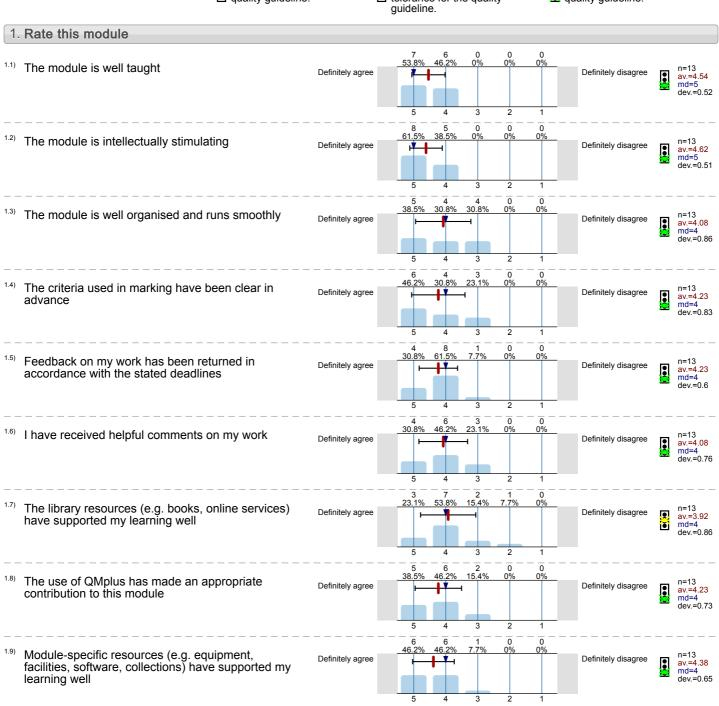
n=No. of responses av.=Mean md=Median dev.=Std. Dev. ab.=Abstention

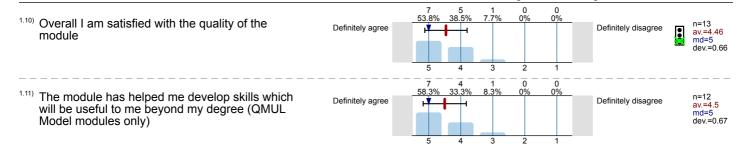


Description of quality symbol

Mean value is below the quality guideline.

Mean is within the range of tolerance for the quality






School of Business and Management Comparative Employment Relations (BUSM016)

No. of responses = 28 (54.9%)



Legend

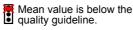
Question text




n=No. of responses av.=Mean md=Median dev.=Std. Dev. ab.=Abstention

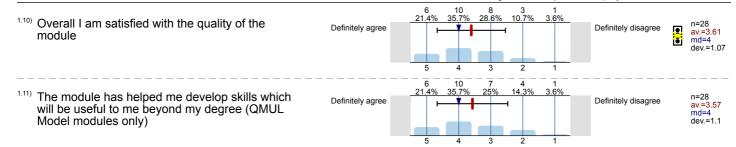


Description of quality symbol



Mean is within the range of tolerance for the quality quideline





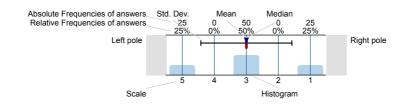
School of Business and Management Corporate Finance for Managers (BUSM030)

No. of responses = 12 (46.15%)



Legend

Question text




n=No. of responses av.=Mean md=Median dev.=Std. Dev. ab.=Abstention

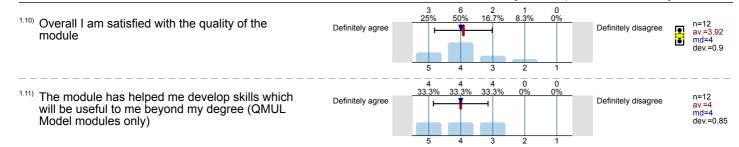


Description of quality symbol

Mean value is below the quality guideline.

Mean is within the range of tolerance for the quality






School of Business and Management Corporate Reporting (BUSM113)

No. of responses = 14 (58.33%)



Legend

Question text



n=No. of responses av.=Mean md=Median dev.=Std. Dev. ab.=Abstention

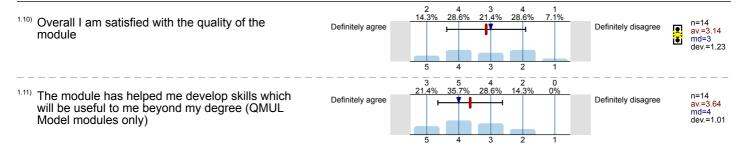


Description of quality symbol

Mean value is below the quality guideline.

Mean is within the range of tolerance for the quality





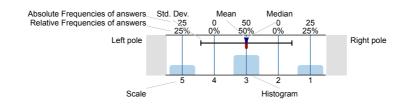
School of Business and Management Digital Marketing (BUSM099)

No. of responses = 22 (13.58%)



Legend


Question text



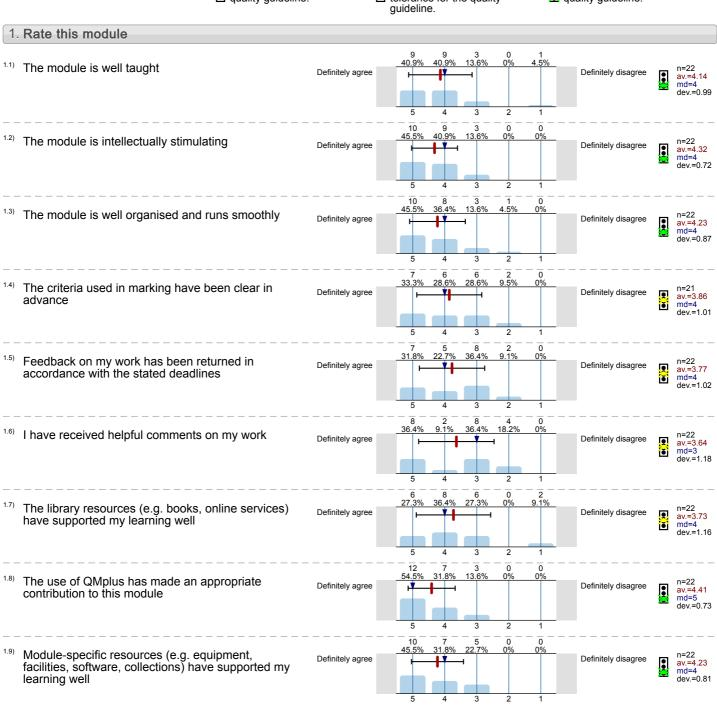
n=No. of responses av.=Mean md=Median dev.=Std. Dev. ab.=Abstention

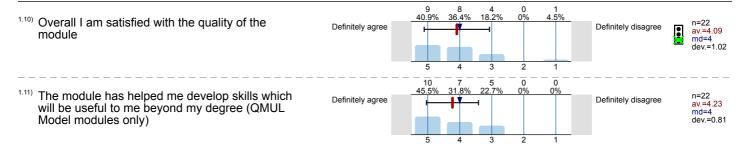


Description of quality symbol



Mean is within the range of tolerance for the quality quideline





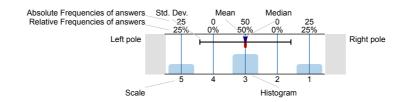
Financial Analysis and Management Accounting (BUSM107)

No. of responses = 52 (44.83%)



Legend

Question text



n=No. of responses av.=Mean md=Median dev.=Std. Dev. ab.=Abstention

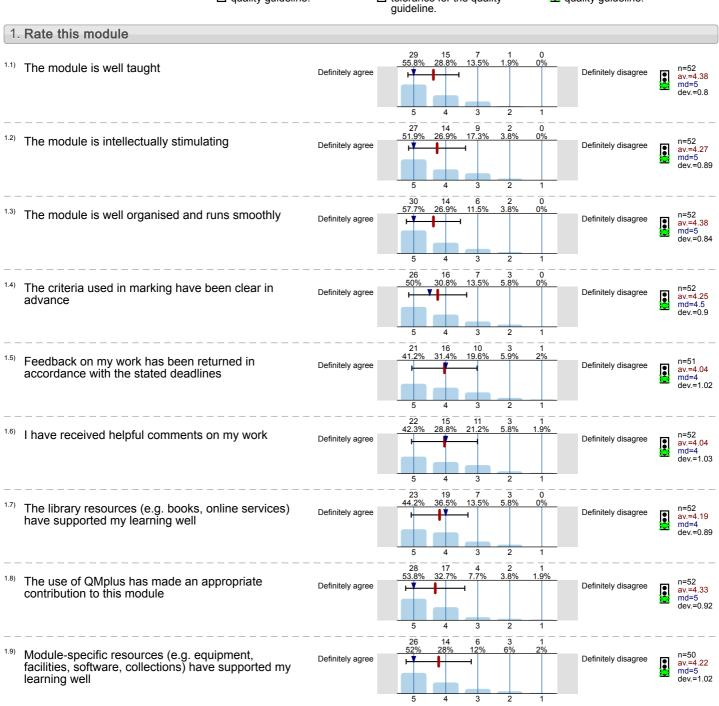


Description of quality symbol

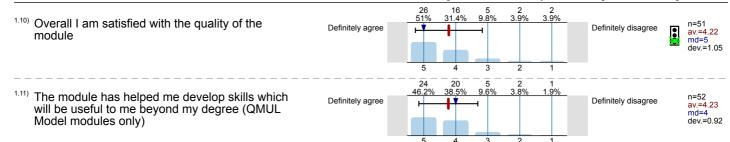
Mean value is below the quality guideline.

Mean is within the range of tolerance for the quality quideline

Mean value is within the quality guideline.



EvaSys Evaluation



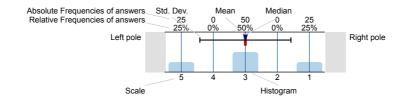
School of Business and Management Financial Markets and Institutions (BUSM072)

No. of responses = 18 (69.23%)



Legend

Question text




n=No. of responses av.=Mean md=Median dev.=Std. Dev. ab.=Abstention

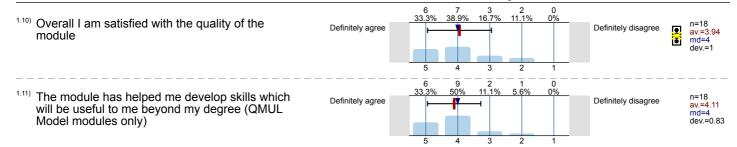


Description of quality symbol

Mean value is below the quality guideline.

Mean is within the range of tolerance for the quality






School of Business and Management Financial Reporting (BUSM054)

No. of responses = 70 (70%)



Legend

Question text



n=No. of responses av.=Mean md=Median dev.=Std. Dev. ab.=Abstention

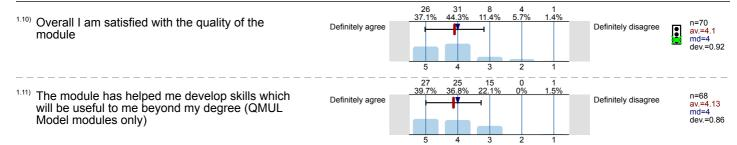


Description of quality symbol

Mean value is below the quality guideline.

Mean is within the range of tolerance for the quality






School of Business and Management Group Project in Business Analytics (BUSM130)

No. of responses = 6 (21.43%)



Legend

Question text



n=No. of responses av.=Mean md=Median dev.=Std. Dev. ab.=Abstention

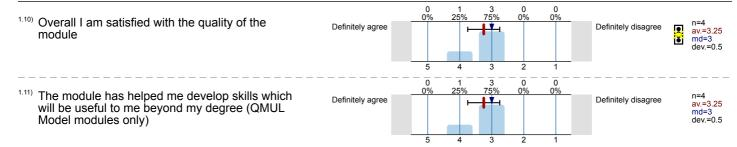


Description of quality symbol

Mean value is below the quality guideline.

Mean is within the range of tolerance for the quality





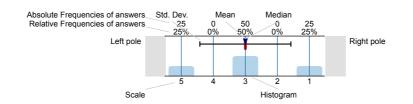
Heritage: History, Theory and Practice (BUSM162)

No. of responses = 14 (82.35%)



Legend

Question text




n=No. of responses av.=Mean md=Median dev.=Std. Dev. ab.=Abstention

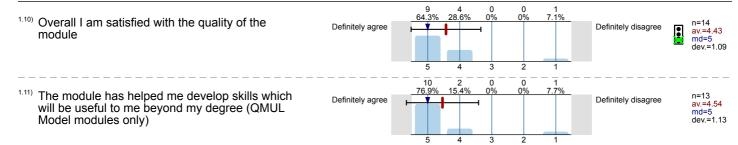


Description of quality symbol

Mean value is below the quality guideline.

Mean is within the range of tolerance for the quality






School of Business and Management History of Cultural Industries (BUSM163)

No. of responses = 6 (54.55%)



Legend

Question text




n=No. of responses av.=Mean md=Median dev.=Std. Dev. ab.=Abstention

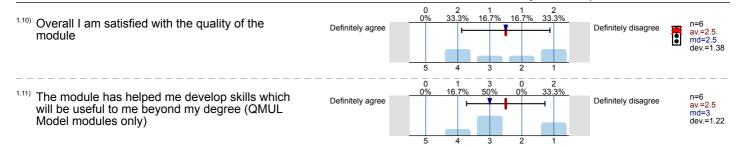


Description of quality symbol

Mean value is below the quality guideline.

Mean is within the range of tolerance for the quality





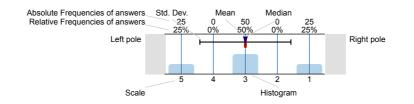
School of Business and Management Human Resource Management (BUSM110)

No. of responses = 28 (58.33%)



Legend

Question text



n=No. of responses av.=Mean md=Median dev.=Std. Dev. ab.=Abstention

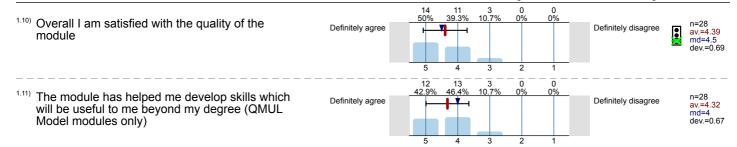


Description of quality symbol

Mean value is below the quality guideline.

Mean is within the range of tolerance for the quality





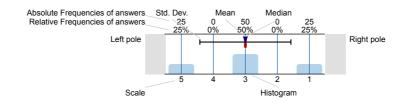
School of Business and Management Innovation and Global Competition (BUSM177)

No. of responses = 26 (49.06%)



Legend

Question text



n=No. of responses av.=Mean md=Median dev.=Std. Dev. ab.=Abstention

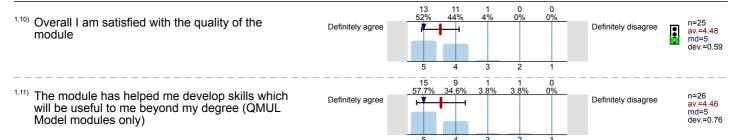


Description of quality symbol

Mean value is below the quality guideline.

Mean is within the range of tolerance for the quality






School of Business and Management International Business Analysis (BUSM114)

No. of responses = 13 (54.17%)



Legend

Question text



n=No. of responses av.=Mean md=Median dev.=Std. Dev. ab.=Abstention

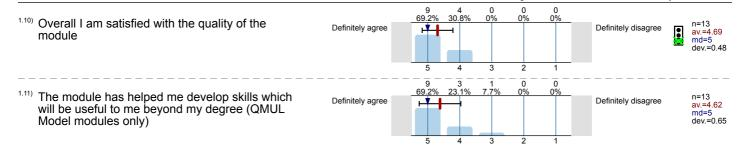


Description of quality symbol

Mean value is below the quality guideline.

Mean is within the range of tolerance for the quality





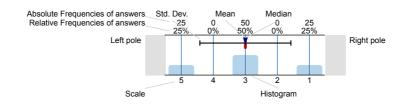
International Macroeconomics and Finance (BUSM041)

No. of responses = 27 (61.36%)



Legend

Question text



n=No. of responses av.=Mean md=Median dev.=Std. Dev. ab.=Abstention

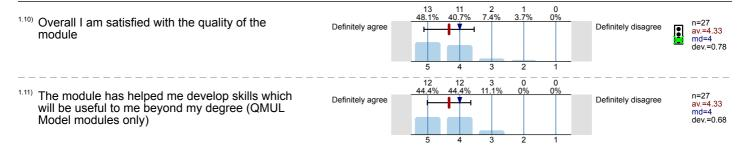


Description of quality symbol

Mean value is below the quality guideline.

Mean is within the range of tolerance for the quality





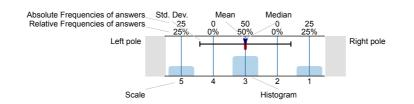
Introduction to Creative Industries and Arts Organisation (BUSM171)

No. of responses = 6 (60%)



Legend

Question text



n=No. of responses av.=Mean md=Median dev.=Std. Dev. ab.=Abstention

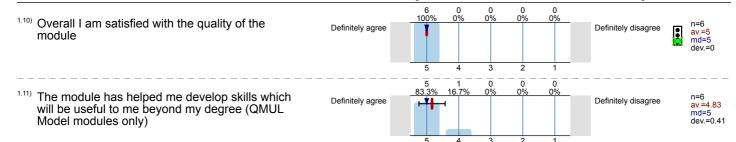


Description of quality symbol

Mean value is below the quality guideline.

Mean is within the range of tolerance for the quality quideline






School of Business and Management Introduction to Marketing Management (BUSM137)

No. of responses = 76 (45.24%)



Legend

Question text



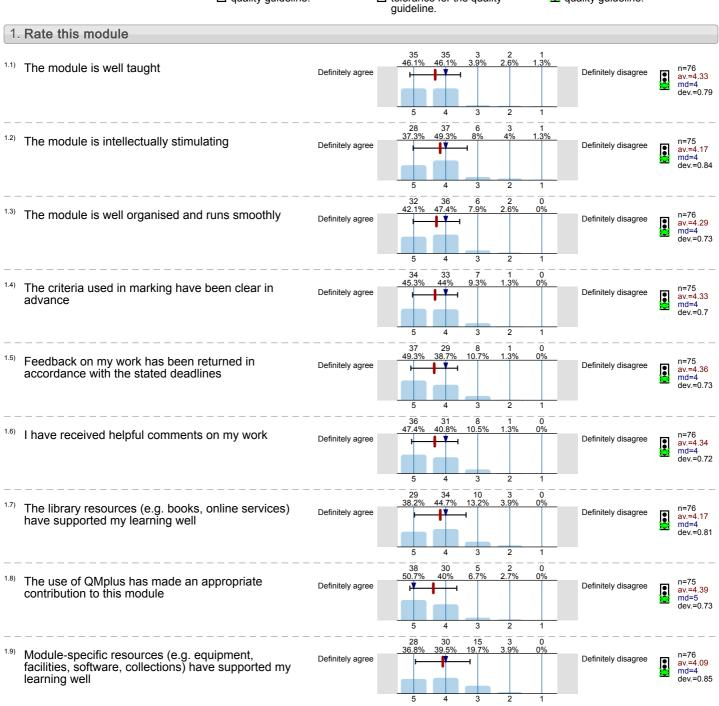
n=No. of responses av.=Mean md=Median dev.=Std. Dev. ab.=Abstention

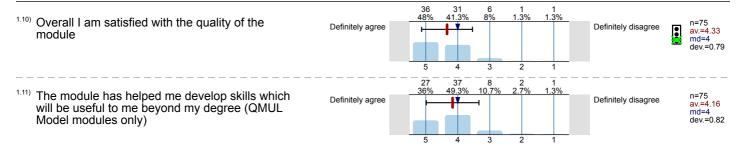


Description of quality symbol

Mean value is below the quality guideline.

Mean is within the range of tolerance for the quality






Introduction to Marketing Theory and Concepts (BUSM094)

No. of responses = 50 (30.86%)



Legend

Question text



n=No. of responses av.=Mean md=Median dev.=Std. Dev. ab.=Abstention

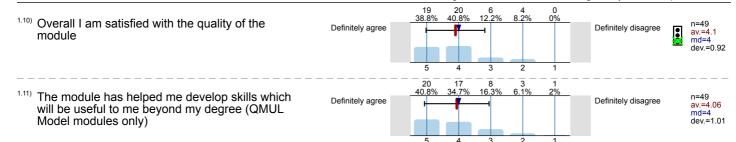


Description of quality symbol

Mean value is below the quality guideline.

Mean is within the range of tolerance for the quality





School of Business and Management


Leadership Skills for Business Analytics (BUSM139)

No. of responses = 16 (57.14%)



Legend

Question text



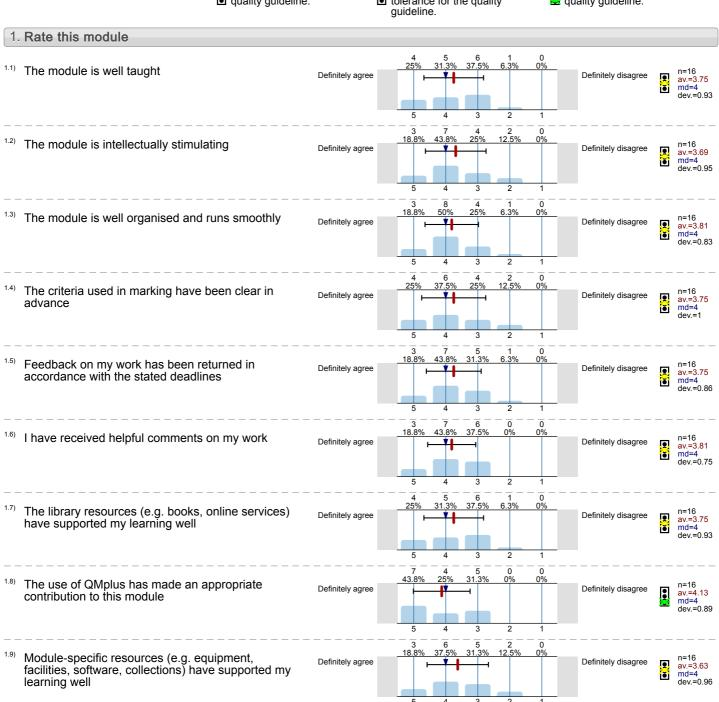
n=No. of responses av.=Mean md=Median dev.=Std. Dev. ab.=Abstention

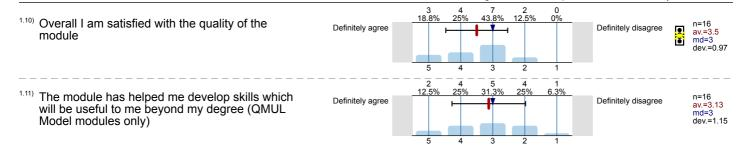


Description of quality symbol

Mean value is below the quality guideline.

Mean is within the range of tolerance for the quality






School of Business and Management Leading Organisational Change (BUSM108)

No. of responses = 54 (53.47%)



Legend

Question text



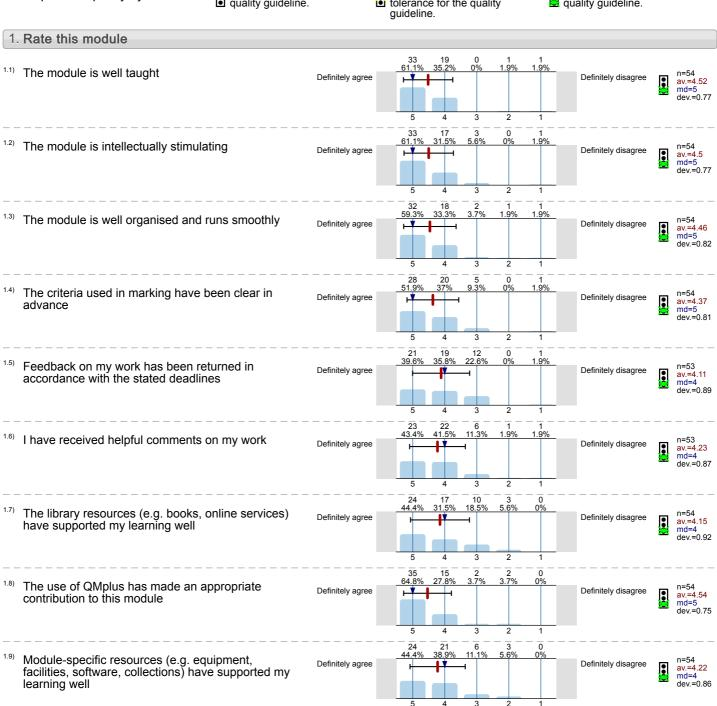
n=No. of responses av.=Mean md=Median dev.=Std. Dev. ab.=Abstention

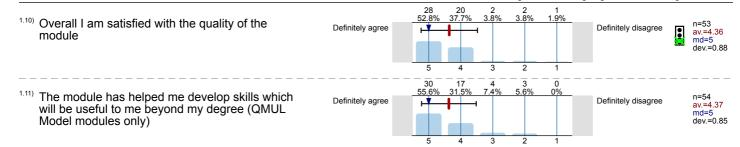


Description of quality symbol

Mean value is below the quality guideline.

Mean is within the range of tolerance for the quality






School of Business and Management Management Control (BUSM116)

No. of responses = 14 (58.33%)



Legend

Question text



n=No. of responses av.=Mean md=Median dev.=Std. Dev. ab.=Abstention

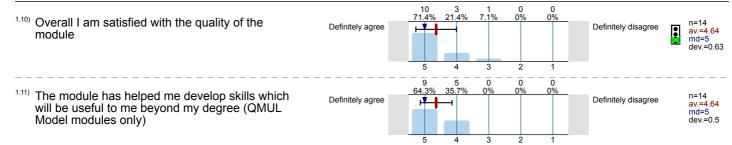


Description of quality symbol

Mean value is below the quality guideline.

Mean is within the range of tolerance for the quality





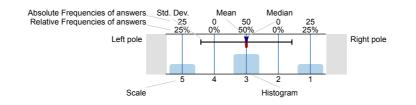
School of Business and Management Managerial Economics (BUSM051)

No. of responses = 29 (60.42%)



Legend

Question text



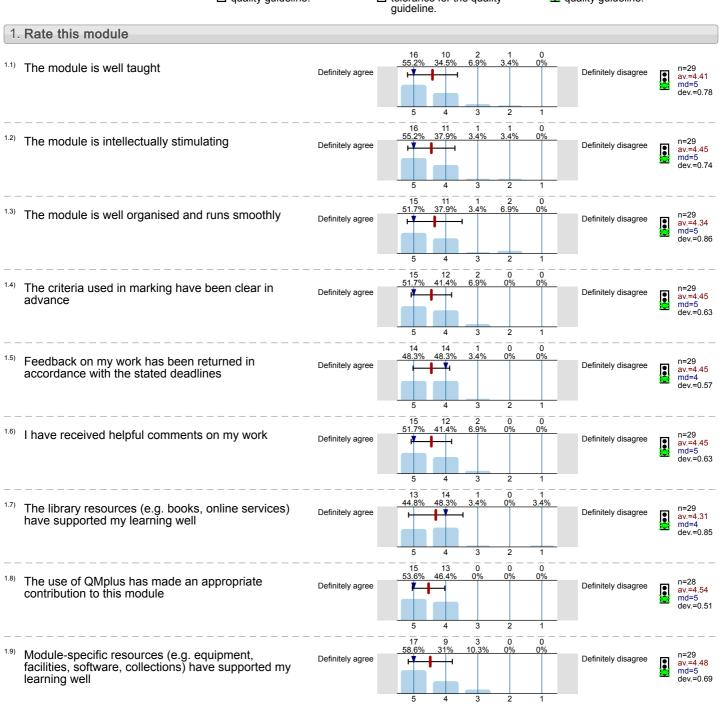
n=No. of responses av.=Mean md=Median dev.=Std. Dev. ab.=Abstention

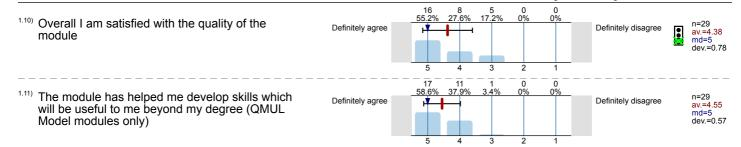


Description of quality symbol

Mean value is below the quality guideline.

Mean is within the range of tolerance for the quality






School of Business and Management Managing Diversity (BUSM017)

No. of responses = 28 (54.9%)



Legend

Question text




n=No. of responses av.=Mean md=Median dev.=Std. Dev. ab.=Abstention

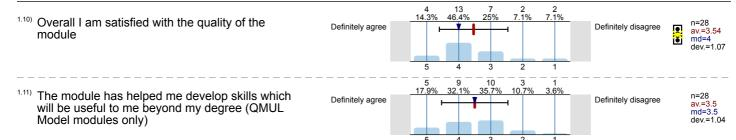


Description of quality symbol

Mean value is below the quality guideline.

Mean is within the range of tolerance for the quality






School of Business and Management Masterclass in Business Analytics (BUSM131)

No. of responses = 16 (57.14%)



Legend

Question text




n=No. of responses av.=Mean md=Median dev.=Std. Dev. ab.=Abstention

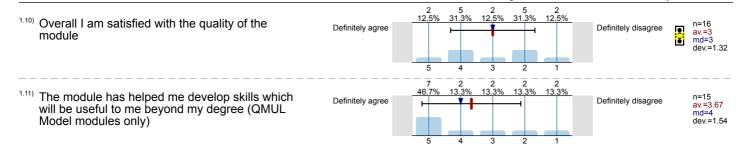


Description of quality symbol

Mean value is below the quality guideline.

Mean is within the range of tolerance for the quality






School of Business and Management Organisational Behaviour (BUSM069)

No. of responses = 51 (42.15%)



Legend

Question text




n=No. of responses av.=Mean md=Median dev.=Std. Dev. ab.=Abstention

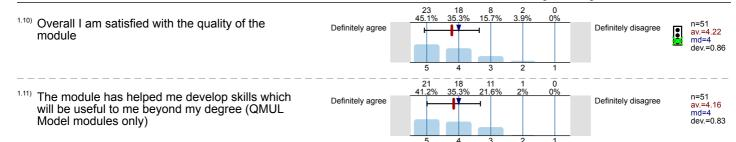


Description of quality symbol

Mean value is below the quality guideline.

Mean is within the range of tolerance for the quality





School of Business and Management


Organising in the Creative and Cultural Industries (BUSM165)

No. of responses = 7 (58.33%)



Legend

Question text




n=No. of responses av.=Mean md=Median dev.=Std. Dev. ab.=Abstention

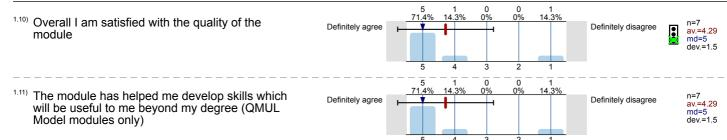


Description of quality symbol

Mean value is below the quality guideline.

Mean is within the range of tolerance for the quality






School of Business and Management Quantitative Research Methods (BUSM014)

No. of responses = 40 (57.97%)



Legend

Question text



n=No. of responses av.=Mean md=Median dev.=Std. Dev. ab.=Abstention

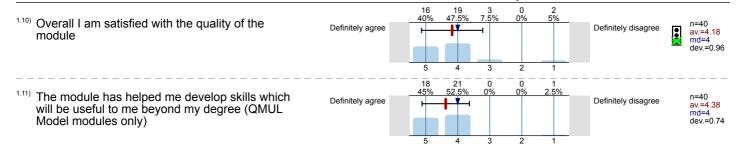


Description of quality symbol

Mean value is below the quality guideline.

Mean is within the range of tolerance for the quality






School of Business and Management Relationship and Network Marketing (BUSM096)

No. of responses = 55 (33.95%)



Legend

Question text




n=No. of responses av.=Mean md=Median dev.=Std. Dev. ab.=Abstention

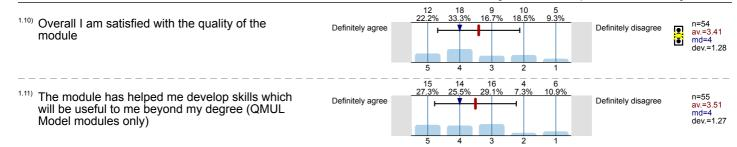


Description of quality symbol

Mean value is below the quality guideline.

Mean is within the range of tolerance for the quality





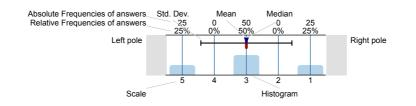
School of Business and Management Strategic Analysis (BUSM147)

No. of responses = 17 (60.71%)



Legend

Question text




n=No. of responses av.=Mean md=Median dev.=Std. Dev. ab.=Abstention

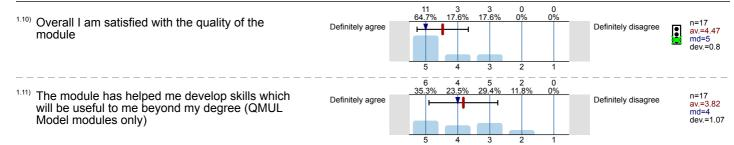


Description of quality symbol

Mean value is below the quality guideline.

Mean is within the range of tolerance for the quality






School of Business and Management Strategic Management (BUSM086)

No. of responses = 86 (47.25%)



Legend

Question text



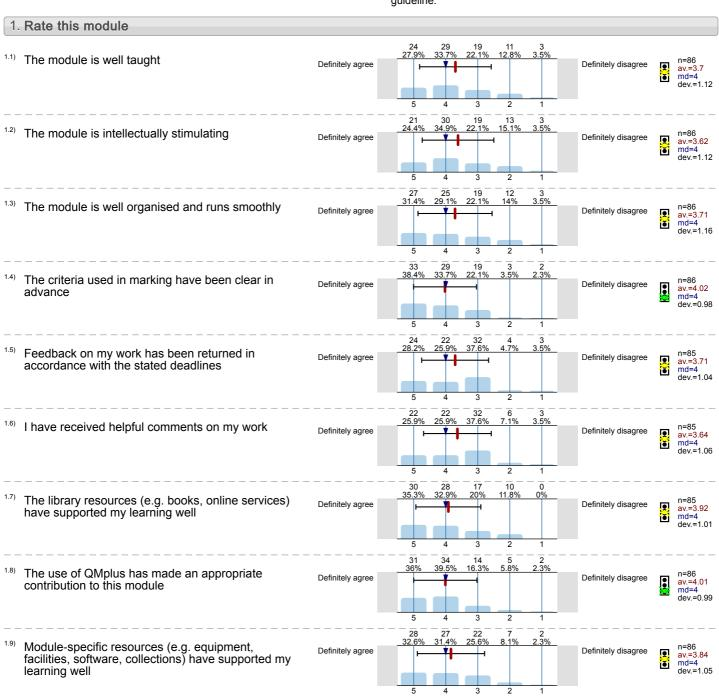
n=No. of responses av.=Mean md=Median dev.=Std. Dev. ab.=Abstention

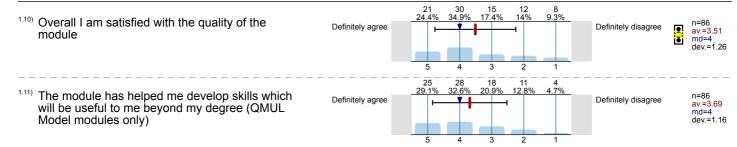


Description of quality symbol

Mean value is below the quality guideline.

Mean is within the range of tolerance for the quality guideline.





School of Business and Management


The Global Economy (BUSM022)

No. of responses = 27 (62.79%)



Legend

Question text



n=No. of responses av.=Mean md=Median dev.=Std. Dev. ab.=Abstention

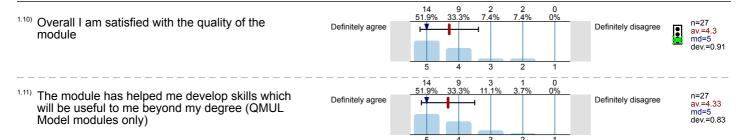


Description of quality symbol

Mean value is below the quality guideline.

Mean is within the range of tolerance for the quality quideline






School of Business and Management Understanding Consumer Behaviour (BUSM058)

No. of responses = 50 (30.86%)



Legend

Question text



n=No. of responses av.=Mean md=Median dev.=Std. Dev. ab.=Abstention

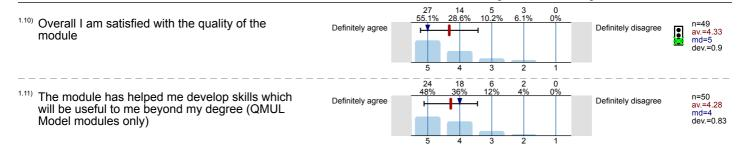


Description of quality symbol

Mean value is below the quality guideline.

Mean is within the range of tolerance for the quality quideline






School of Business and Management World Economy and Development (BUSM090)

No. of responses = 13 (54.17%)



Legend

Question text



n=No. of responses av.=Mean md=Median dev.=Std. Dev. ab.=Abstention



Description of quality symbol

Mean value is below the quality guideline.

Mean is within the range of tolerance for the quality

