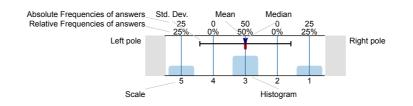
Advanced Accounting for Business (BUS216) No. of responses = 9 (20%)



Legend

Question text




n=No. of responses av.=Mean md=Median dev.=Std. Dev. ab.=Abstention

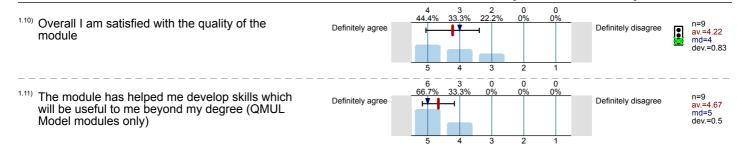


Description of quality symbol

Mean value is below the quality guideline.

Mean is within the range of tolerance for the quality guideline.



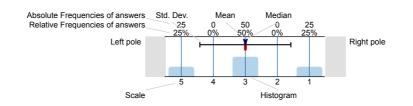


Advertising (BUS213) No. of responses = 41 (21.24%)



Legend

Question text



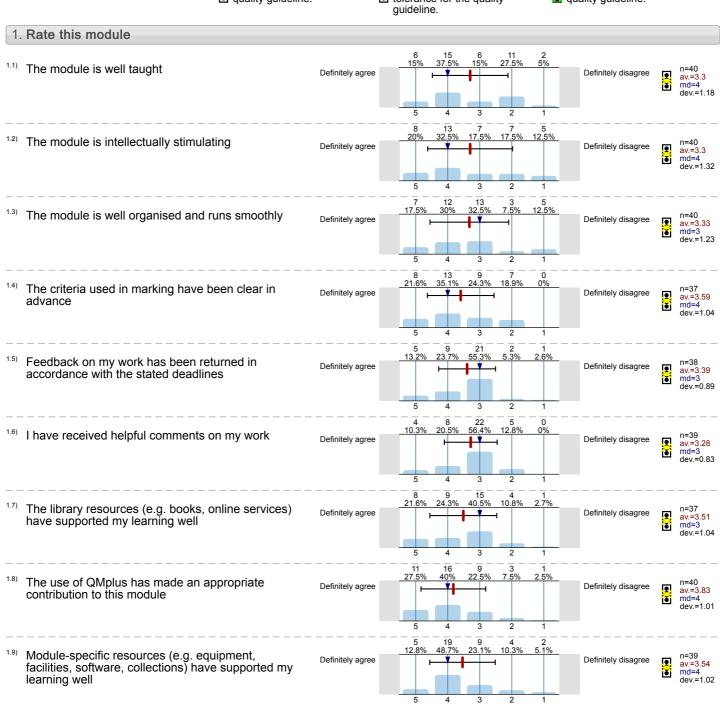
n=No. of responses av.=Mean md=Median dev.=Std. Dev. ab.=Abstention

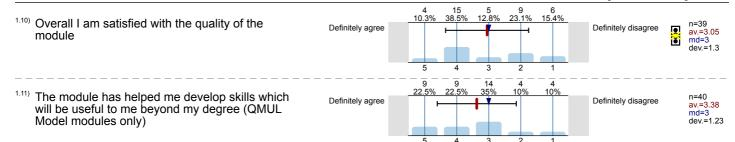


Description of quality symbol

Mean value is below the quality guideline.

Mean is within the range of tolerance for the quality quideline.



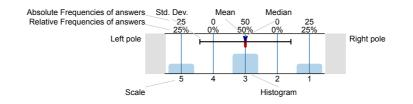


Corporate Finance and Strategy (BUS225) No. of responses = 20 (16.26%)



Legend

Question text




n=No. of responses av.=Mean md=Median dev.=Std. Dev. ab.=Abstention

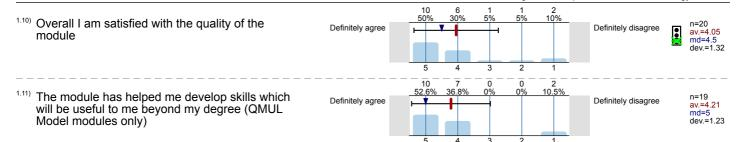


Description of quality symbol

Mean value is below the quality guideline.

Mean is within the range of tolerance for the quality guideline.



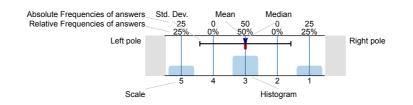


Corporations and Social Responsibility (BUS237) No. of responses = 9 (15.25%)



Legend

Question text




n=No. of responses av.=Mean md=Median dev.=Std. Dev. ab.=Abstention

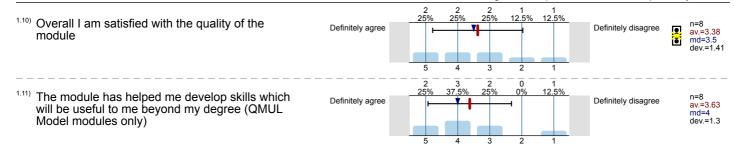


Description of quality symbol

Mean value is below the quality guideline.

Mean is within the range of tolerance for the quality quideline.



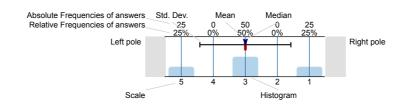


Creative Industries (BUS233) No. of responses = 27 (22.69%)



Legend

Question text



n=No. of responses av.=Mean md=Median dev.=Std. Dev. ab.=Abstention

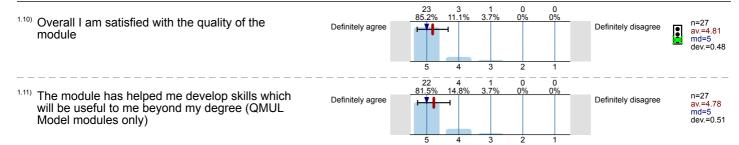


Description of quality symbol

Mean value is below the quality guideline.

Mean is within the range of tolerance for the quality guideline. Mean value is within the quality guideline.

1. Rate this module The module is well taught n=27 Definitely agree Definitely disagree av.=4.96 md=5 dev.=0.19 27 0 0 0 1.2) The module is intellectually stimulating Definitely agree Definitely disagree av.=5 md=5 dev.=0 92.6% The module is well organised and runs smoothly n=27 av.=4.93 md=5 dev.=0.27 Definitely agree 1 Definitely disagree 20 74.1% The criteria used in marking have been clear in n=27 av.=4.7 md=5 dev.=0.54 Definitely agree _____ Definitely disagree advance 22 81.5% Feedback on my work has been returned in n=27 av.=4.67 md=5 dev.=0.78 Definitely agree Definitely disagree accordance with the stated deadlines 22 81.5% 0 n ^{1.6)} I have received helpful comments on my work n=27 Definitely agree Definitely disagree av.=4.7 md=5 dev.=0.67 16 22.2% 59.3% n=27 av.=4.41 md=5 dev.=0.8 The library resources (e.g. books, online services) Definitely agree Definitely disagree Н have supported my learning well 5 18.5% 21 77.8% 0 The use of QMplus has made an appropriate n=27 av.=4.74 md=5 dev.=0.53 Definitely agree Definitely disagree contribution to this module 66 Module-specific resources (e.g. equipment, n=27 av.=4.48 md=5 dev.=0.8 Definitely agree Definitely disagree facilities, software, collections) have supported my learning well

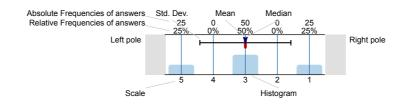


European Business Context (BUS244) No. of responses = 24 (39.34%)



Legend

Question text



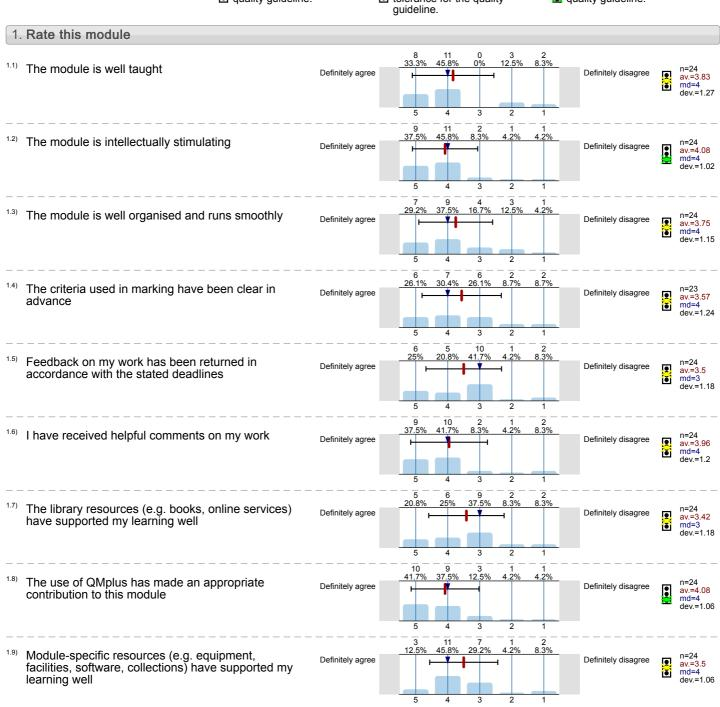
n=No. of responses av.=Mean md=Median dev.=Std. Dev. ab.=Abstention

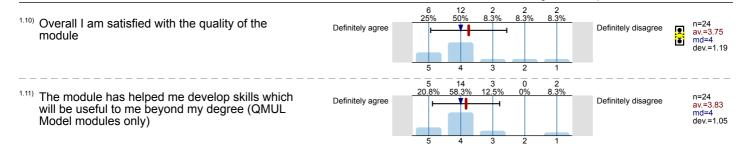


Description of quality symbol

Mean value is below the quality guideline.

Mean is within the range of tolerance for the quality guideline.






International Business Finance (BUS235) No. of responses = 13 (16.88%)



Legend

Question text




n=No. of responses av.=Mean md=Median dev.=Std. Dev. ab.=Abstention

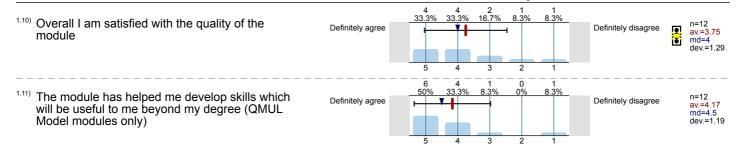


Description of quality symbol

Mean value is below the quality guideline.

Mean is within the range of tolerance for the quality quideline.






International Financial Accounting (BUS238) No. of responses = 14 (11.38%)



Legend

Question text



n=No. of responses av.=Mean md=Median dev.=Std. Dev. ab.=Abstention

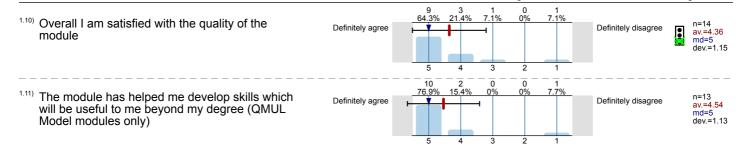


Description of quality symbol

Mean value is below the quality guideline.

Mean is within the range of tolerance for the quality guideline. Mean value is within the quality guideline.

1. Rate this module The module is well taught Definitely agree Definitely disagree av.=4.43 md=5 dev.=1.09 50% 42.9% 0 1.2) The module is intellectually stimulating Definitely agree Definitely disagree av.=4.29 md=4.5 dev.=1.07 28.6% The module is well organised and runs smoothly n=14 av.=4.43 md=5 dev.=1.09 Definitely agree Definitely disagree • The criteria used in marking have been clear in Definitely agree Definitely disagree av.=4.21 md=4.5 dev.=1.12 advance 53.8% 23.1% Feedback on my work has been returned in n=13 av.=4.15 md=5 dev.=1.21 Definitely agree Definitely disagree accordance with the stated deadlines 0 28.6% 50% ^{1.6)} I have received helpful comments on my work Definitely agree Definitely disagree av.=4.14 md=4.5 dev.=1.17 64.3% 7.1% 7.1% n=14 av.=4.36 md=5 dev.=1.15 The library resources (e.g. books, online services) Definitely agree Definitely disagree have supported my learning well 0 57.1% 35.7% The use of QMplus has made an appropriate n=14 av.=4.36 md=5 dev.=1.08 Definitely agree Definitely disagree contribution to this module Module-specific resources (e.g. equipment, n=14 av.=4.14 md=4 dev.=1.1 Definitely agree Definitely disagree facilities, software, collections) have supported my learning well




International Marketing (BUS227) No. of responses = 8 (14.81%)



Legend

Question text




n=No. of responses av.=Mean md=Median dev.=Std. Dev. ab.=Abstention

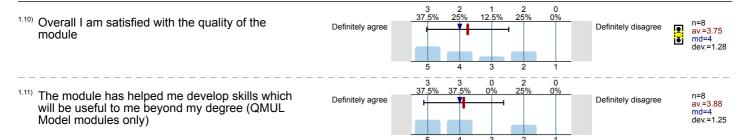


Description of quality symbol

Mean value is below the quality guideline.

Mean is within the range of tolerance for the quality guideline.



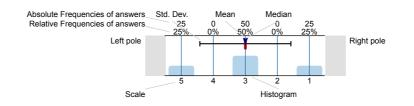


Organisational Learning in the Workplace (BUS221) No. of responses = 17 (15.74%)



Legend

Question text



n=No. of responses av.=Mean md=Median dev.=Std. Dev. ab.=Abstention

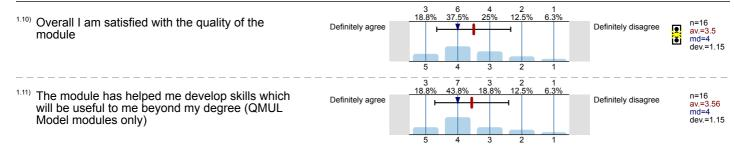


Description of quality symbol

Mean value is below the quality guideline.

Mean is within the range of tolerance for the quality auideline.






Quantitative Research Methods and Data Analytics (BUS229) No. of responses = 14 (56%)



Legend

Question text




n=No. of responses av.=Mean md=Median dev.=Std. Dev. ab.=Abstention

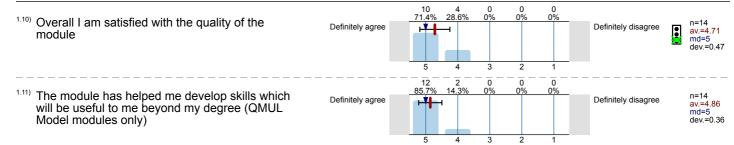


Description of quality symbol

Mean value is below the quality guideline.

Mean is within the range of tolerance for the quality guideline.






Responsible Leadership (BUS243) No. of responses = 34 (18.09%)



Legend

Question text



n=No. of responses av.=Mean md=Median dev.=Std. Dev. ab.=Abstention

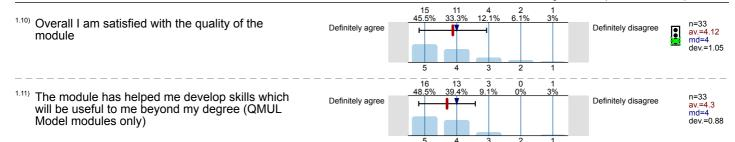


Description of quality symbol

Mean value is below the quality guideline.

Mean is within the range of tolerance for the quality quideline.



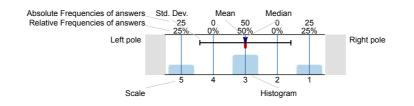


Strategic Management (BUS222) No. of responses = 50 (40%)



Legend

Question text



n=No. of responses av.=Mean md=Median dev.=Std. Dev. ab.=Abstention



Description of quality symbol

Mean value is below the quality guideline.

Mean is within the range of tolerance for the quality quideline.

