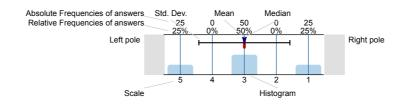
Accounting and Value Management (BUSM071) No. of responses = 21 (52.5%)



# Legend

Question text



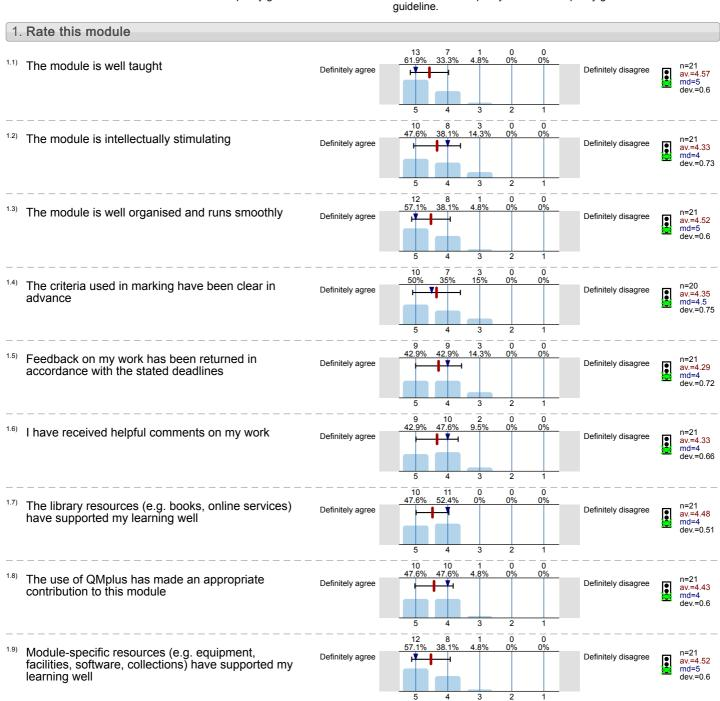
n=No. of responses av.=Mean md=Median dev.=Std. Dev. ab.=Abstention

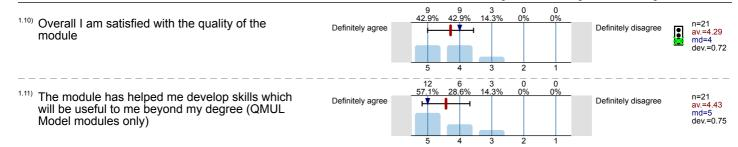


Description of quality symbol

Mean value is below the quality guideline.

Mean is within the range of tolerance for the quality guideline.



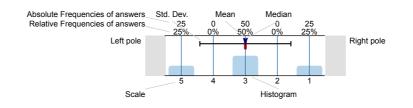


Advanced Management Accounting (BUSM067) No. of responses = 36 (43.37%)



# Legend

Question text




n=No. of responses av.=Mean md=Median dev.=Std. Dev. ab.=Abstention

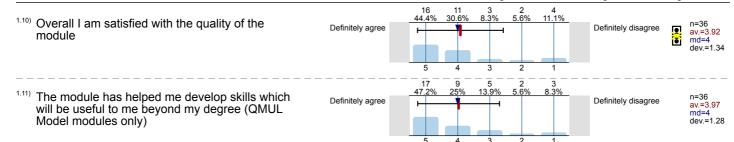


Description of quality symbol

Mean value is below the quality guideline.

Mean is within the range of tolerance for the quality guideline.



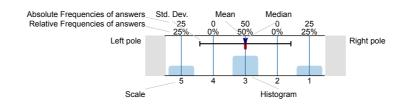


Applied Empirical Methods (BUSM112) No. of responses = 25 (36.23%)



# Legend

Question text




n=No. of responses av.=Mean md=Median dev.=Std. Dev. ab.=Abstention

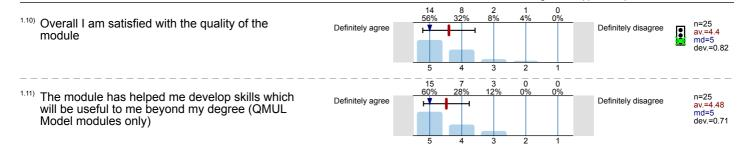


Description of quality symbol

Mean value is below the quality guideline.

Mean is within the range of tolerance for the quality guideline.



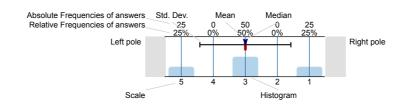


Behavioural Finance and Decision Making (BUSM085) No. of responses = 13 (37.14%)



# Legend

Question text



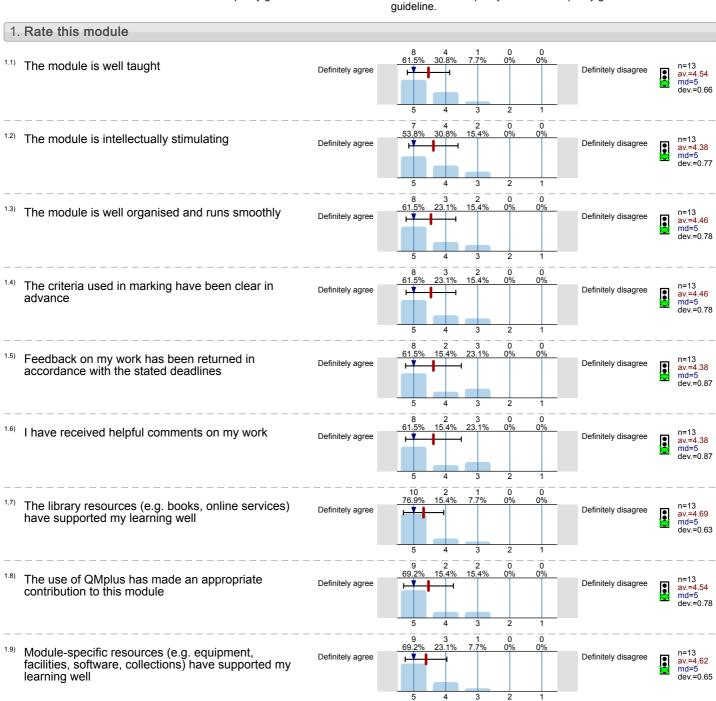
n=No. of responses av.=Mean md=Median dev.=Std. Dev. ab.=Abstention

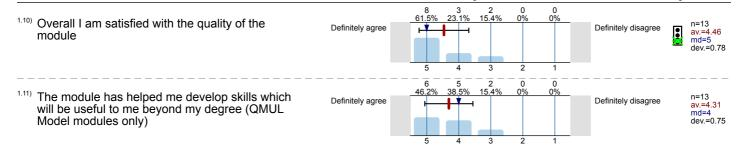


Description of quality symbol

Mean value is below the quality guideline.

Mean is within the range of tolerance for the quality guideline.





Brand Management (BUSM026) No. of responses = 29 (17.68%)



# Legend

Question text



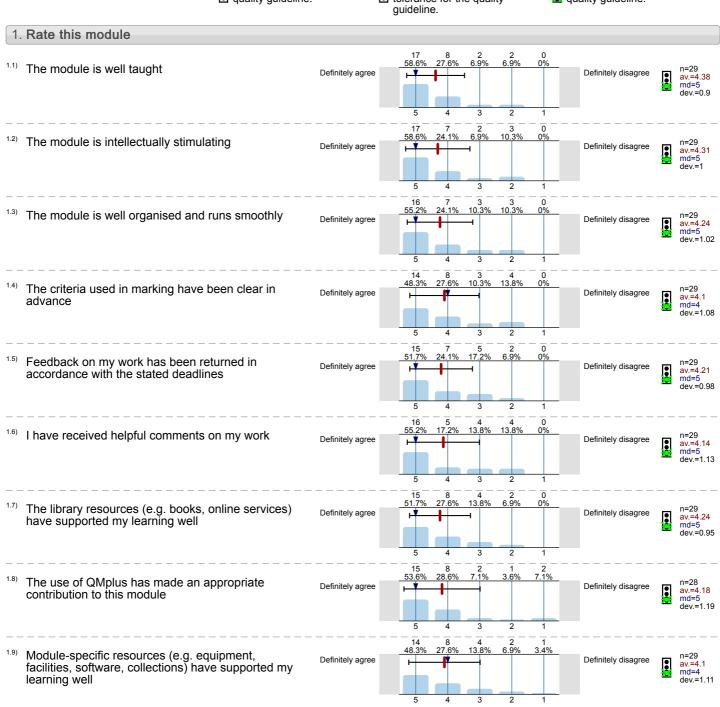
n=No. of responses av.=Mean md=Median dev.=Std. Dev. ab.=Abstention

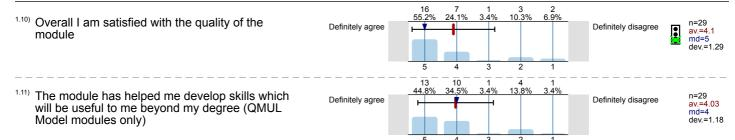


Description of quality symbol

Mean value is below the quality guideline.

Mean is within the range of tolerance for the quality guideline.






Complex Networks and Innovation (BUSM132) No. of responses = 12 (38.71%)



# Legend

Question text



n=No. of responses av.=Mean md=Median dev.=Std. Dev. ab.=Abstention

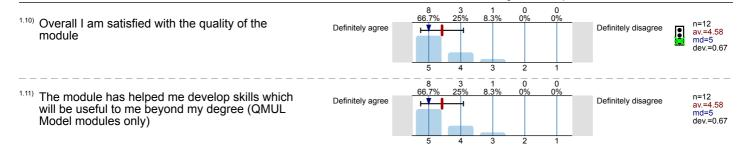


Description of quality symbol

Mean value is below the quality guideline.

Mean is within the range of tolerance for the quality quideline.





Corporate Governance (BUSM060) No. of responses = 52 (46.02%)



# Legend

Question text




n=No. of responses av.=Mean md=Median dev.=Std. Dev. ab.=Abstention

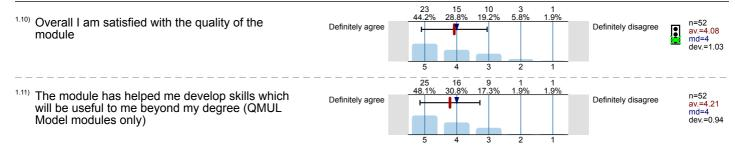


Description of quality symbol

Mean value is below the quality guideline.

Mean is within the range of tolerance for the quality guideline.



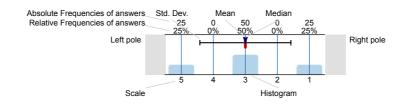


Corporate Social Responsibility and Business Ethics (BUSM175) No. of responses = 8 (47.06%)



# Legend

Question text



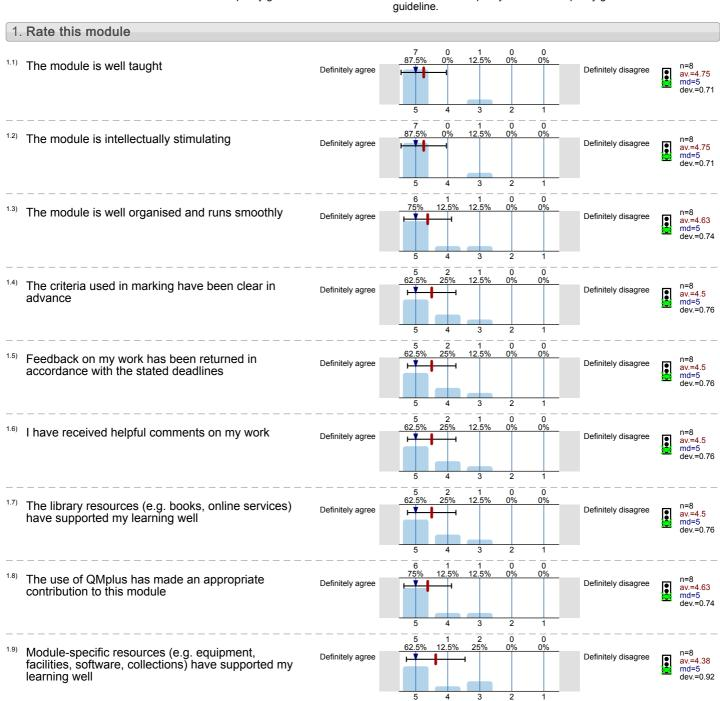
n=No. of responses av.=Mean md=Median dev.=Std. Dev. ab.=Abstention

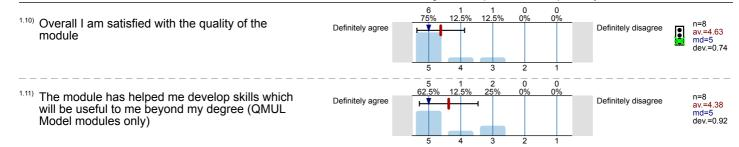


Description of quality symbol

Mean value is below the quality guideline.

Mean is within the range of tolerance for the quality guideline.






Economics of Development (BUSM073) No. of responses = 7 (21.88%)



# Legend

Question text



n=No. of responses av.=Mean md=Median dev.=Std. Dev. ab.=Abstention



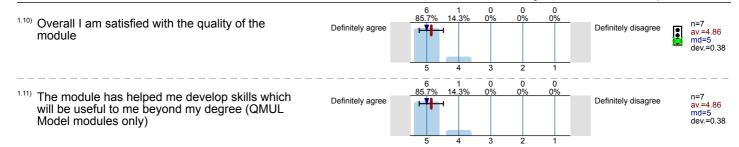
Description of quality symbol

Mean value is below the quality guideline.

Mean is within the range of tolerance for the quality guideline. Mean value is within the quality guideline.

#### 1. Rate this module The module is well taught Definitely agree av.=4.86 md=5 dev.=0.38 Definitely disagree 0 0 71.4% 28.6% 1.2) The module is intellectually stimulating n=7 av.=4.71 md=5 Definitely agree Definitely disagree dev.=0.49 85.7% 14.3% The module is well organised and runs smoothly n=7 av.=4.86 md=5 dev.=0.38 Definitely agree Definitely disagree 6 85.7% The criteria used in marking have been clear in n=7 av.=4.86 md=5 Definitely agree Definitely disagree **\*\*** advance dev.=0.38 71.4% 14.3% Feedback on my work has been returned in n=7 av.=4.57 md=5 dev.=0.79 Definitely agree Definitely disagree accordance with the stated deadlines 0 n 71.4% 14.3% <sup>1.6)</sup> I have received helpful comments on my work n=7 Definitely agree Definitely disagree av.=4.57 md=5 dev.=0.79 0 85.7% 14.3% n=7 av.=4.86 md=5 dev.=0.38 The library resources (e.g. books, online services) Definitely agree Definitely disagree have supported my learning well 0 0 85.7% 14.3% The use of QMplus has made an appropriate n=7 av.=4.86 md=5 dev.=0.38 Definitely agree Definitely disagree contribution to this module n 0 85 Module-specific resources (e.g. equipment, n=7 av.=4.86 md=5 dev.=0.38 Definitely agree Definitely disagree facilities, software, collections) have supported my learning well

**EvaSys Evaluation** 




Entrepreneurship (BUSM134) No. of responses = 16 (43.24%)



# Legend

Question text




n=No. of responses av.=Mean md=Median dev.=Std. Dev. ab.=Abstention

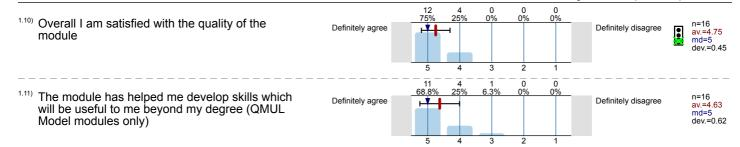


Description of quality symbol

Mean value is below the quality guideline.

Mean is within the range of tolerance for the quality guideline.



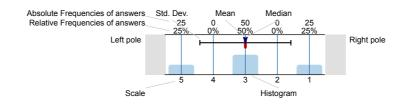


Evidence-based Human Resource Management (BUSM136) No. of responses = 6 (42.86%)



# Legend

Question text



n=No. of responses av.=Mean md=Median dev.=Std. Dev. ab.=Abstention

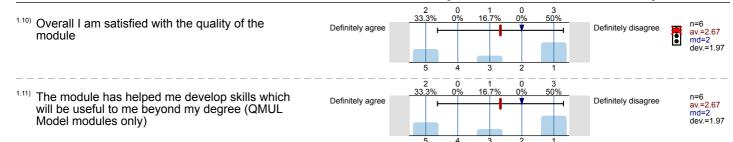


Description of quality symbol

Mean value is below the quality guideline.

Mean is within the range of tolerance for the quality guideline. Mean value is within the quality guideline.

#### 1. Rate this module 16.7% The module is well taught Definitely agree Definitely disagree av.=3.17 md=3.5 dev.=1.83 33.3% 33.3% 16.7% 16.7% 1.2) The module is intellectually stimulating n=6 av.=3.17 md=3 dev.=1.6 Definitely agree Definitely disagree • ě 16.7% 33.3% The module is well organised and runs smoothly n=6 av.=2.33 md=2 dev.=1.51 Definitely agree Definitely disagree 33 33 16.7% The criteria used in marking have been clear in n=6 av.=3.83 md=4 dev.=1.17 Definitely agree Definitely disagree advance 2 33.3% 16.7% 16.7% Feedback on my work has been returned in n=6 av.=3.83 md=4 dev.=1.17 Definitely agree Definitely disagree • accordance with the stated deadlines įĕį 5 2 33.3% <sup>1.6)</sup> I have received helpful comments on my work n=6 Definitely agree Definitely disagree av.=3 md=3 dev.=1.79 50% 16.7% n=6 av.=4.17 md=4 dev.=0.75 The library resources (e.g. books, online services) Definitely agree Definitely disagree have supported my learning well 0 33.3% 33.3% 33.3% The use of QMplus has made an appropriate n=6 av.=4 md=4 dev.=0.89 Definitely agree Definitely disagree contribution to this module Module-specific resources (e.g. equipment, n=6 av.=3.5 md=3.5 dev.=1.52 Definitely agree Definitely disagree facilities, software, collections) have supported my learning well




Experiments for Business and Analytics (BUSM160) No. of responses = 17 (60.71%)



# Legend

Question text




n=No. of responses av.=Mean md=Median dev.=Std. Dev. ab.=Abstention

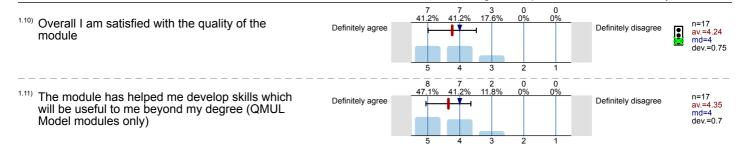


Description of quality symbol

Mean value is below the quality guideline.

Mean is within the range of tolerance for the quality guideline.



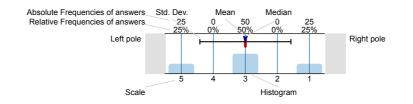


Funding and Financing in the Creative and Cultural Industries (BUSM161) No. of responses = 7 (41.18%)



# Legend

Question text



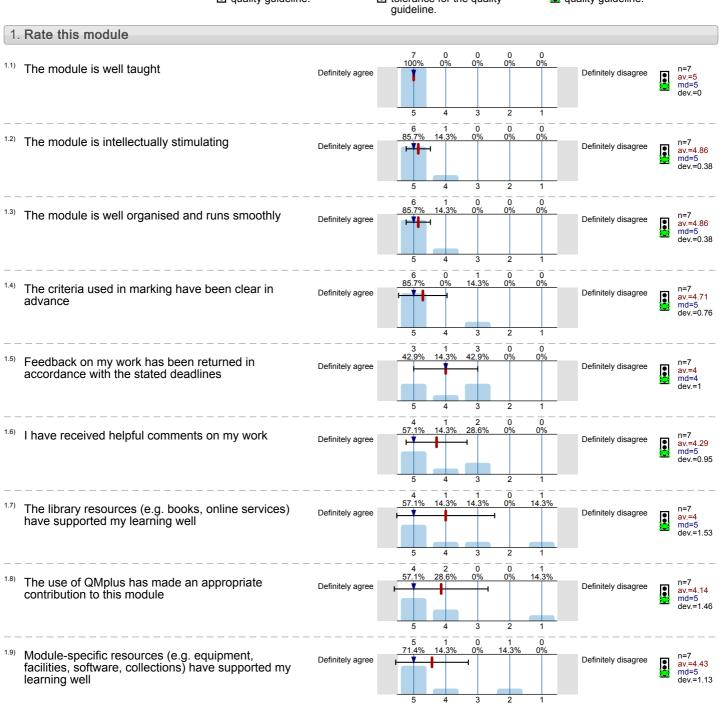
n=No. of responses av.=Mean md=Median dev.=Std. Dev. ab.=Abstention

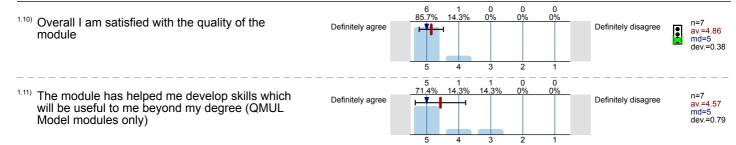


Description of quality symbol

Mean value is below the quality guideline.

Mean is within the range of tolerance for the quality guideline.





Global Supply Chain Management (BUSM091) No. of responses = 24 (31.17%)



# Legend

Question text



n=No. of responses av.=Mean md=Median dev.=Std. Dev. ab.=Abstention

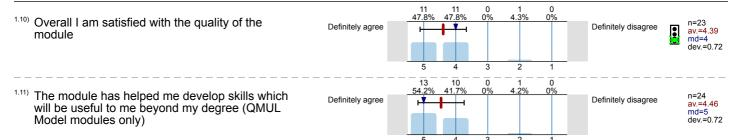


Description of quality symbol

Mean value is below the quality guideline.

Mean is within the range of tolerance for the quality guideline.





Graduate Professional and Academic Skills (BUSM178) No. of responses = 24 (32.88%)



# Legend

Question text



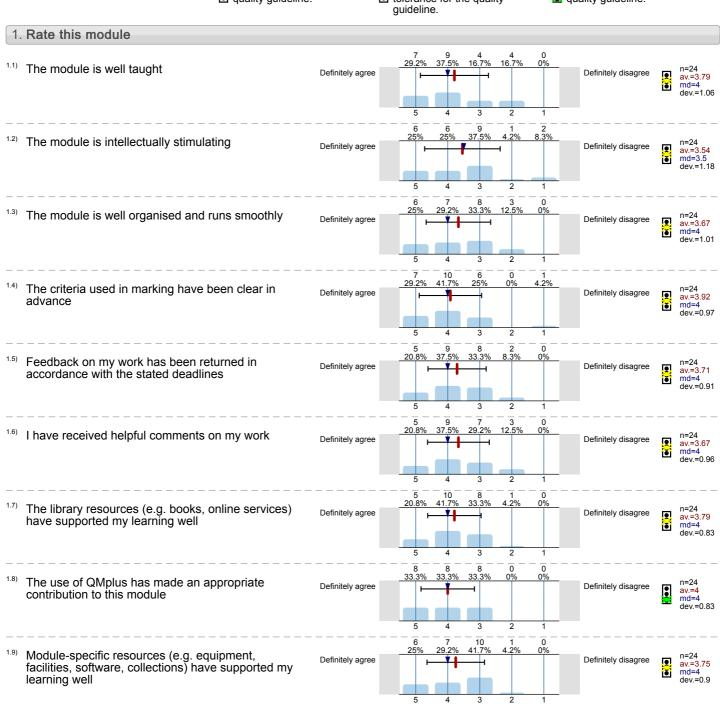
n=No. of responses av.=Mean md=Median dev.=Std. Dev. ab.=Abstention

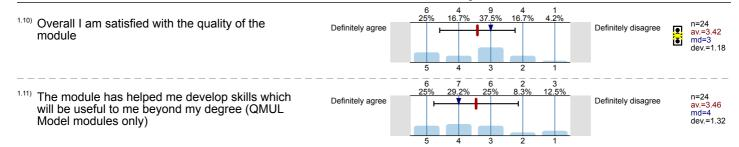


Description of quality symbol

Mean value is below the quality guideline.

Mean is within the range of tolerance for the quality quideline.






Human Resource Management in the Public Services (BUSM077) No. of responses = 19 (26.03%)



# Legend

Question text




n=No. of responses av.=Mean md=Median dev.=Std. Dev. ab.=Abstention

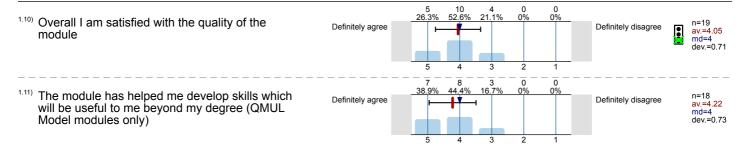


Description of quality symbol

Mean value is below the quality guideline.

Mean is within the range of tolerance for the quality guideline.





International Accounting (BUSM059) No. of responses = 12 (46.15%)



# Legend

Question text



n=No. of responses av.=Mean md=Median dev.=Std. Dev. ab.=Abstention

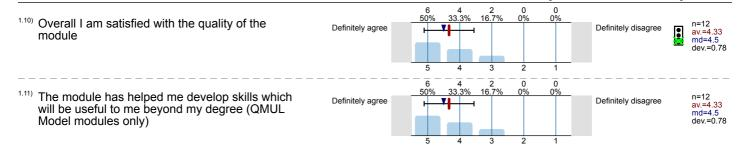


Description of quality symbol

Mean value is below the quality guideline.

Mean is within the range of tolerance for the quality guideline. Mean value is within the quality guideline.

#### 1. Rate this module The module is well taught Definitely agree Definitely disagree av.=4.5 md=5 dev.=0.67 0 66.7% 33.3% 1.2) The module is intellectually stimulating n=12 av.=4.67 md=5 dev.=0.49 Definitely agree Definitely disagree 41.7% The module is well organised and runs smoothly Definitely agree Definitely disagree av.=4.42 md=4.5 dev.=0.67 The criteria used in marking have been clear in Definitely agree Definitely disagree av.=4.5 md=4.5 dev.=0.52 advance 41 Feedback on my work has been returned in n=12 av.=4.25 md=4 dev.=0.75 Definitely agree Definitely disagree accordance with the stated deadlines <sup>1.6)</sup> I have received helpful comments on my work Definitely agree Definitely disagree av.=3.92 md=4 dev.=1 8.3% 58.3% 8.3% n=12 av.=3.92 md=4 dev.=1.08 The library resources (e.g. books, online services) Definitely agree Definitely disagree • have supported my learning well ĕ 0 The use of QMplus has made an appropriate n=12 av.=4.33 md=4 dev.=0.65 Definitely agree Definitely disagree contribution to this module Module-specific resources (e.g. equipment, n=12 av.=4.08 md=4 dev.=0.79 Definitely agree Definitely disagree facilities, software, collections) have supported my learning well



International Business Strategy (BUSM089) No. of responses = 21 (25.93%)



# Legend

Question text




n=No. of responses av.=Mean md=Median dev.=Std. Dev. ab.=Abstention

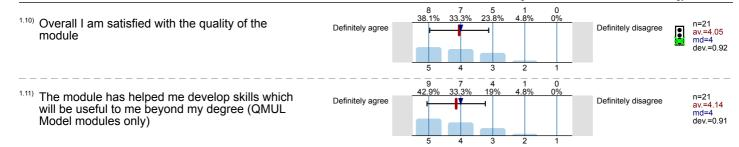


Description of quality symbol

Mean value is below the quality guideline.

Mean is within the range of tolerance for the quality guideline.



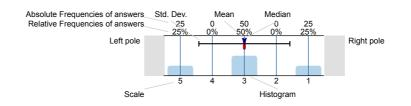


International Finance (BUSM115) No. of responses = 11 (33.33%)



# Legend

Question text



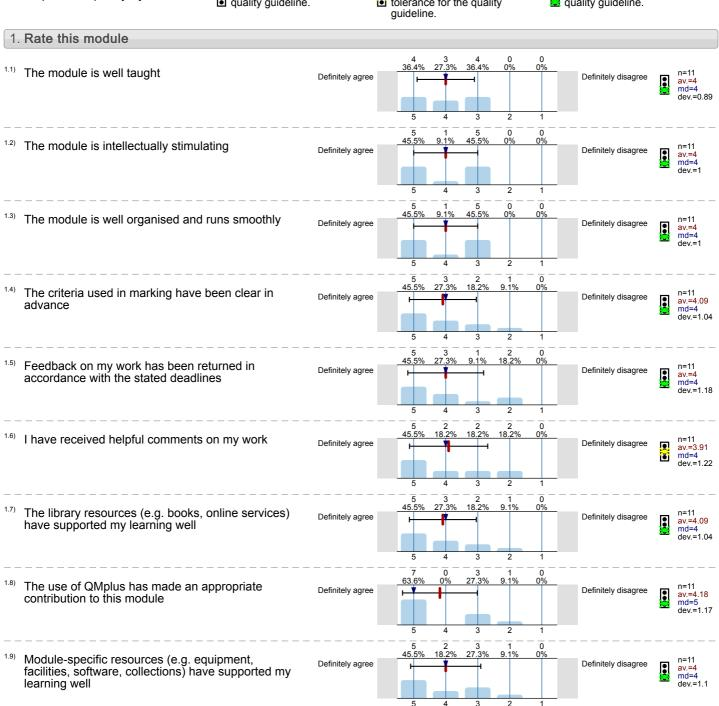
n=No. of responses av.=Mean md=Median dev.=Std. Dev. ab.=Abstention

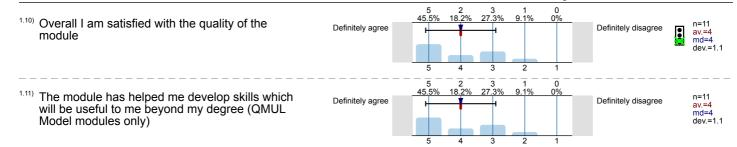


Description of quality symbol

Mean value is below the quality guideline.

Mean is within the range of tolerance for the quality



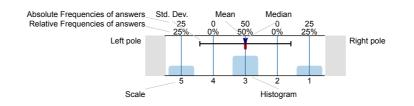


International Marketing Communications (BUSM024) No. of responses = 26 (22.41%)



# Legend

Question text



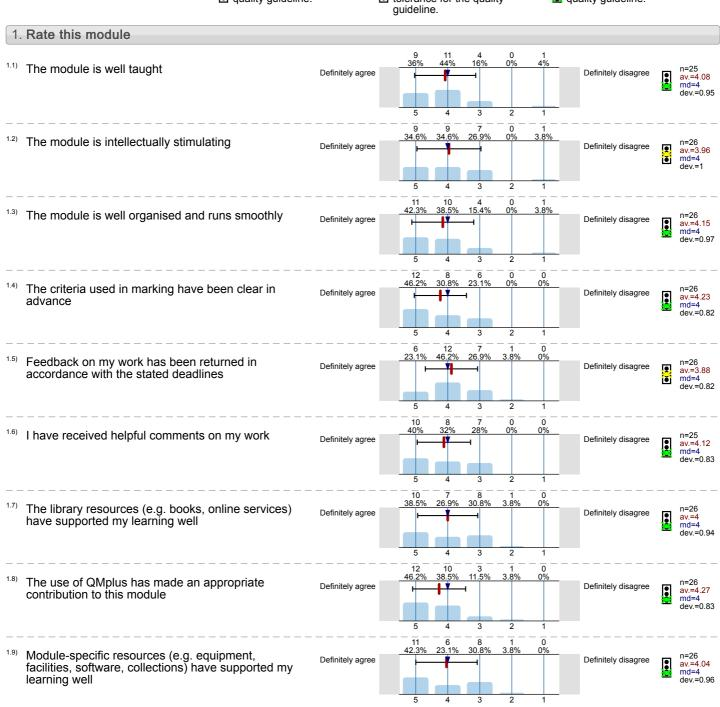
n=No. of responses av.=Mean md=Median dev.=Std. Dev. ab.=Abstention

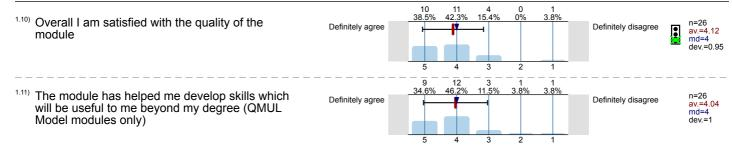


Description of quality symbol

Mean value is below the quality guideline.

Mean is within the range of tolerance for the quality





International Reward Management (BUSM049) No. of responses = 12 (23.08%)



# Legend

Question text



n=No. of responses av.=Mean md=Median dev.=Std. Dev. ab.=Abstention


Page 1



Description of quality symbol

Mean value is below the quality guideline.

Mean is within the range of tolerance for the quality guideline.






Leadership in the Social and Public Sectors (BUSM149) No. of responses = 16 (22.54%)



# Legend

Question text



n=No. of responses av.=Mean md=Median dev.=Std. Dev. ab.=Abstention

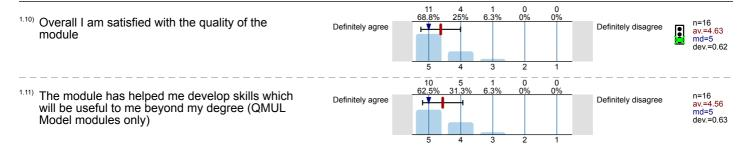


Description of quality symbol

Mean value is below the quality guideline.

Mean is within the range of tolerance for the quality guideline.





Management Consulting (BUSM111) No. of responses = 39 (31.2%)



# Legend

Question text




n=No. of responses av.=Mean md=Median dev.=Std. Dev. ab.=Abstention

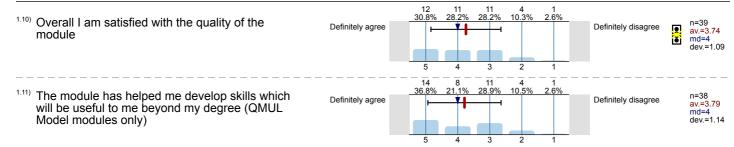


Description of quality symbol

Mean value is below the quality guideline.

Mean is within the range of tolerance for the quality quideline.





Managing Heritages at Historic Royal Palaces (BUSM164) No. of responses = 7 (41.18%)



# Legend

Question text



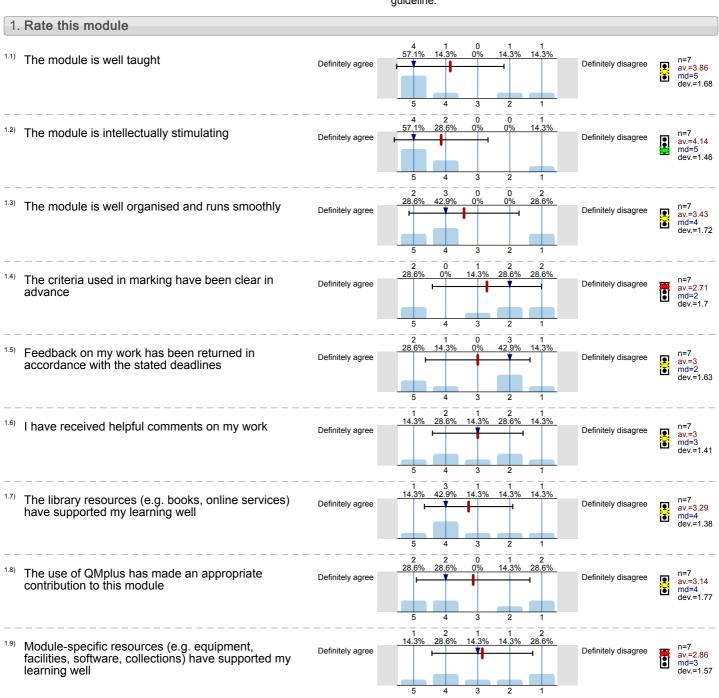
n=No. of responses av.=Mean md=Median dev.=Std. Dev. ab.=Abstention

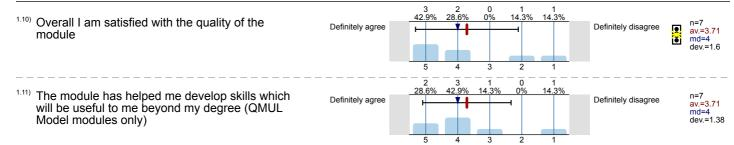


Description of quality symbol

Mean value is below the quality guideline.

Mean is within the range of tolerance for the quality guideline.






Masterclass in Business Analytics (BUSM131) No. of responses = 12 (42.86%)



# Legend

Question text




n=No. of responses av.=Mean md=Median dev.=Std. Dev. ab.=Abstention

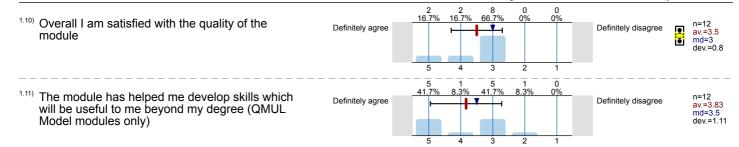


Description of quality symbol

Mean value is below the quality guideline.

Mean is within the range of tolerance for the quality quideline.





Multinationals and Global Business (BUSM028) No. of responses = 26 (34.67%)



# Legend

Question text



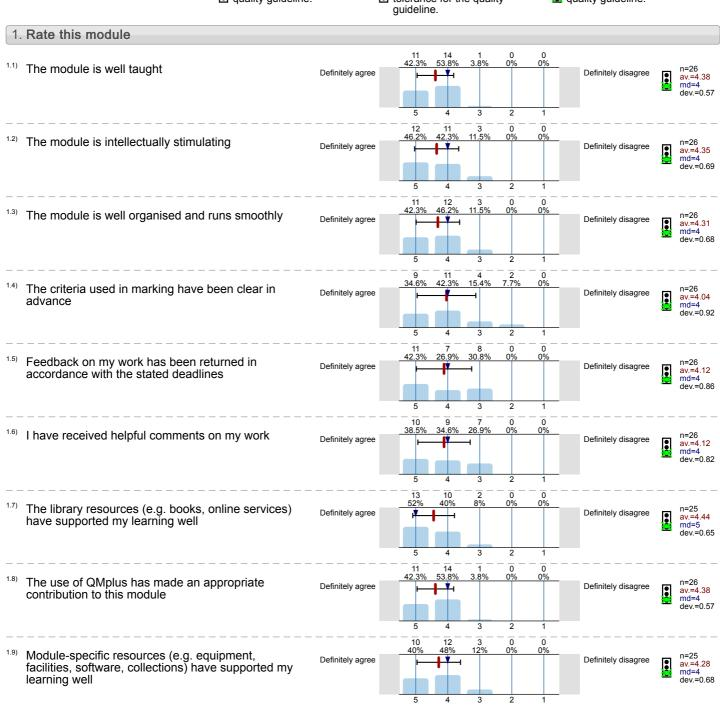
n=No. of responses av.=Mean md=Median dev.=Std. Dev. ab.=Abstention

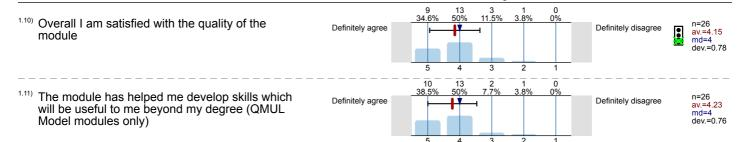


Description of quality symbol

Mean value is below the quality guideline.

Mean is within the range of tolerance for the quality guideline.





New Product Development and Business Ecosystems (BUSM084) No. of responses = 33 (28.7%)



# Legend

Question text



n=No. of responses av.=Mean md=Median dev.=Std. Dev. ab.=Abstention

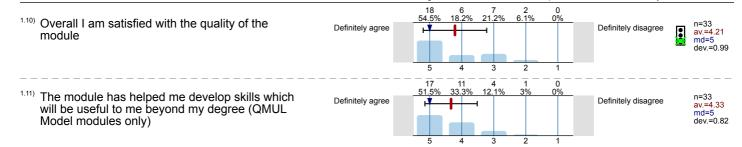


Description of quality symbol

Mean value is below the quality guideline.

Mean is within the range of tolerance for the quality






Organisational Development & Transformation (BUSM109) No. of responses = 7 (41.18%)



# Legend

Question text



n=No. of responses av.=Mean md=Median dev.=Std. Dev. ab.=Abstention

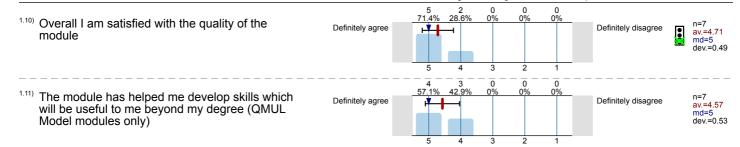


Description of quality symbol

Mean value is below the quality guideline.

Mean is within the range of tolerance for the quality guideline.



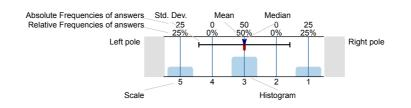


Project Management (BUSM141) No. of responses = 11 (42.31%)



# Legend

Question text



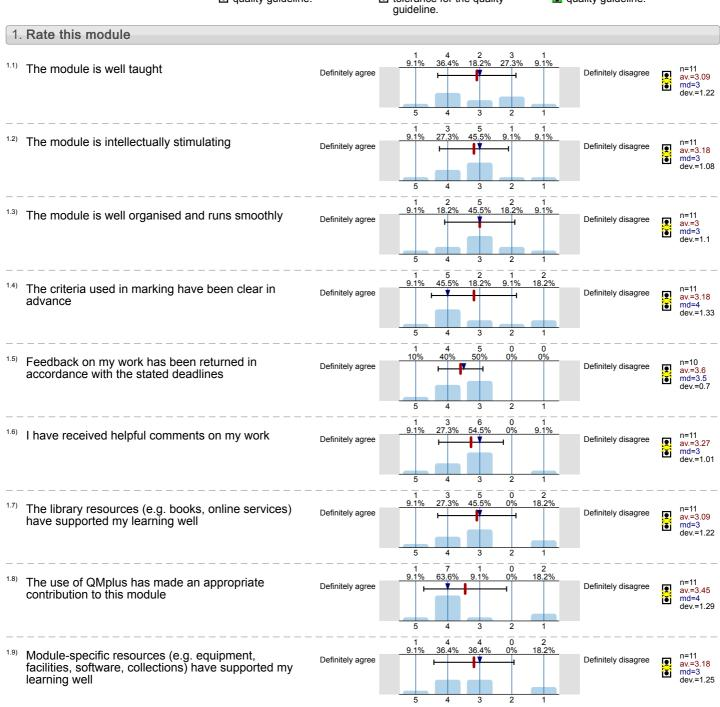
n=No. of responses av.=Mean md=Median dev.=Std. Dev. ab.=Abstention

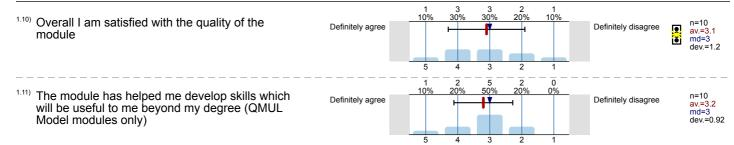


Description of quality symbol

Mean value is below the quality guideline.

Mean is within the range of tolerance for the quality quideline.





Research Methods for Accounting (BUSM143) No. of responses = 31 (42.47%)



# Legend

Question text




n=No. of responses av.=Mean md=Median dev.=Std. Dev. ab.=Abstention

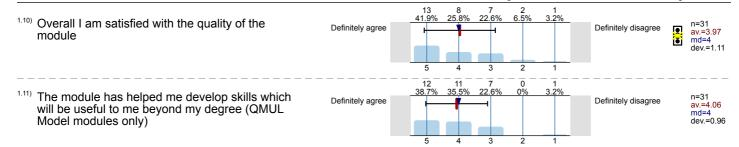


Description of quality symbol

Mean value is below the quality guideline.

Mean is within the range of tolerance for the quality guideline.






Research Methods for Human Resources Management (BUSM144) No. of responses = 9 (17.65%)



# Legend

Question text



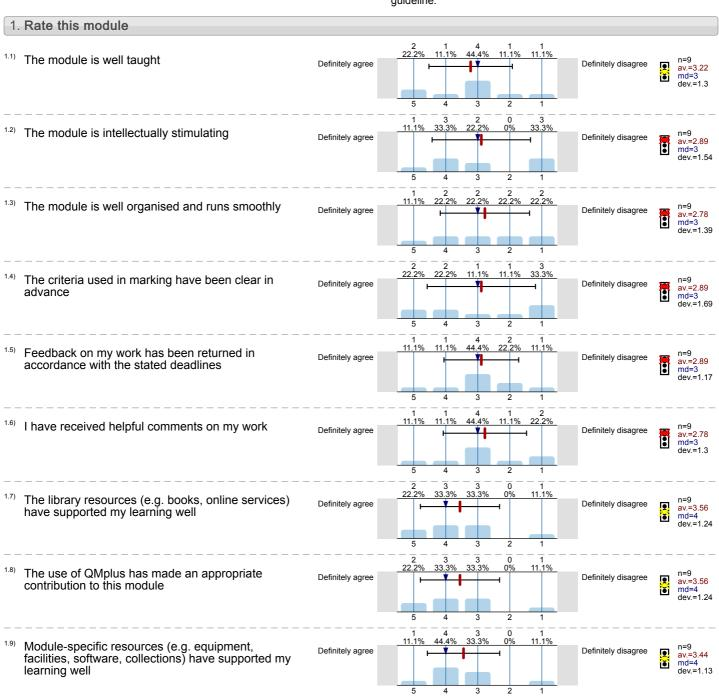
n=No. of responses av.=Mean md=Median dev.=Std. Dev. ab.=Abstention

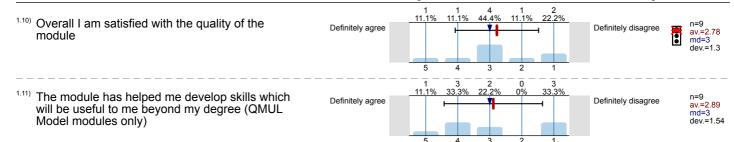


Description of quality symbol

Mean value is below the quality guideline.

Mean is within the range of tolerance for the quality quideline.






Research Methods for Management (BUSM145) No. of responses = 77 (44.77%)



# Legend

Question text



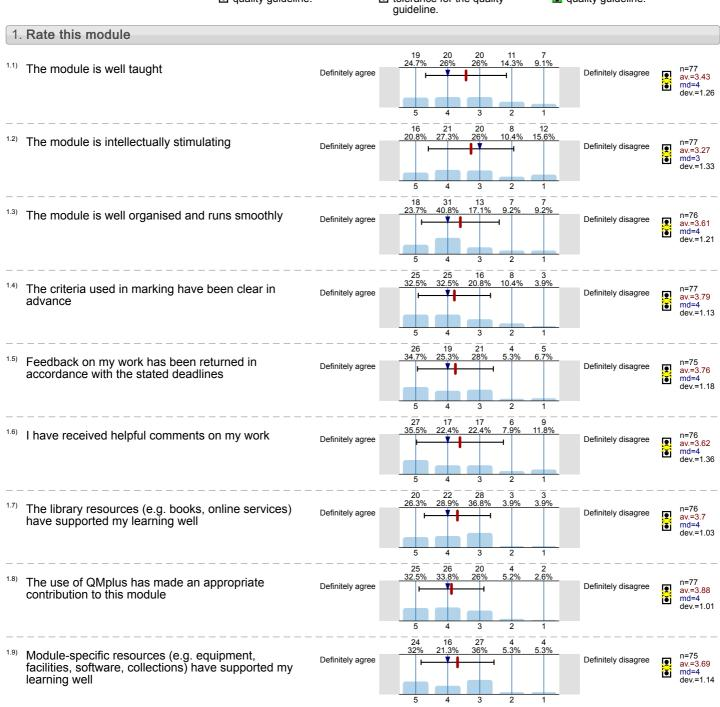
n=No. of responses av.=Mean md=Median dev.=Std. Dev. ab.=Abstention

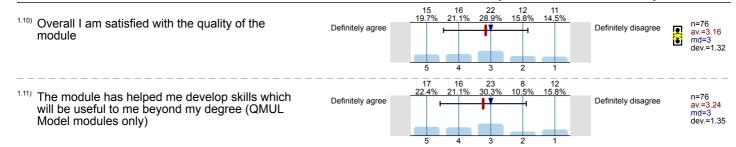


Description of quality symbol

Mean value is below the quality guideline.

Mean is within the range of tolerance for the quality guideline.





Research Methods for Marketing (BUSM098) No. of responses = 31 (19.25%)



# Legend

Question text



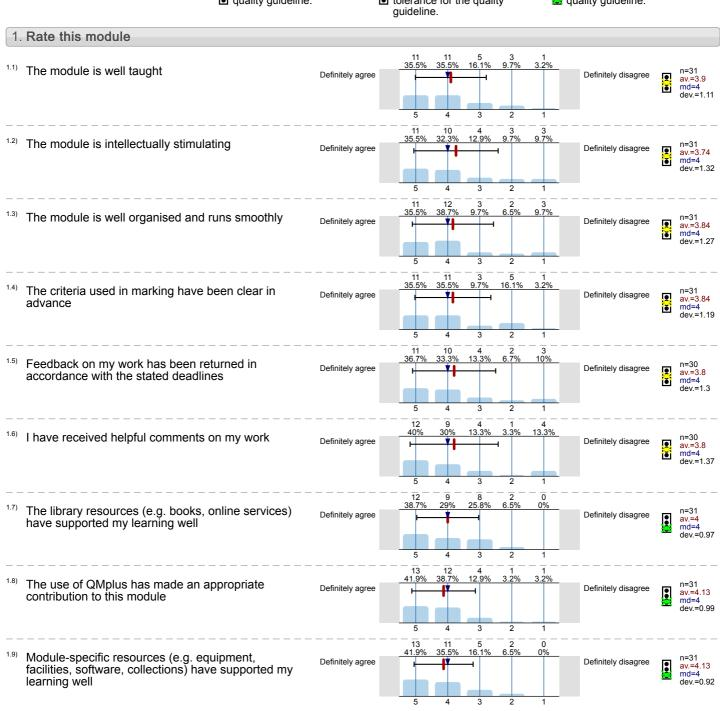
n=No. of responses av.=Mean md=Median dev.=Std. Dev. ab.=Abstention

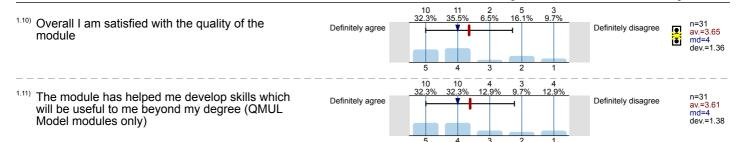


Description of quality symbol

Mean value is below the quality guideline.

Mean is within the range of tolerance for the quality quideline.






Risk and Crisis Management (BUSM117) No. of responses = 25 (43.1%)



# Legend

Question text



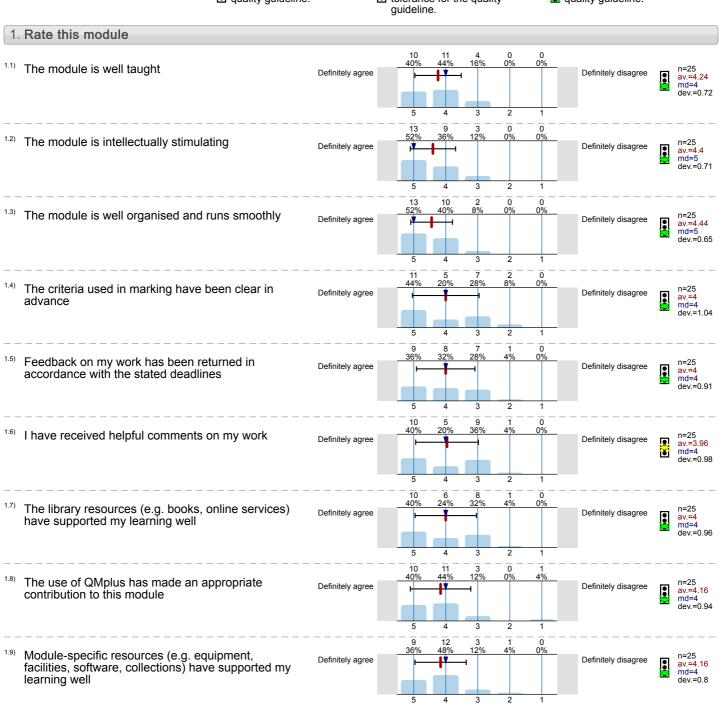
n=No. of responses av.=Mean md=Median dev.=Std. Dev. ab.=Abstention

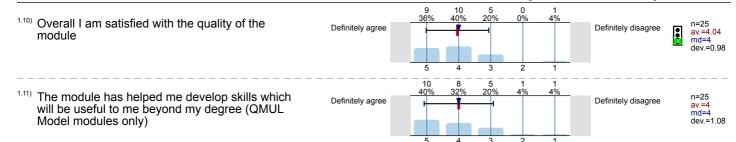


Description of quality symbol

Mean value is below the quality guideline.

Mean is within the range of tolerance for the quality guideline.






Selected Issues in Commercial and Company Law (BUSM179) No. of responses = 15 (100%)



# Legend

Question text



n=No. of responses av.=Mean md=Median dev.=Std. Dev. ab.=Abstention

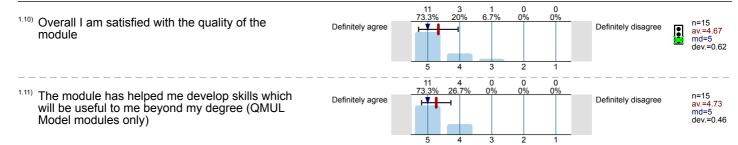


Description of quality symbol

Mean value is below the quality guideline.

Mean is within the range of tolerance for the quality guideline.





Social and Political Marketing (BUSM095) No. of responses = 26 (27.08%)



# Legend

Question text



n=No. of responses av.=Mean md=Median dev.=Std. Dev. ab.=Abstention

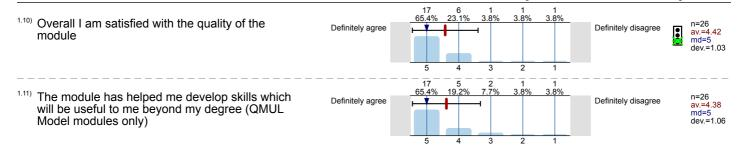


Description of quality symbol

Mean value is below the quality guideline.

Mean is within the range of tolerance for the quality guideline.





Social and Sustainable Innovation (BUSM146) No. of responses = 24 (27.27%)



# Legend

Question text



n=No. of responses av.=Mean md=Median dev.=Std. Dev. ab.=Abstention



Description of quality symbol

Mean value is below the quality guideline.

Mean is within the range of tolerance for the quality guideline.

