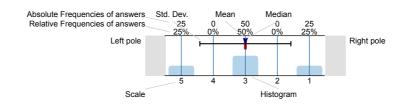
Creative\_Writing\_1\_ESH4100\_Sem2\_2018-19 () Seminar Leader: No. of responses = 35 (%)



# Legend

Question text



n=No. of responses av.=Mean md=Median dev.=Std. Dev. ab.=Abstention



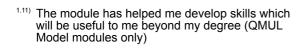
Description of quality symbol

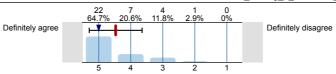
Mean value is below the quality guideline.

Mean is within the range of tolerance for the quality guideline. Mean value is within the quality guideline.

#### guideline. 1. Rate this module The module is well taught n=34 Definitely agree Definitely disagree av.=4.68 md=5 dev.=0.64 26 76.5% 17.6% 1.3) The module is well organised and runs smoothly n=34 av.=4.71 md=5 Definitely agree Definitely disagree dev.=0.58 3 33.3% 57.6% n=33 av.=4.45 md=5 dev.=0.75 The criteria used in marking on the module have Definitely agree Definitely disagree been made clear in advance 29 85.3% 11.8% Feedback on my work has been returned in n=34 av.=4.82 md=5 Definitely agree Definitely disagree accordance with the stated deadlines dev.=0.46 28 80% <sup>1.6)</sup> I have received helpful comments on my work n=35 av.=4.77 md=5 dev.=0.49 Definitely agree Definitely disagree n The library resources (e.g. books, online services) n=34 Definitely agree av.=3.76 md=4 dev.=0.96 Definitely disagree have supported my learning well 26.5% 14.7% 55.9% n=34 av.=4.35 md=5 dev.=0.85 The use of QMplus has made an appropriate Definitely agree Definitely disagree Н contribution to this module 30.3% 21.2% 45.5% Module-specific resources (e.g. equipment, n=33 av.=3.79 md=4 dev.=0.93 Definitely agree Definitely disagree facilities, software, collections) have supported my įĕį learning well 1.10) Overall I am satisfied with the quality of the n=35 av.=4.6 md=5 dev.=0.81 Definitely agree Definitely disagree module

n=34 av.=4.47 md=5 dev.=0.83



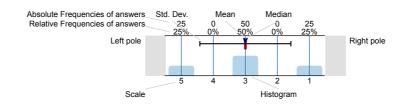


Literatures\_in\_Time\_ESH110\_Sem2\_2018-19 () Seminar Leader: No. of responses = 105 (%)



# Legend

Question text



n=No. of responses av.=Mean md=Median dev.=Std. Dev. ab.=Abstention




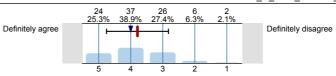
Description of quality symbol

Mean value is below the quality guideline.

Mean is within the range of tolerance for the quality guideline. Mean value is within the quality guideline.

#### guideline. 1. Rate this module The module is well taught n=103 Definitely agree Definitely disagree av.=4.38 md=5 dev.=0.93 53 54.1% 33.7% 1.3) The module is well organised and runs smoothly n=98 av.=4.35 md=5 Definitely agree H Definitely disagree dev.=0.9 5 19.6% 27.8% 43.3% n=97 av.=3.88 md=4 dev.=0.97 The criteria used in marking on the module have Definitely agree Definitely disagree • been made clear in advance ۱ Feedback on my work has been returned in n=100 Definitely agree Definitely disagree av.=4.41 md=5 dev.=0.9 accordance with the stated deadlines 57.6% <sup>1.6)</sup> I have received helpful comments on my work Definitely agree Definitely disagree av.=4.36 md=5 dev.=0.95 n=102 av.=3.68 md=4 dev.=0.94 The library resources (e.g. books, online services) Definitely agree Definitely disagree have supported my learning well 43 26 n=100 av.=3.92 md=4 dev.=0.86 The use of QMplus has made an appropriate Definitely agree Definitely disagree contribution ĕ to this module 41% Module-specific resources (e.g. equipment, n=100 av.=3.69 md=4 dev.=0.95 Definitely agree Definitely disagree facilities, software, collections) have supported my įĕį learning well 10 1.10) Overall I am satisfied with the quality of the n=102 av.=4.26 md=4 Definitely agree Definitely disagree module dev.=0.93



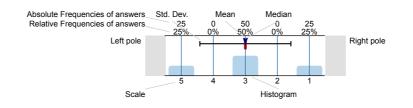


Narrative\_ESH123\_Sem2\_2018-19 () Seminar Leader: No. of responses = 123 (%)



# Legend

Question text



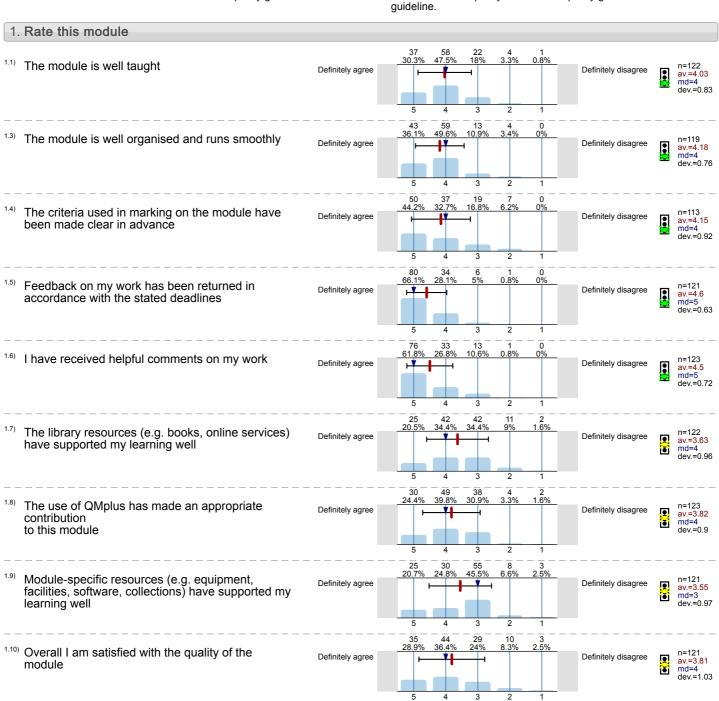
n=No. of responses av.=Mean md=Median dev.=Std. Dev. ab.=Abstention

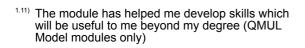


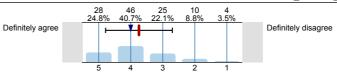
Description of quality symbol

Mean value is below the quality guideline.

Mean is within the range of tolerance for the quality guideline. Mean value is within the quality guideline.







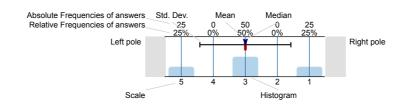
n=113 av.=3.74 md=4 dev.=1.04

### RTI\_ESH102\_Sem2\_2018-19 () Seminar Leader: No. of responses = 159 (%)



# Legend

Question text



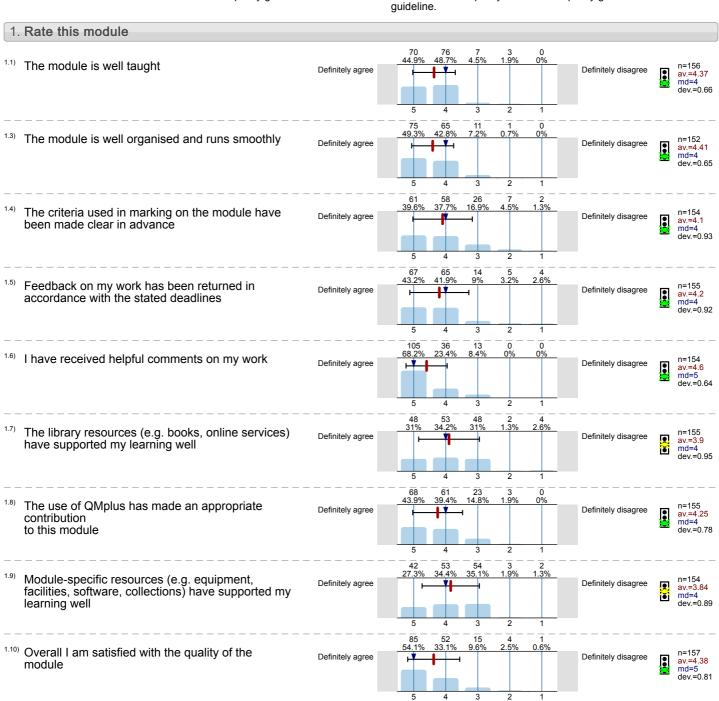
n=No. of responses av.=Mean md=Median dev.=Std. Dev. ab.=Abstention




Description of quality symbol

Mean value is below the quality guideline.

Mean is within the range of tolerance for the quality quideline. Mean value is within the quality guideline.



n=153 av.=4.33 md=5 dev.=0.86



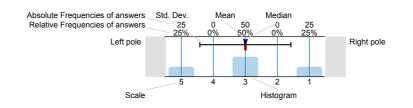


Shakespeare ESH101 Sem2 2018-19() Seminar Leader: No. of responses = 144 (%)



# Legend

Question text



n=No. of responses av.=Mean md=Median dev.=Std. Dev. ab.=Abstention



Description of quality symbol

Mean value is below the quality guideline.

Mean is within the range of tolerance for the quality

Mean value is within the quality guideline.



