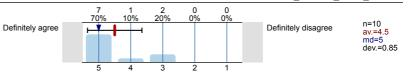
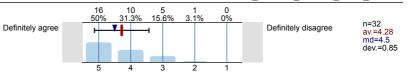


Description of quality symbol 👘 Mean value is below the 📮 Mean is within the range of 💽 Mean	ab.=Abstention
Description of quality symbol 🛛 📅 Mean value is below the 💽 Mean is within the range of 🔹 💽 Mean	Quality index
Description of quality symbol quality guideline.	n value is within the ty guideline.
1. Rate this module	
1.1) The module is well taught Definitely agree $5 + 5 + 5 + 5 + 5 + 5 + 5 + 5 + 5 + 5 $	efinitely disagree n=12 av.=4.08 md=4 dev.=1.08
^{1.3)} The module is well organised and runs smoothly Definitely agree	efinitely disagree av.=3.55 md=4 dev.=1.21
$^{1.4)}$ The criteria used in marking on the module have $\frac{27.3\%}{27.3\%} \frac{27.3\%}{36.4\%} \frac{36.4\%}{9.1\%} \frac{9.1\%}{0\%}$	efinitely disagree n=11 av.=3.73 md=4 dev.=1.01
$\begin{array}{cccccccccccccccccccccccccccccccccccc$	efinitely disagree n=11 av.=4.09 md=4 dev.=0.83
^{1.6)} I have received helpful comments on my work Definitely agree 50% 16.7% 33.3% 0% 0% 0% 5 4 3 2 1	efinitely disagree n=12 av.=4.17 md=4.5 dev.=0.94
$\frac{4}{36.4\%}$ $\frac{5}{45.5\%}$ $\frac{2}{18.2\%}$ $\frac{0}{0\%}$	efinitely disagree n=11 av.=4.18 md=4 dev.=0.75
$\begin{array}{cccccccccccccccccccccccccccccccccccc$	efinitely disagree n=11 av.=4.09 md=4 dev.=0.7
$\begin{array}{c} 1.9 \\$	efinitely disagree n=11 av.=4.18 md=4 dev.=0.87
^{1.10)} Overall I am satisfied with the quality of the module $Definitely agree$ $from 0 = 0$	efinitely disagree n=12 av.=4.25 md=4.5 dev.=0.87



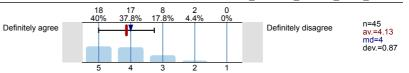


Legend Question text	Absolute Frequencies of an Relative Frequencies of an Left		0 50 0% 50% 4 3	edian 0 25 0% 25% 2 2 1 togram	R	ight pole	av= mdd dev. ab.=	o. of re Mean Media =Std. I Abster	Dev. ntion
Description of quality symbol	DI Providencia de la composición de la composi Composición de la composición de la comp	pelow the e.	Mean is with tolerance for guideline.	in the rang the quality	ge of y	P M	lean value is with uality guideline.	in the	9
1. Rate this module									
^{1.1)} The module is well taught		Definitely agree	26 10 70.3% 27%	<u>4 2.7%</u>	00%	0	Definitely disagree		n=37 av.=4.68 md=5 dev.=0.53
^{1.3)} The module is well organis	ed and runs smoothly	Definitely agree	24 11 68.6% 31.4			0	Definitely disagree	•	n=35 av.=4.69 md=5 dev.=0.47
^{1.4)} The criteria used in marking been made clear in advance	g on the module have e	Definitely agree		5 <u>% 15.2%</u> 	2 6.1%	0 0%	Definitely disagree		n=33 av.=4.12 md=4 dev.=0.89
^{1.5)} Feedback on my work has accordance with the stated	been returned in deadlines	Definitely agree	7 12 21.2% 36.4 5 4	39.4% 1 3 1 3 1 3 1 1 1 1 1 1 1 1	- <u>1</u> 3% 2	0	Definitely disagree		n=33 av.=3.76 md=4 dev.=0.83
^{1.6)} I have received helpful con	nments on my work	Definitely agree			2	0	Definitely disagree	•	n=35 av.=3.86 md=4 dev.=0.85
^{1.7)} The library resources (e.g. have supported my learning	books, online services) g well	Definitely agree		6 % 17.1%	2	 0%	Definitely disagree		n=35 av.=3.94 md=4 dev.=1.08
^{1.8)} The use of QMplus has ma contribution to this module	ide an appropriate	Definitely agree		2 % 5.7%			Definitely disagree		n=35 av.=4.37 md=4 dev.=0.6
^{1.9)} Module-specific resources facilities, software, collectic learning well	(e.g. equipment, ons) have supported my	Definitely agree				0 0% 1	Definitely disagree		n=35 av.=4.14 md=4 dev.=0.88
^{1.10)} Overall I am satisfied with t module	he quality of the	Definitely agree	$ \begin{array}{c} 22 \\ 61.1\% \\ 30.6 \\ 5 \\ 4 \end{array} $	2 % <u>5.6%</u> 1 3	1 2.8% 2	0 0%	Definitely disagree		n=36 av.=4.5 md=5 dev.=0.74



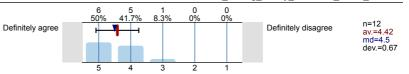


Legend Absolute Frequencies of a Relative Fr		Mean Median 0% 50% 0% 25% 4 3 2 1 Histogram	Right pole	n=No. of responses av.=Mean md=Median dev.=Std. Dev. ab.=Abstention
Description of quality symbol	below the	Mean is within the range of tolerance for the quality	M	ean value is within the Jality guideline.
		guideline.		
1. Rate this module		20 20 0 0	0	
^{1.1)} The module is well taught	Definitely agree	$\begin{array}{cccccccccccccccccccccccccccccccccccc$	0 0% 1	Definitely disagree av.=4.59 md=5 dev.=0.5
^{1.3)} The module is well organised and runs smoothly	Definitely agree	28 15 2 0 62.2% 33.3% 4.4% 0%	0% 0%	Definitely disagree n=45 av.=4.58 md=5 dev.=0.58
 ^{1.4)} The criteria used in marking on the module have been made clear in advance 	Definitely agree	$5 \ 4 \ 3 \ 2$ $24 \ 14 \ 7 \ 3$ $50\% \ 29.2\% \ 14.6\% \ 6.3\%$ $5 \ 4 \ 3 \ 2$	1 0% 0% 1	Definitely disagree av.=4.23 md=4.5 dev.=0.93
^{1.5)} Feedback on my work has been returned in accordance with the stated deadlines	Definitely agree	26 11 8 2 54.2% 22.9% 16.7% 4.2%	1 2.1% 1	Definitely disagree av.=4.23 md=5 dev.=1.02
^{1.6)} I have received helpful comments on my work	Definitely agree	27 14 5 0 57.4% 29.8% 10.6% 0% 5 4 3 2	1 2.1% 1	Definitely disagree av.=4.4 md=5 dev.=0.85
 ^{1.7)} The library resources (e.g. books, online services) have supported my learning well 	Definitely agree	10 19 15 2 20.4% 38.8% 30.6% 4.1% 5 4 3 2	3 6.1%	Definitely disagree av.=3.63 md=4 dev.=1.05
^{1.8)} The use of QMplus has made an appropriate contribution to this module	Definitely agree	20 19 8 1 41.7% 39.6% 16.7% 2.1%		Definitely disagree n=48 av.=4.21 md=4 dev.=0.8
^{1.9)} Module-specific resources (e.g. equipment, facilities, software, collections) have supported my learning well	Definitely agree	$ \begin{array}{cccccccccccccccccccccccccccccccccccc$	1	Definitely disagree md=47 av.=4.04 md=4 dev.=0.88
^{1.10)} Overall I am satisfied with the quality of the module	Definitely agree	3 4 3 2 29 17 2 1 59.2% 34.7% 4.1% 2% 4 5 4 3 2	0 0% 1	Definitely disagree av.=4.51 md=5 dev.=0.68





	egend Absolute Frequenc Relative Frequenc	ies of answers Std. Dev. ies of answers 25 Left pole 5 Scale	Mean Median 0 50 0 25 0% 50% 0% 25% 4 3 2 1 Histogram	Right pole	n=No. of responses av.=Mean md=Median dev.=Std. Dev. ab.=Abstention
De	scription of quality symbol	lue is below the Jideline.	Mean is within the range of tolerance for the quality	I Me	Quality index
1.	Rate this module		guideline.		
1.1)	The module is well taught	Definitely agree	$ \begin{array}{cccccccccccccccccccccccccccccccccccc$	0	Definitely disagree n=13 av.=4.69 md=5 dev.=0.63
— — 1.3)	The module is well organised and runs smooth	Ly Definitely agree	5 4 3 2		Definitely disagree n=13 av.=4.69 md=5 dev.=0.48
1.4)	The criteria used in marking on the module hav been made clear in advance	/C Definitely agree	3 2 4 3 $2^{5\%}$ 16.7% 33.3% 25% 16.7% 33.3% 25% 5 4 3 2	1	Definitely disagree n=12 av.=3.42 md=3 dev.=1.16
1.5)	Feedback on my work has been returned in accordance with the stated deadlines	Definitely agree	$\begin{array}{c ccccccccccccccccccccccccccccccccccc$		Definitely disagree n=13 av.=4.77 md=5 dev.=0.44
 1.6)	I have received helpful comments on my work	Definitely agree	9 2 2 0 69.2% 15.4% 15.4% 0%		Definitely disagree n=13 av=4.54 md=5 dev.=0.78
 1.7)	The library resources (e.g. books, online servic have supported my learning well	es) Definitely agree	5 4 3 2 5 1 6 0 38.5% 7.7% 46.2% 0%	1	Definitely disagree n=13 av.=3.69 md=3 dev.=1.25
1.8)	The use of QMplus has made an appropriate contribution to this module	Definitely agree	5 4 3 2 10 2 1 0 76.9% 15.4% 7.7% 0%		Definitely disagree av.=4.69 md=5 dev.=0.63
— — 1.9)	Module-specific resources (e.g. equipment, facilities, software, collections) have supported learning well	Definitely agree	5 4 3 2 $38.5% 30.8% 30.8% 0%$ $5 4 3 2$		Definitely disagree n=13 av=4.08 md=4 dev.=0.86
— — 1.10)	Overall I am satisfied with the quality of the module	Definitely agree	6 6 1 0 46.2% 46.2% 7.7% 0%	0%	Definitely disagree n=13 av.=4.38 md=4 dev.=0.65
1.10)		Definitely agree	$\begin{array}{c ccccccccccccccccccccccccccccccccccc$		Definitely disagree

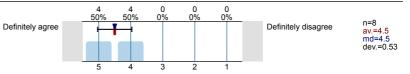


English and Drama

Black and Asian Writing in Britain (ESH289) No. of responses = 9 (50%)

		Queen University of Lo	
--	--	---------------------------	--

Legend Question text			Mean Media 0 50 00 0% 50% 0% 4 3 2 Histog	25 25% 	Right pole	av.=N md=I dev.=	o. of responses /lean Vedian •Std. Dev. Abstention
						_	ity index
Description of quality symbol	Mean value is t quality guideling	pelow the e.	Mean is within to tolerance for the guideline.	the range of e quality	Ma Gu	ean value is withi ality guideline.	n the
1. Rate this module							
^{1.1)} The module is well taught		Definitely agree	8 1 88.9% 11.1%	0 0 0% 0% 3 2	0	Definitely disagree	n=9 av.=4.89 md=5 dev.=0.33
^{1.3)} The module is well organised	and runs smoothly	Definitely agree	7 1 77.8% 11.1%		0%	Definitely disagree	n=9 av.=4.67 md=5 dev.=0.71
 ^{1.4)} The criteria used in marking of been made clear in advance 	on the module have	Definitely agree	5 4 $44.4% 33.3%$ $5 4$	$ \begin{array}{c} 3 \\ -\frac{2}{2} \\ 22.2\% \\ 0\% \\ -1 \\ 3 \\ 2 \end{array} $		Definitely disagree	n=9 av.=4.22 md=4 dev.=0.83
^{1.5)} Feedback on my work has be accordance with the stated de	en returned in eadlines	Definitely agree		$-\frac{1}{2}$ $-\frac{1}{0}$ $-\frac{1}{0}$ $-\frac{1}{22.2\%}$ 0% $-\frac{1}{1}$ $-\frac{1}{3}$ $-\frac{1}{2}$	0 0% 1	Definitely disagree	n=9 av.=4.22 md=4 dev.=0.83
^{1.6)} I have received helpful comm	ents on my work	Definitely agree	6 66.7% 22.2% 5 4	1.1% 0% 3 2	0% 0% 1	Definitely disagree	n=9 av.=4.56 md=5 dev.=0.73
^{1.7)} The library resources (e.g. bo have supported my learning v	oks, online services) vell	Definitely agree	5 4	$-\frac{3}{3}$ $-\frac{1}{0}$ 33.3% $0%-13$ 2	0% 1	Definitely disagree	n=9 av.=4.22 md=5 dev.=0.97
 ^{1.8)} The use of QMplus has made contribution to this module 	e an appropriate	Definitely agree	5 4	-0 - 1 - 1 - 1 - 0 - 1 - 0 - 1 - 1 - 0 - 1 - 1	0% 1	Definitely disagree	n=9 av.=4.33 md=5 dev.=1
^{1.9} Module-specific resources (e. facilities, software, collections learning well	g. equipment, b) have supported my	Definitely agree	5 3 55.6% 33.3%	1 0 11.1% 0%	0% 0% 1	Definitely disagree	n=9 av.=4.44 md=5 dev.=0.73
^{1.10)} Overall I am satisfied with the module	quality of the	Definitely agree	7 2 77.8% 22.2%		0%	Definitely disagree	n=9 av.=4.78 md=5 dev.=0.44

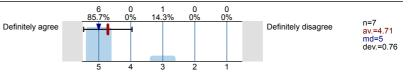


English and Drama


Chaucer: Telling Medieval Tales (ESH282) No. of responses = 8 (44.44%)



	gend Absolute Frequencies Relative Frequencies	of answers Std. Dev. of answers 25 Left pole 5 Scale	Mean Median 0 50 0 25 50% 0% 25% 4 3 2 1 Histogram	Right pole	n=No. of responses av.=Mean md=Median dev.=Std. Dev. ab.=Abstention
					Quality index
Des	scription of quality symbol	e is below the eline.	Mean is within the range of tolerance for the quality guideline.	P Me	ean value is within the ality guideline.
1.	Rate this module				
1.1)	The module is well taught	Definitely agree	7 12.5% 0% 0% 87.5% 12.5% 0% 0% 5 4 3 2	0 0%	Definitely disagree n=8 av.=4.88 dev.=0.35
— — 1.3)	The module is well organised and runs smoothly	Definitely agree	7 1 0 0 87.5% 12.5% 0% 0% 5 4 3 2		Definitely disagree n=8 av.=4.88 md=5 dev.=0.35
— — 1.4)	The criteria used in marking on the module have been made clear in advance	Definitely agree	5 4 3 2		Definitely disagree av.=4.63 av.=0.52
— — 1.5)	Feedback on my work has been returned in accordance with the stated deadlines	Definitely agree	$ \begin{array}{c ccccccccccccccccccccccccccccccccccc$		Definitely disagree av.=5 md=5 dev.=0
— — 1.6)	I have received helpful comments on my work	Definitely agree	7 1 0 0 87.5% 12.5% 0% 0%		Definitely disagree av.=4.88 dev.=0.35
1.7)	The library resources (e.g. books, online services have supported my learning well) Definitely agree	5 4 3 2 25% 50% 25% 0% 5 4 3 2		Definitely disagree av.=4 md=4 dev.=0.76
	The use of QMplus has made an appropriate contribution to this module	Definitely agree	5 - 4 - 3 - 2 75% - 25% - 0% - 0% 5 - 4 - 3 - 2		Definitely disagree n=8 av.=4.75 md=5 dev.=0.46
	Module-specific resources (e.g. equipment, facilities, software, collections) have supported m learning well	Definitely agree Y	5 4 3 2 5 4 3 2		Definitely disagree n=7 av.=4.43 md=5 dev.=0.79
	Overall I am satisfied with the quality of the module	Definitely agree	87.5% 12.5% 0% 0% 5 4 3 2	0%	Definitely disagree av.=4.88 md=5 dev.=0.35




English and Drama Costume Drama (DRA264) No. of responses = 17 (80.95%)				<u>k</u>	Queen University of Lo	Mary
Legend Question text	Absolute Frequencies of ar Relative Frequencies of ar Lefi		Mean Median 0 50 0 25 0% 0% 25% 4 3 2 1 Histogram	Right pole	av.=h mdt= dev: ab.=/	b. of responses Median Std. Dev. Abstention
Description of quality symbol	Mean value is l quality guidelin	below the e.	 Mean is within the range of tolerance for the quality guideline. 	Mea 💆 Mea	n value is withi ity guideline.	n the
1. Rate this module						
^{1.1)} The module is well taught		Definitely agree	13 0 0 0 100% 0% 0% 0% 5 4 3 2	0 [Definitely disagree	n=13 av.=5 md=5 dev.=0
^{1.3)} The module is well organised and	d runs smoothly	Definitely agree	8 4 2 0 57.1% 28.6% 14.3% 0%	0%	Definitely disagree	n=14 av.=4.43 md=5 dev.=0.76
 ^{1.4)} The criteria used in marking on the been made clear in advance 	ne module have	Definitely agree	$ \begin{array}{cccccccccccccccccccccccccccccccccccc$	0 	Definitely disagree	n=13 av.=4.38 md=4 dev.=0.65
^{1.5)} Feedback on my work has been accordance with the stated deadl	returned in ines	Definitely agree	$ \begin{array}{cccccccccccccccccccccccccccccccccccc$	0 	Definitely disagree	n=13 av.=4.23 md=5 dev.=0.93
^{1.6)} I have received helpful comments	s on my work	— — — — — — — — — — — — — — — — — — —	$ \begin{array}{cccccccccccccccccccccccccccccccccccc$	0 	Definitely disagree	n=13 av.=4.23 md=5 dev.=0.93
^{1.7)} The library resources (e.g. books have supported my learning well	, online services)	Definitely agree	$ \begin{array}{cccccccccccccccccccccccccccccccccccc$	0 	Definitely disagree	n=13 av.=4.23 md=4 dev.=0.83
 ^{1.8)} The use of QMplus has made an contribution to this module 	appropriate	Definitely agree	5 5 5 0 33.3% 33.3% 33.3% 0% 5 4 3 2	0	Definitely disagree	n=15 av.=4 md=4 dev.=0.85
^{1.9)} Module-specific resources (e.g. e facilities, software, collections) ha learning well	equipment, ave supported my	Definitely agree	5 5 2 0 38.5% 38.5% 15.4% 0% 5 4 3 2	1 7.7%	Definitely disagree	n=13 av.=4 md=4 dev.=1.15
^{1.10)} Overall I am satisfied with the qua module	ality of the	Definitely agree	10 2 0 0 83.3% 16.7% 0% 0%		Definitely disagree	n=12 av.=4.83 md=5 dev.=0.39




English and Drama

Early Modern Drama (ESH292) No. of responses = 8 (44.44%)

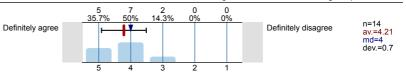
nswers 25 25%	Mean Median 0 50 0 25 0% 50% 0% 25% 4 3 2 1 Histogram	Right pole	av.=N md=N dev.= ab.=A	, of responses lean Aedian Std. Dev. \bstention
	-		_	to induce
				
Delow the ne.	 Idean is within the range of tolerance for the quality guideline. 	la M G	uality guideline.	n the
Definitely agree	$ \begin{array}{cccccccccccccccccccccccccccccccccccc$	0 0%	Definitely disagree	n=8 av.=4.5 md=4.5 dev.=0.53
Definitely agree	5 2 1 $062.5%$ $25%$ $12.5%$ $0%5$ 4 3 2		Definitely disagree	n=8 av.=4.5 md=5 dev.=0.76
Definitely agree	5 2 1 $062.5% 25\% 12.5\% 0\%5 4 3 2$	0 	Definitely disagree	n=8 av.=4.5 md=5 dev.=0.76
— — — — — — — — — — — — — — — — — — —			Definitely disagree	n=8 av.=4.75 md=5 dev.=0.46
Definitely agree	37.5% 62.5% 0% 0%	0	Definitely disagree	n=8 av.=4.38 md=4 dev.=0.52
Definitely agree	2 3 3 0 25% 37.5% 37.5% 0%	0%	Definitely disagree	n=8 av.=3.88 md=4 dev.=0.83
Definitely agree	4 2 2 0 50% 25% 25% 0%	0%	Definitely disagree	n=8 av.=4.25 md=4.5 dev.=0.89
Definitely agree	37.5% 37.5% 25% 0%	0%	Definitely disagree	n=8 av.=4.13 md=4 dev.=0.83
Definitely agree	$ \begin{array}{cccccccccccccccccccccccccccccccccccc$	0 	Definitely disagree	n=8 av.=4.5 md=4.5 dev.=0.53
	ft pole 25% 5 Scale 5 Scale 5 5 5 5 5 5 5 5 5 5 5 5 5	nswers 25 0% 50 0% 25% ft pole 5 4 3 2 1 below the net. Image: Scale Mean is within the range of tolerance for the quality guideline. Definitely agree 5 4 3 2 1 Definitely agree 5 4 3 2 1 Definitely agree 5 4 3 2 1 Definitely agree 5 4 3 2 0%	newers 25% 0% 50% 0% 25% tip ole 5 4 3 2 1 Scale Histogram Right pole below the ne. E Mean is within the range of tolerance for the quality guideline. Image: Construction of the second tolerance for the quality Image: Construction of the second tolerance for the quality Definitely agree 5 4 3 2 1 Definite	nevers 25% 0% 0% 0% 25% trole 5 4 3 2 1 Definitely agree 0 finitely agree 1 fi



English and Drama Queen Mary Global Shakespeare (ESH5001) No. of responses = 12 (66.67%) University of London Legend Absolute Frequencies of answers Std. Dev Mean Median Relative Frequencies of answers 25 0 50 0 0% 0% n=No. of responses Question text Left pole Right pole av =Mear md=Median dev.=Std. Dev. ab.=Abstention Scale Histogram Quality index Mean value is below the Mean is within the range of Mean value is within the Description of quality symbol quality guideline. • ē quality guideline. tolerance for the quality guideline. 1. Rate this module 6 0 0 2 16.7% 33 39 50% 0% 0% ^{1.1)} The module is well taught n=12 av.=4.17 md=4 Definitely agree Definitely disagree • dev.=0.72 5 Δ 3 2 4 0 33.3% 33.3% 1.3) 8.3% 25% 0% The module is well organised and runs smoothly n=12 Definitely agree Definitely disagree Ð av.=3.08 md=3 dev.=1 ē 0 16.7% 41 7% 0% 33.3% 8 3% 1.4) The criteria used in marking on the module have n=12 av.=3.25 md=4 dev.=1.36 Definitely agree Definitely disagree ۲ been made clear in advance ĕ 5 2 0 8 66.7% 16.7% 8.3% 8.3% 0% 1.5) Feedback on my work has been returned in n=12 av.=2.92 md=3 dev.=0.79 Definitely agree Definitely disagree accordance with the stated deadlines 1 5 4 3 2 1 00 0 10 83.3% 8.3% 8.3% 0% ^{1.6)} I have received helpful comments on my work n=12 Definitely agree av.=2.75 md=3 dev.=0.62 Definitely disagree ¥. 8 4 0 0 33.3% . 58.3% 8.3% 0% 0% 1.7) n=12 av.=4.25 md=5 dev.=0.97 The library resources (e.g. books, online services) Definitely agree Definitely disagree Ч • have supported my learning well 5 3 0 0 4 8 0 66.7% 0 0% 33.3% 0% 1.8) The use of QMplus has made an appropriate n=12 Definitely agree 1 Definitely disagree av.=4 md=5 dev.=1.48 • contribution to this module 5 0 33 . 3% 16.7% <u>33.3%</u> 16.7% 0 1.9) Module-specific resources (e.g. equipment, n=12 av.=3.67 md=3.5 dev.=1.15 Definitely agree Definitely disagree facilities, software, collections) have supported my Õ learning well 5 0 ^{1.10)} Overall I am satisfied with the quality of the 50% 25% 16.7% 8 0% n=12 av.=4.17 md=4.5 dev.=1.03 Definitely agree Definitely disagree V ŀ • module 5 3 2



English and Drama Queering Utopia (ESH275) No. of responses = 14 (77.78%)				<u>k</u>	QUEEN University of Lo	Mary
Legend Question text			Mean Median 0 50 0 25 0% 50% 0% 25% 4 3 2 1 Histogram	Right pole	av.=h md=1 dev.= ab.=/	of responses Itean Redian Std. Dev. Ubstention
Description of quality symbol	Mean value is t quality guideling	pelow the e.	 Mean is within the range tolerance for the quality guideline. 	e of 💽 Me	an value is withi ality guideline.	n the
1. Rate this module						
^{1.1)} The module is well taught		Definitely agree	7 6 0 53.8% 46.2% 0% 1 1 1 5 4 3	0 0 0% 0% 2 1	Definitely disagree	n=13 av.=4.54 md=5 dev.=0.52
^{.3)} The module is well organised and	d runs smoothly	— — — — — — — — — — — Definitely agree	10 3 0 76.9% 23.1% 0% 5 4 3	2 1	Definitely disagree	n=13 av.=4.77 md=5 dev.=0.44
^{1.4)} The criteria used in marking on the been made clear in advance	he module have	— — — — — — — — — — — Definitely agree	5 4 3	2 1	Definitely disagree	n=14 av.=4.36 md=5 dev.=0.84
⁵⁾ Feedback on my work has been accordance with the stated dead		Definitely agree	11 1 1 84.6% 7.7% 7.7% 5 4 3	2 1	Definitely disagree	n=13 av.=4.77 md=5 dev.=0.6
^{1.6)} I have received helpful comments	s on my work	— — — — — — — — — — — Definitely agree	6 5 3 42.9% 35.7% 21.4%	<u>0</u> 0% 0% 2 1	Definitely disagree	n=14 av.=4.21 md=4 dev.=0.8
^{1.7)} The library resources (e.g. books have supported my learning well	s, online services)	Definitely agree	$ \begin{array}{cccccccccccccccccccccccccccccccccccc$		Definitely disagree	n=12 av.=3.67 md=4 dev.=0.65
^{1.8)} The use of QMplus has made an contribution to this module	appropriate	Definitely agree	21.4% 64.3% 14.3% 5 4 3	2 1	Definitely disagree	n=14 av.=4.07 md=4 dev.=0.62
^{1.9} Module-specific resources (e.g. e facilities, software, collections) ha learning well	equipment, ave supported my	Definitely agree	$ \begin{array}{cccccccccccccccccccccccccccccccccccc$	2 1	Definitely disagree	n=14 av.=3.64 md=3.5 dev.=0.74
^{1.10)} Overall I am satisfied with the qua module	ality of the	Definitely agree	61.5% 38.5% 0%		Definitely disagree	n=13 av.=4.62 md=5 dev.=0.57



n=No. of responses av.=Mean md=Median dev.=Std. Dev. ab.=Abstention

Quality index

n=19

:

•

•

۲

Õ

•

:

:

:

:

Definitely disagree

av.=4.53 md=5 dev.=0.51

n=19 av.=4.32 md=4

dev.=0.75

n=17

n=19

av.=3.68 md=4 dev.=1.2

n=18 av.=4.22 md=4 dev.=0.88

n=18

av.=4.17 md=4 dev.=0.86

n=18 av.=4.44 md=4.5 dev.=0.62

n=18 av.=4.06 md=4 dev.=0.94

n=18 av.=4.33 md=4 dev.=0.59

av.=4.18 md=4 dev.=0.81

London: Walking the City ESH295 Sem2 2018-19 () Seminar Leader: No. of responses = 19 (%) Queen Mary University of London Legend Absolute Frequencies of answers Std. Dev Mear Median Relative Frequencies of answers 25 0 50 0 25 0% Question text Left pole Right pole 5 4 3 1 Scale Histogram Mean value is below the Mean is within the range of Mean value is within the Description of quality symbol quality guideline. tolerance for the quality quality guideline. guideline. 1. Rate this module 10 9 47.4% 0 0% 0 0 0% 1.1) The module is well taught Definitely agree Definitely disagree 2 10 8 0 0 42.1% 52.6% 0% 5.3% 09 ^{1.3)} The module is well organised and runs smoothly Definitely agree Definitely disagree -5 4 3 2 6 0 0 35.3% 23.5% 1.4) 41 .2% 0% 0% The criteria used in marking on the module have Definitely agree Definitely disagree been made clear in advance 6 31.6% 26 26.3% 10.5% 5 3% 3% 1.5) Feedback on my work has been returned in Definitely agree Definitely disagree accordance with the stated deadlines 0 38.9% 11 5.6% 44.4% .1% 0% ^{1.6)} I have received helpful comments on my work Definitely agree Definitely disagree 5 2 Δ 3 5 27.8% 0 0 8 5 44.4% 27.8% 1.7) The library resources (e.g. books, online services) Definitely agree Definitely disagree have supported my learning well 8 0 9 0 44.4% 5 6% 50% 0% 0% 1.8) The use of QMplus has made an appropriate Definitely agree Definitely disagree contribution to this module 5 3 6 4 0 38.9% 33.3% 22.2% 5.6% 0% 1.9) Module-specific resources (e.g. equipment, Definitely agree Definitely disagree facilities, software, collections) have supported my learning well

^{1.10)} Overall I am satisfied with the quality of the module

Definitely agree

10

Y

4

5.6%

3

55

5

0

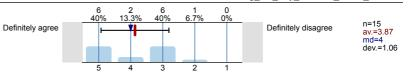
2

0

0

1

0



Absolute Frequencies of answers

Relative Frequencies of answers

Std. Dev

25

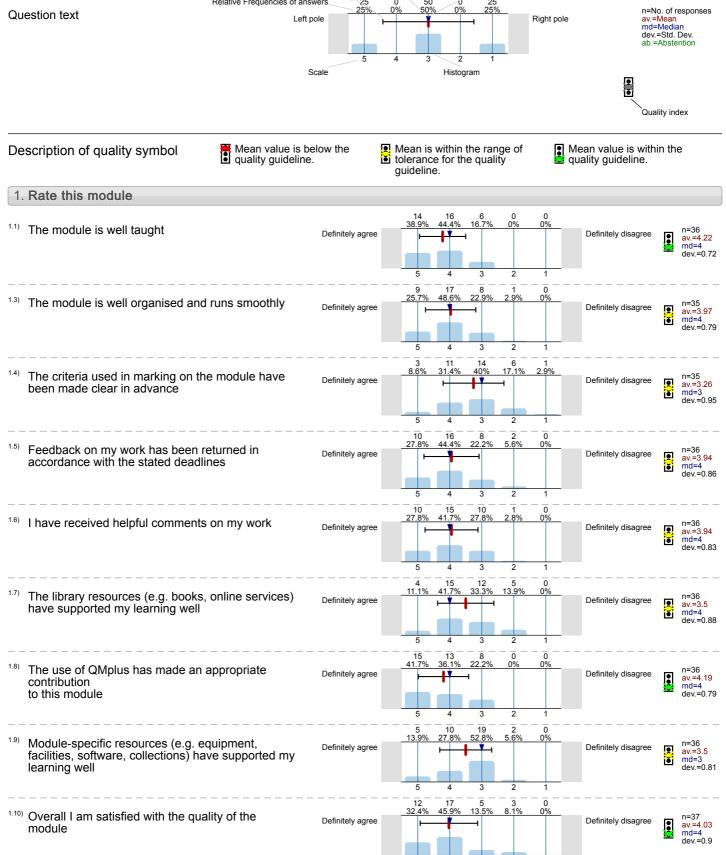
Mear

50

0

Legend





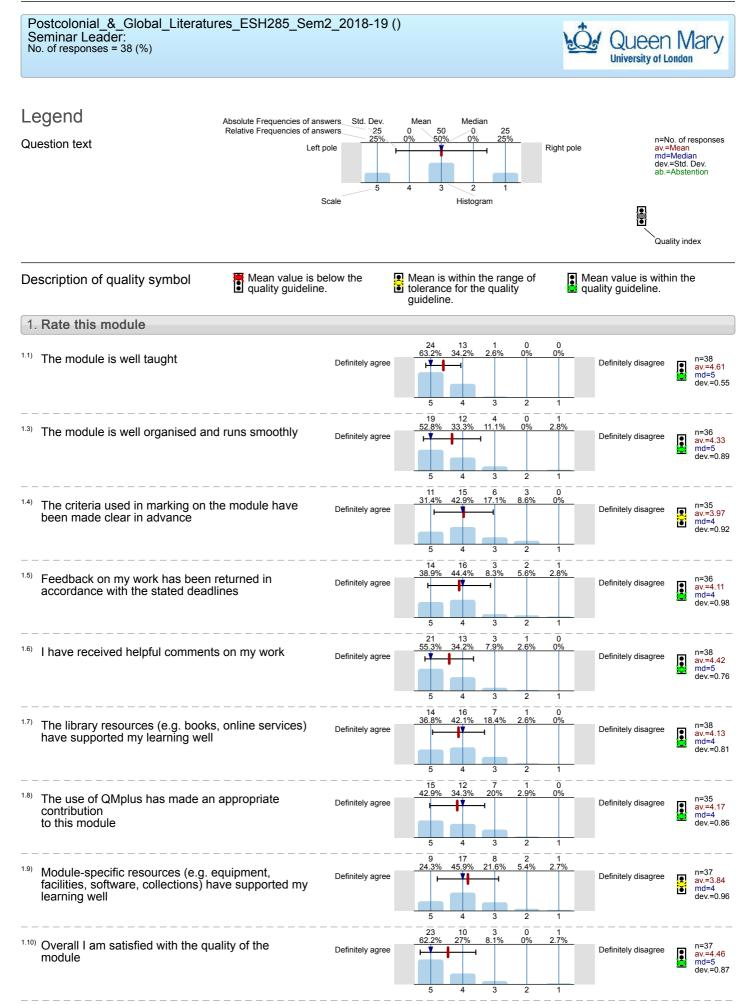
5

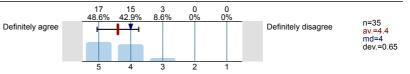
3

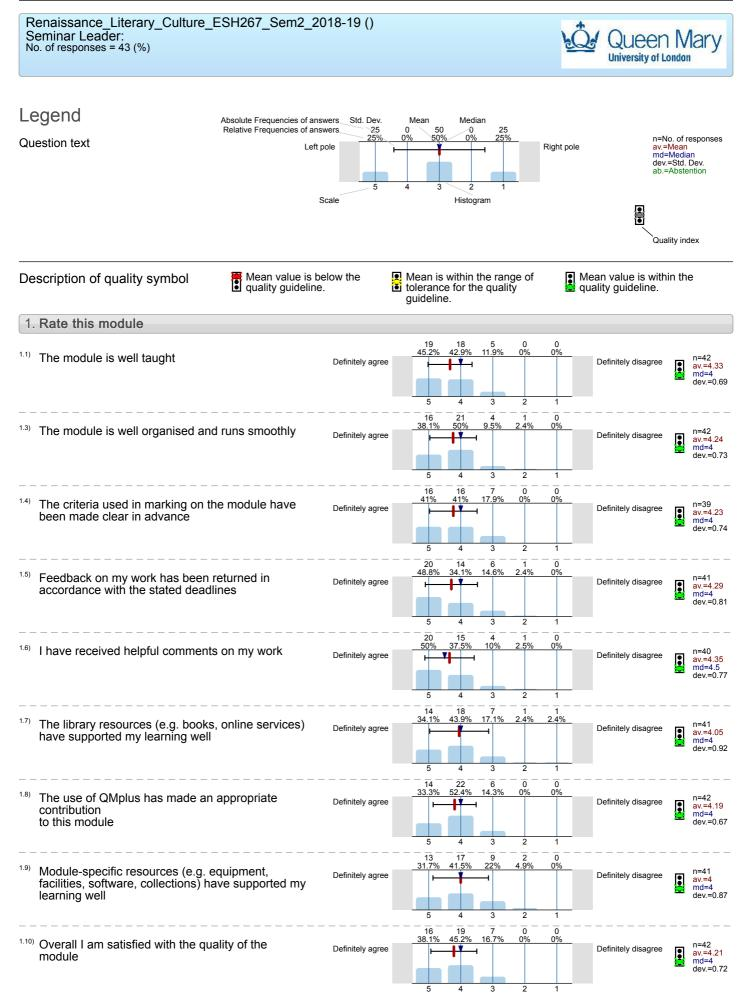
2

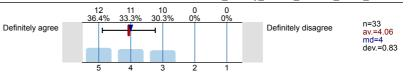
1








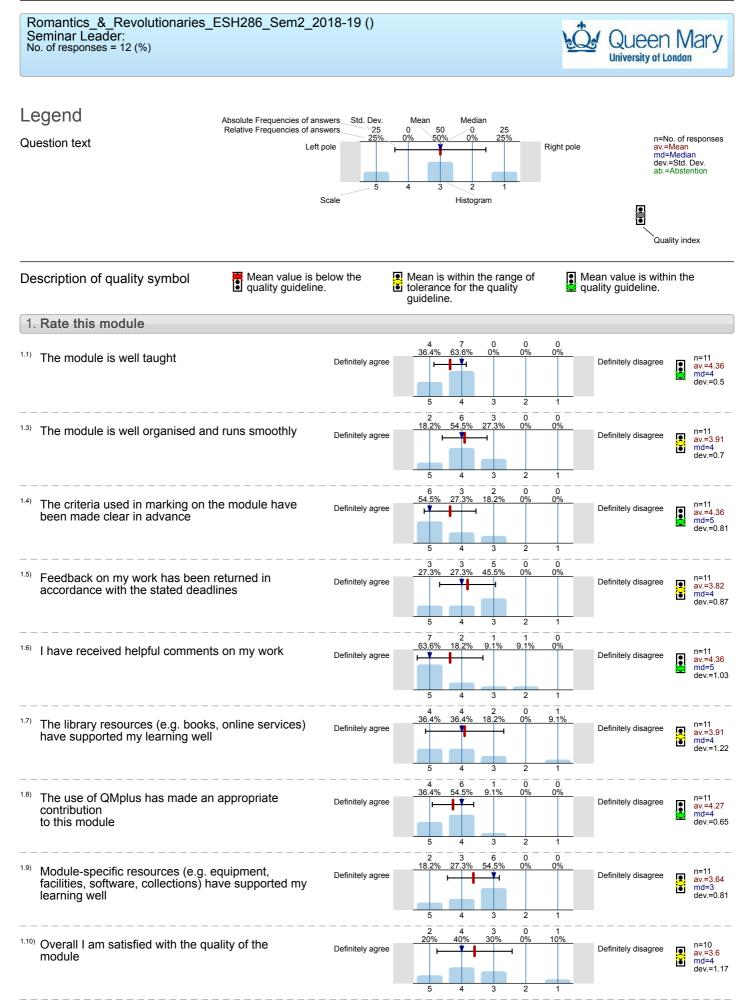





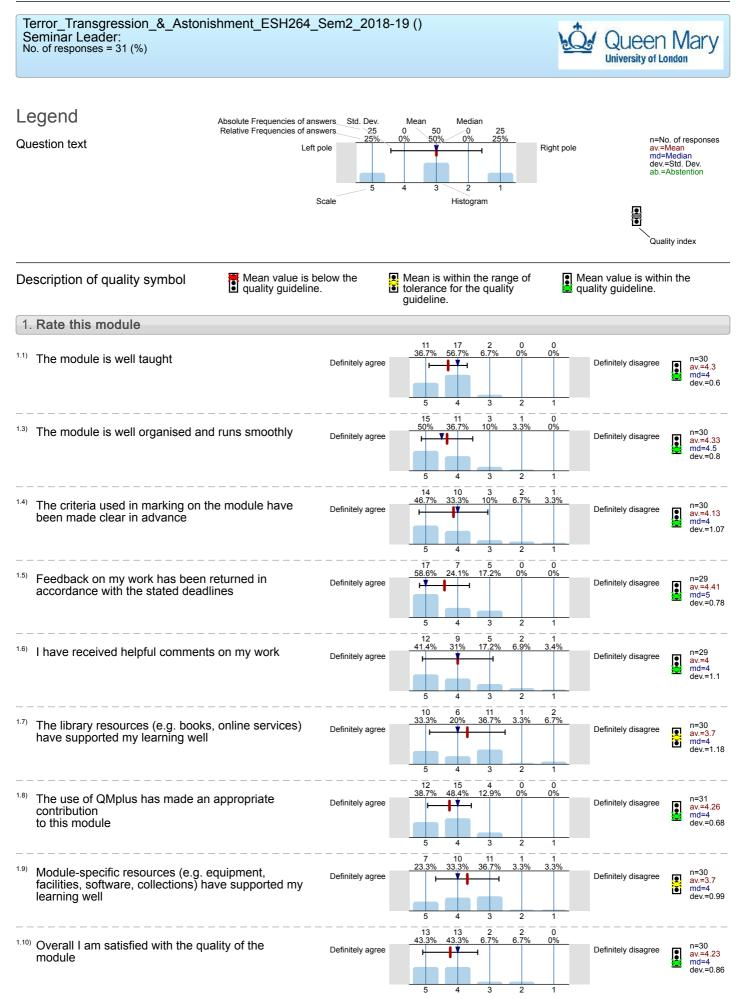


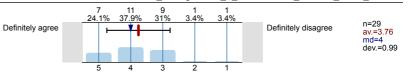
Legend Question text			0 50 0 0% 50% 0 4 3	dian 25 <u>25%</u> 25% 25% 25% 25% 25% 25% 25% 25%	Right pole	av=1, md=1, dev= ab=4	of responses lean fedian Std. Dev. Jostention
Description of quality symbol	🗮 Mean value is t	pelow the	Mean is withir	the range of		ean value is within	
Description of quality symbol	quality guideling	e.	tolerance for t guideline.	he quality	li qu	ality guideline.	
1. Rate this module							
^{1.1)} The module is well taught		Definitely agree			0 0%	Definitely disagree	n=24 av.=4.46 md=4.5 dev.=0.59
^{1.3)} The module is well organised	and runs smoothly	Definitely agree	15 65.2% 30.4% 65.2% 30.4% 5 4	1 0 4.3% 0% 3 2		Definitely disagree	n=23 av.=4.61 md=5 dev.=0.58
^{1.4)} The criteria used in marking c been made clear in advance	on the module have	Definitely agree	10 10 43.5% 43.5% 43.5% 5 4	$ \begin{array}{c ccccccccccccccccccccccccccccccccccc$	0%	Definitely disagree	n=23 av.=4.26 md=4 dev.=0.81
^{1.5)} Feedback on my work has be accordance with the stated de	en returned in eadlines	Definitely agree	11 7 47.8% 30.4%	3 <u>13%</u> 8.7% 3 2	0% 1	Definitely disagree	n=23 av.=4.17 md=4 dev.=0.98
^{1.6)} I have received helpful comm	ents on my work	Definitely agree	$ \begin{array}{cccccccccccccccccccccccccccccccccccc$	2 1 8.7% 4.3% 		Definitely disagree	n=23 av.=4.26 md=4 dev.=0.81
 ^{1.7)} The library resources (e.g. bo have supported my learning v 	oks, online services) vell	Definitely agree		3 2		Definitely disagree	n=22 av.=4.05 md=4 dev.=0.9
 ^{1.8)} The use of QMplus has made contribution to this module 	an appropriate	Definitely agree		3 0 13% 0%	0 	Definitely disagree	n=23 av.=4.43 md=5 dev.=0.73
^{1.9)} Module-specific resources (e. facilities, software, collections learning well	g. equipment,) have supported my	Definitely agree	41.7% 37.5%		1 4.2%	Definitely disagree	n=24 av.=4.13 md=4 dev.=0.99
^{1.10)} Overall I am satisfied with the module	quality of the	Definitely agree		2 0 8.3% 0% 3 2	0 0% 1	Definitely disagree	n=24 av.=4.38 md=4 dev.=0.65











n=11

av.=4.82 md=5 dev.=0.4

n=10 av.=4.8 md=5

dev.=0.42

n=11 av.=4.45 md=5 dev.=0.82

n=11

av.=4.64 md=5

dev.=0.67

n=11 av.=4.73 md=5 dev.=0.65

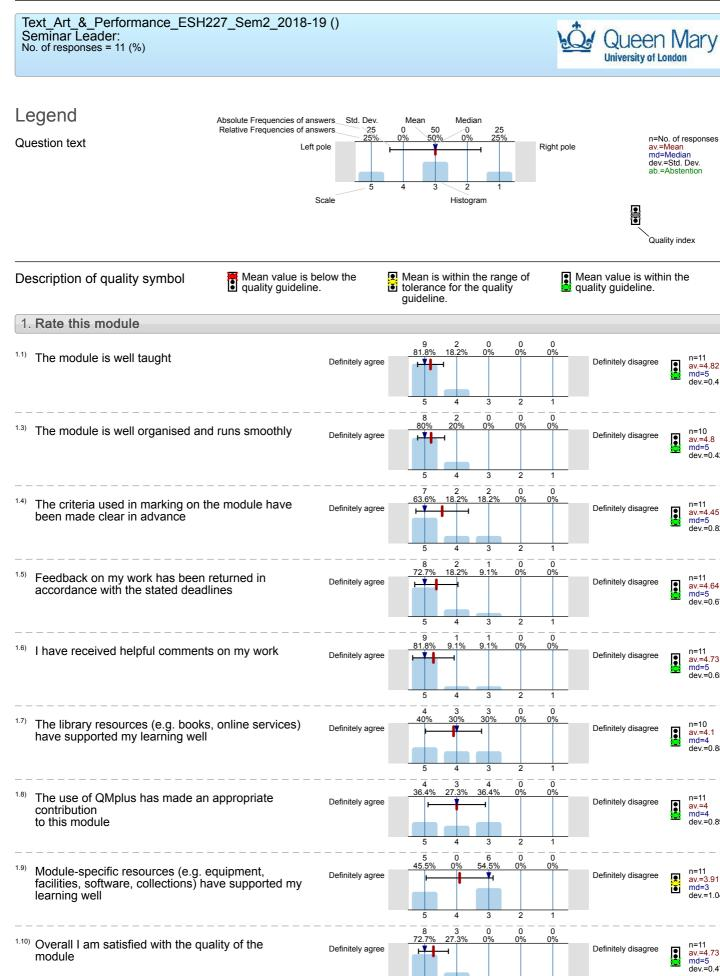
n=10

av.=4.1 md=4 dev.=0.88

n=11 av.=4 md=4 dev.=0.89

n=11 av.=3.91 md=3 dev.=1.04

n=11 av.=4.73 md=5 dev.=0.47




5

3

2

1



n=No. of responses av.=Mean md=Median dev.=Std. Dev. ab.=Abstention

Quality index

n=20

•

•

•

.

•

•

:

:

:

Definitely disagree

av.=4.75 md=5 dev.=0.44

n=20 av.=4.45 md=5

dev.=0.69

n=18 av.=4.56 md=5 dev.=0.51

n=19 av.=4.26 md=5

dev.=0.93

n=19 av.=4.63 md=5 dev.=0.5

n=19

av.=4.47 md=5 dev.=0.7

n=17 av.=4.35 md=5 dev.=0.79

n=19 av.=4.26 md=4 dev.=0.73

n=19 av.=4.79 md=5 dev.=0.42

The Crisis of Culture ESH270 Sem2 2018-19() Seminar Leader: No. of responses = 21 (%) Queen Mary University of London Legend Absolute Frequencies of answers Std. Dev Mear Median Relative Frequencies of answers 25 0 50 0 25 0% Question text Left pole Right pole 5 4 3 1 Scale Histogram Mean value is below the Mean is within the range of Mean value is within the Description of quality symbol quality guideline. tolerance for the quality quality guideline. auideline. 1. Rate this module 15 75% 0 0% 0 0 0% 1.1) The module is well taught Definitely agree T Definitely disagree 2 5 11 0 0 55% 35% 10% 0 09 ^{1.3)} The module is well organised and runs smoothly Â Definitely agree Definitely disagree -5 4 3 2 10 8 0 0 0 44.4% 55.6% 1.4) 0% 0% 0% The criteria used in marking on the module have Definitely agree Definitely disagree been made clear in advance 5 10 0 52.6% 26.3% 15.8% 5 0% 1.5) Feedback on my work has been returned in Definitely agree Definitely disagree Ц accordance with the stated deadlines 5 3 2 12 0 0 0 63.2% 36.8% 0% 0% 0% ^{1.6)} I have received helpful comments on my work Definitely agree I. Definitely disagree 5 2 4 3 11 6 31.6% 0 0 2 57.9% 10.5% 0% 1.7) The library resources (e.g. books, online services) Definitely agree Definitely disagree н have supported my learning well 9 5 0 3 0 29.4% 17.6% 52.9% 0% 0% 1.8) The use of QMplus has made an appropriate Definitely agree Definitely disagree А contribution to this module 5 3 2 3 15.8% 0 8 0 <u>42.1%</u> 42.1% 0% 0% 1.9) Module-specific resources (e.g. equipment, Definitely agree Ţ Definitely disagree _ facilities, software, collections) have supported my learning well 5 3 15 0 0 0

Definitely agree

78.9% 21 . 1% 0

1

5


0

2

3

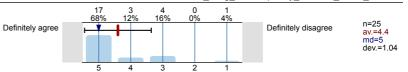
0

1





		Frequencies of answ Frequencies of answ Left po	25 25% 5	Mean 0 50 0% 50% 4 3	2	25 25% 	Right pole	av.=l md= dev.=	o. of re Mean Media =Std. I Abster	Dev.
		Sc	ale		Histogr	am 		Qual	lity ind	ex
De	scription of quality symbol	lean value is be uality guideline.	low the	Mean is toleranc guidelin	e for the	he range o e quality	of 💽 M 💆 qu	lean value is withi uality guideline.	in the	9
1.	Rate this module									
1.1)	The module is well taught		Definitely agree		5 17.9% H	0 0 0% 0% 3 2	<u> 0% </u>	Definitely disagree		n=28 av.=4.82 md=5 dev.=0.39
— — 1.3)	The module is well organised and runs s	moothly	Definitely agree	62.1%	10 34.5%	1 0 3.4% 0% 3.4% 3%	6 0%	Definitely disagree		n=29 av.=4.59 md=5 dev.=0.57
— — 1.4)	The criteria used in marking on the modu been made clear in advance	ule have	Definitely agree		10 40%	2 0 8% 0% 3 2		Definitely disagree		n=25 av.=4.44 md=5 dev.=0.65
1.5)	Feedback on my work has been returned accordance with the stated deadlines		Definitely agree	61.5%	6 23.1%	2 7.7% 7.7 3 2	% 0%	Definitely disagree		n=26 av.=4.38 md=5 dev.=0.94
— — 1.6)	I have received helpful comments on my	work	Definitely agree		7 28%		<u>0</u>	Definitely disagree		n=25 av.=4.52 md=5 dev.=0.77
— — 1.7)	The library resources (e.g. books, online have supported my learning well	services)	Definitely agree	8 8	12 44.4%	$-\frac{6}{1}$ 22.2% 3.7' $-\frac{1}{3}$		Definitely disagree		n=27 av.=4 md=4 dev.=0.83
	The use of QMplus has made an approp contribution to this module		Definitely agree	9 36%	4 12 48%	$3 - \frac{2}{3} - \frac{1}{1}$ 12% - 4% 4% 3 - 2	0%	Definitely disagree		n=25 av.=4.16 md=4 dev.=0.8
	Module-specific resources (e.g. equipme facilities, software, collections) have sup learning well	ent, ported my	Definitely agree	8 8		3 - 2 7 - 1 25.9% 3.7' - 3 3 - 2	0 %0%	Definitely disagree		n=27 av.=3.96 md=4 dev.=0.85
	Overall I am satisfied with the quality of t module		Definitely agree		5 18.5%	3 11.1% 3 3 2		Definitely disagree		n=27 av.=4.59 md=5 dev.=0.69



Queen Mary

Legend Question text	Absolute Frequencies of an Relative Frequencies of an Left		Mean 0%50% 50% 4 3	Median 0 25 0% 25% 2 1 Histogram	Right pole	e av.= md= dev.	lo. of responses Mean Median =Std. Dev. Abstention
						Qua	ility index
Description of quality symbol Mean value is below the quality guideline. Mean is within the range of quality guideline. Mean value is within the quality guideline.							
1. Rate this module							
^{1.1)} The module is well taught		Definitely agree	17 25.8% 5	34 6 51.5% 9.1%	7 2 10.6% 3% 2 1	Definitely disagree	n=66 av.=3.86 md=4 dev.=1.02
^{1.3)} The module is well organised a	and runs smoothly	Definitely agree	21 34.4% 3	22 <u>11</u> 36.1% <u>18%</u> 4 3	5 2 8.2% 3.3%	Definitely disagree	n=61 av=3.9 md=4 dev.=1.08
 ^{1.4)} The criteria used in marking or been made clear in advance 	n the module have	Definitely agree		27 6 43.5% 9.7%	6 2 9.7% 3.2% 2 1	Definitely disagree	n=62 av=3.95 md=4 dev.=1.06
 ^{1.5)} Feedback on my work has bee accordance with the stated dea 	en returned in adlines	Definitely agree		11 9 16.9% 13.8%	3 0 4.6% 0%	Definitely disagree	n=65 av.=4.42 md=5 dev.=0.9
^{1.6)} I have received helpful comme	ents on my work	Definitely agree	30 45.5% 2	19 11 28.8% 16.7%	4 2 6.1% 3%	Definitely disagree	n=66 av.=4.08 md=4 dev.=1.07
^{1.7)} The library resources (e.g. boc have supported my learning we	oks, online services) ell	Definitely agree	<u>_</u>		5 1 7.6% 1.5%	Definitely disagree	n=66 av.=3.92 md=4 dev.=0.97
 ^{1.8)} The use of QMplus has made contribution to this module 	an appropriate	Definitely agree		27 10 42.2% 15.6%	4 2 6.3% 3.1%	Definitely disagree	n=64 av.=3.95 md=4 dev.=1.01
^{1.9)} Module-specific resources (e.g facilities, software, collections) learning well	g. equipment, have supported my		5 	$ \begin{array}{cccccccccccccccccccccccccccccccccccc$	$ \begin{array}{cccccccccccccccccccccccccccccccccccc$	Definitely disagree	n=65 av.=3.65 md=4 dev.=0.86
^{1.10)} Overall I am satisfied with the omodule	quality of the	Definitely agree		24 10 36.4% 15.2%	6 5 9.1% 7.6% 2 1	Definitely disagree	n=66 av=3.76 md=4 dev.=1.22

