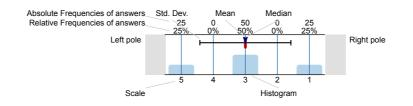
Comparative Literature Research Project (COM6201) No. of responses = 10 (40%)



### Legend

Question text



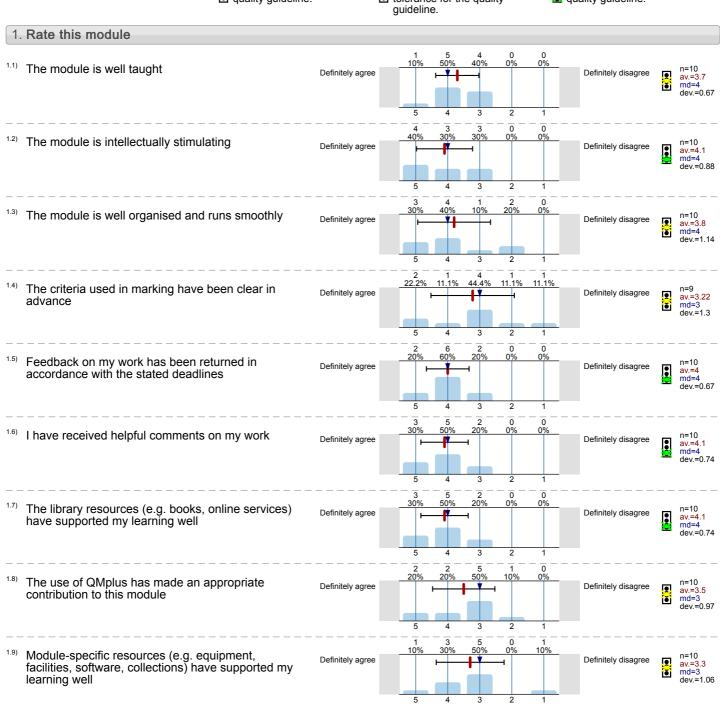
n=No. of responses av.=Mean md=Median dev.=Std. Dev. ab.=Abstention

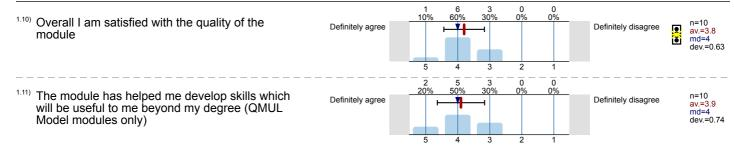


Description of quality symbol

Mean value is below the quality guideline.

Mean is within the range of tolerance for the quality guideline.



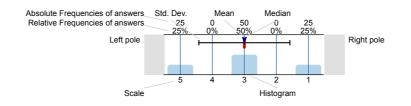


Constructing a Language (LIN6203) No. of responses = 9 (45%)



### Legend

Question text




n=No. of responses av.=Mean md=Median dev.=Std. Dev. ab.=Abstention

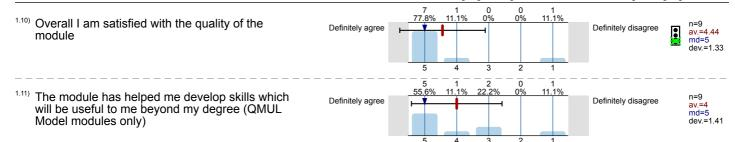


Description of quality symbol

Mean value is below the quality guideline.

Mean is within the range of tolerance for the quality



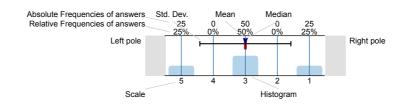


Creative Production (FLM6201) No. of responses = 24 (88.89%)



### Legend

Question text



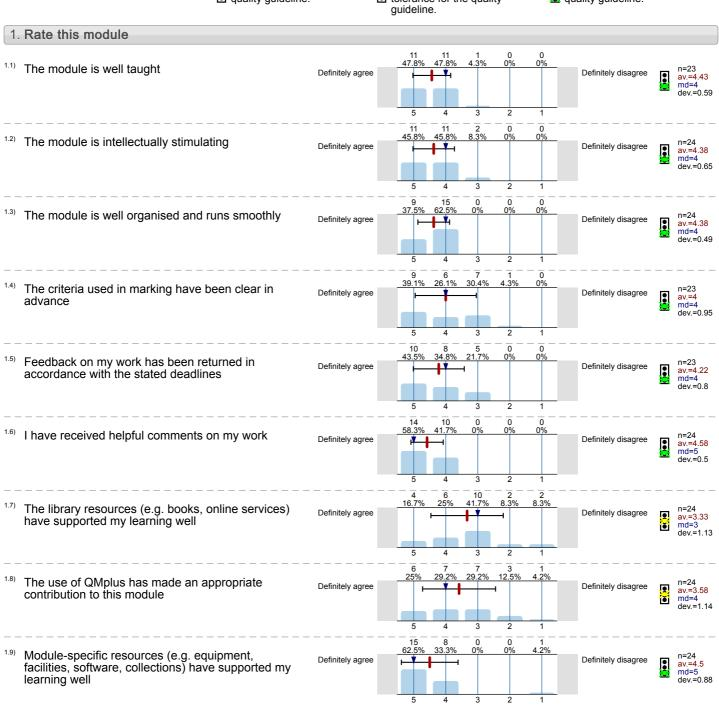
n=No. of responses av.=Mean md=Median dev.=Std. Dev. ab.=Abstention

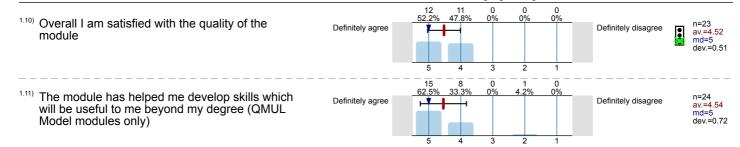


Description of quality symbol

Mean value is below the quality guideline.

Mean is within the range of tolerance for the quality guideline.






Developmental Disorders of Language and Cognition (LIN6205) No. of responses = 17 (45.95%)



### Legend

Question text




n=No. of responses av.=Mean md=Median dev.=Std. Dev. ab.=Abstention

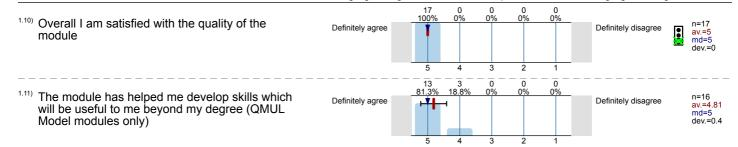


Description of quality symbol

Mean value is below the quality guideline.

Mean is within the range of tolerance for the quality guideline.



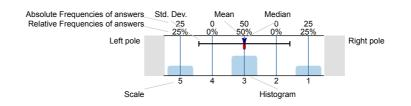


Ecocinemas: Nature, Animals, and the Moving Image (FLM609) No. of responses = 20 (74.07%)



### Legend

Question text




n=No. of responses av.=Mean md=Median dev.=Std. Dev. ab.=Abstention

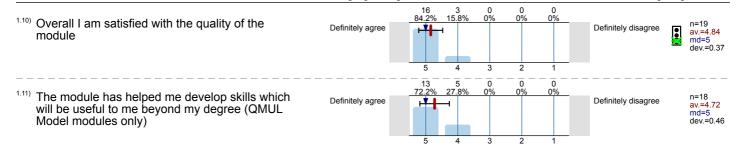


Description of quality symbol

Mean value is below the quality guideline.

Mean is within the range of tolerance for the quality guideline.






English/Linguistics Research Project (LIN042) No. of responses = 12 (30%)



### Legend

Question text




n=No. of responses av.=Mean md=Median dev.=Std. Dev. ab.=Abstention

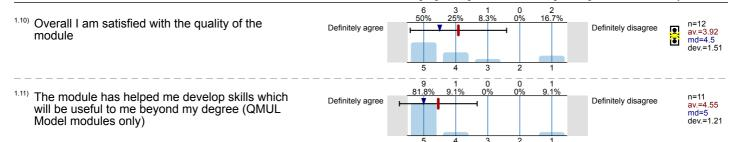


Description of quality symbol

Mean value is below the quality guideline.

Mean is within the range of tolerance for the quality guideline.






Ethnography of Communication - Foundations and Fieldwork (LIN620) No. of responses = 11 (78.57%)



### Legend

Question text




n=No. of responses av.=Mean md=Median dev.=Std. Dev. ab.=Abstention

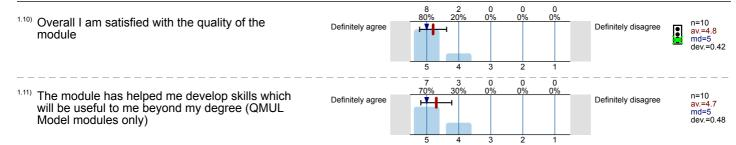


Description of quality symbol

Mean value is below the quality guideline.

Mean is within the range of tolerance for the quality guideline.






Film and Ethics (FLM6207) No. of responses = 18 (48.65%)



### Legend

Question text




n=No. of responses av.=Mean md=Median dev.=Std. Dev. ab.=Abstention

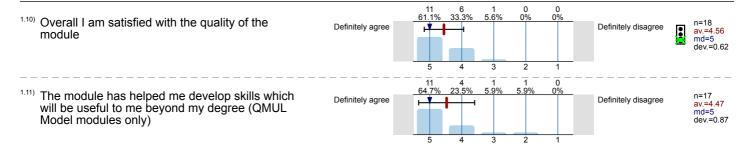


Description of quality symbol

Mean value is below the quality guideline.

Mean is within the range of tolerance for the quality guideline.






Film Practice and Manifestos (FLM6033) No. of responses = 8 (42.11%)



### Legend

Question text



n=No. of responses av.=Mean md=Median dev.=Std. Dev. ab.=Abstention


Page 1

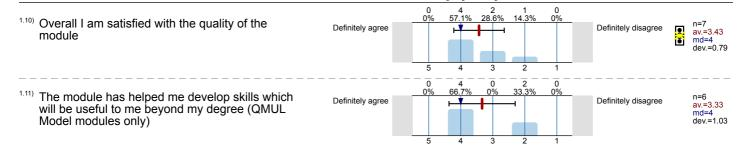


Description of quality symbol

Mean value is below the quality guideline.

Mean is within the range of tolerance for the quality quideline.






French III (FRE6202) No. of responses = 33 (75%)



### Legend

Question text



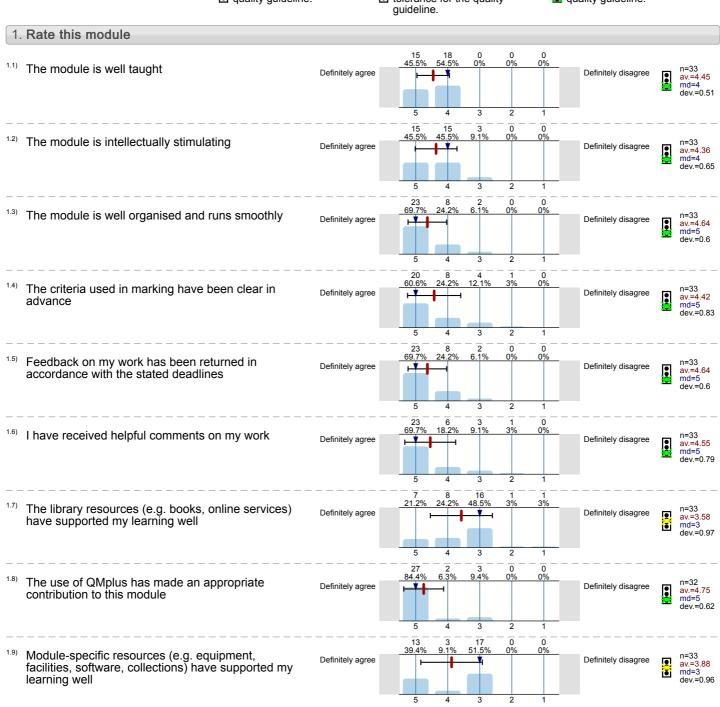
n=No. of responses av.=Mean md=Median dev.=Std. Dev. ab.=Abstention

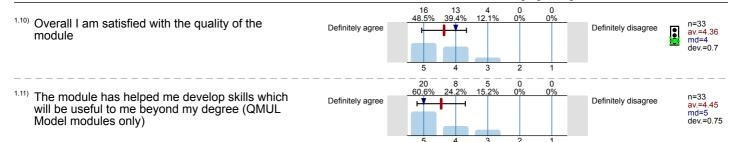


Description of quality symbol

Mean value is below the quality guideline.

Mean is within the range of tolerance for the quality guideline.



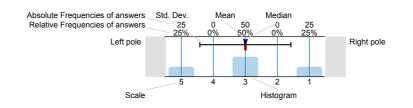


French Language and Culture III (a) (LAN6116A) No. of responses = 8 (66.67%)



### Legend

Question text




n=No. of responses av.=Mean md=Median dev.=Std. Dev. ab.=Abstention

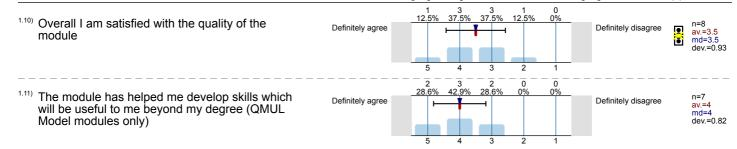


Description of quality symbol

Mean value is below the quality guideline.

Mean is within the range of tolerance for the quality



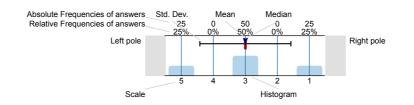


French Language and Culture III (LAN6010) No. of responses = 6 (85.71%)



### Legend

Question text



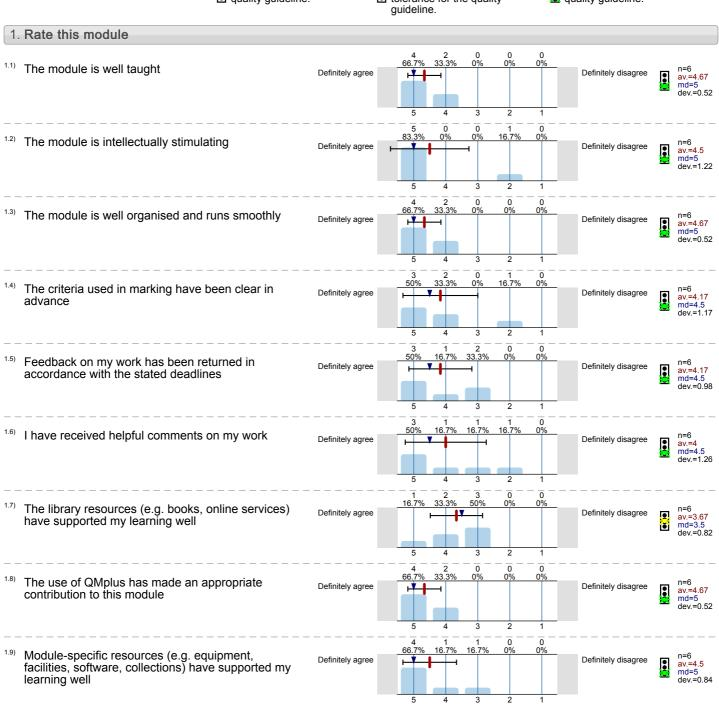
n=No. of responses av.=Mean md=Median dev.=Std. Dev. ab.=Abstention

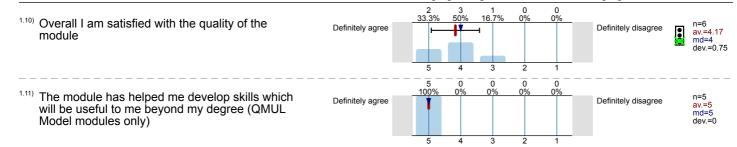


Description of quality symbol

Mean value is below the quality guideline.

Mean is within the range of tolerance for the quality guideline.






German III (GER6200) No. of responses = 19 (82.61%)



### Legend

Question text




n=No. of responses av.=Mean md=Median dev.=Std. Dev. ab.=Abstention

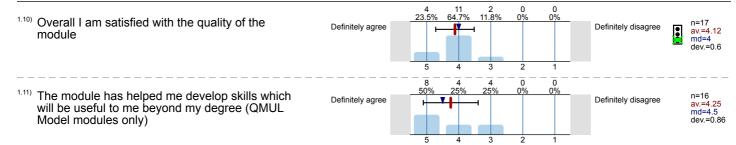


Description of quality symbol

Mean value is below the quality guideline.

Mean is within the range of tolerance for the quality auideline.






German Narrative Fiction in Text and Film (FLM6027) No. of responses = 6 (66.67%)



### Legend

Question text




n=No. of responses av.=Mean md=Median dev.=Std. Dev. ab.=Abstention

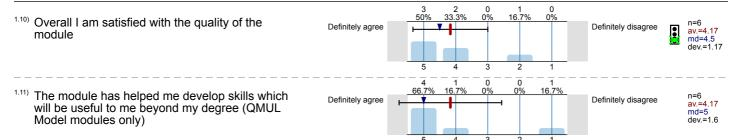


Description of quality symbol

Mean value is below the quality guideline.

Mean is within the range of tolerance for the quality guideline.






German Thought II: Political Thought in the Twentieth Century (COM6005) No. of responses = 13 (59.09%)



### Legend

Question text




n=No. of responses av.=Mean md=Median dev.=Std. Dev. ab.=Abstention

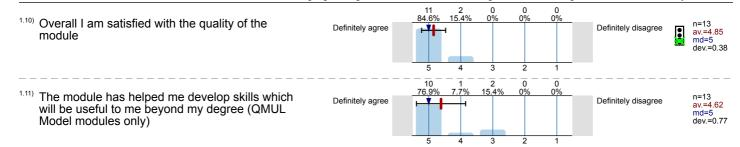


Description of quality symbol

Mean value is below the quality guideline.

Mean is within the range of tolerance for the quality quideline.



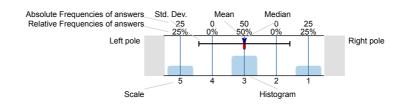


German Thought II: Political Thought in the Twentieth Century (GER6005) No. of responses = 12 (80%)



### Legend

Question text




n=No. of responses av.=Mean md=Median dev.=Std. Dev. ab.=Abstention

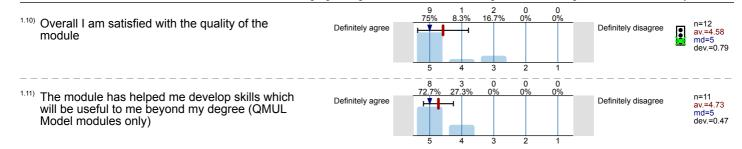


Description of quality symbol

Mean value is below the quality guideline.

Mean is within the range of tolerance for the quality guideline.






Language and Health Communication (LIN6204) No. of responses = 14 (41.18%)



### Legend

Question text



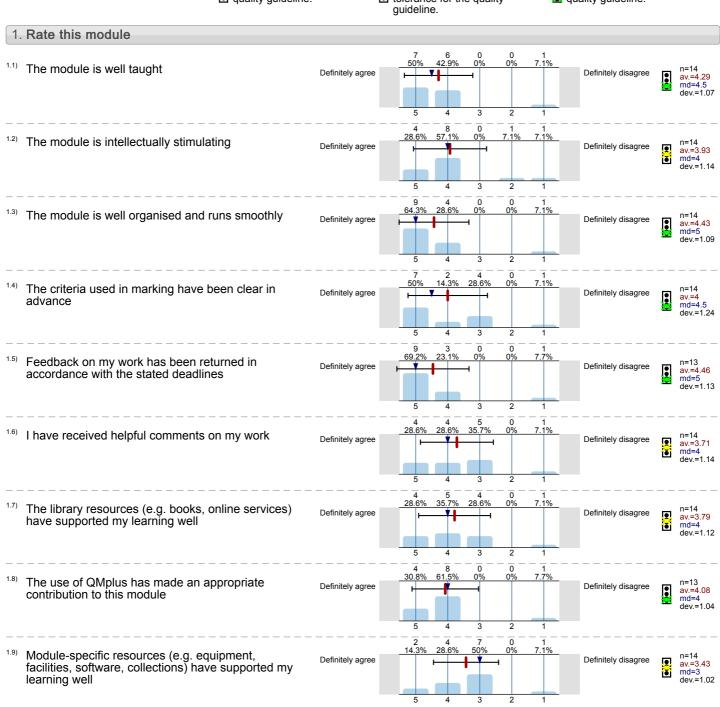
n=No. of responses av.=Mean md=Median dev.=Std. Dev. ab.=Abstention

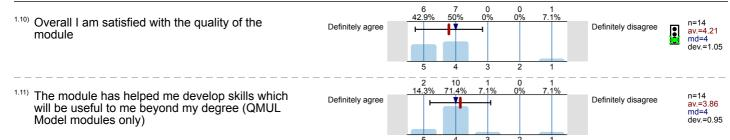


Description of quality symbol

Mean value is below the quality guideline.

Mean is within the range of tolerance for the quality quideline.






Mapping Contemporary Cinemas (FLM603) No. of responses = 14 (70%)



### Legend

Question text



n=No. of responses av.=Mean md=Median dev.=Std. Dev. ab.=Abstention

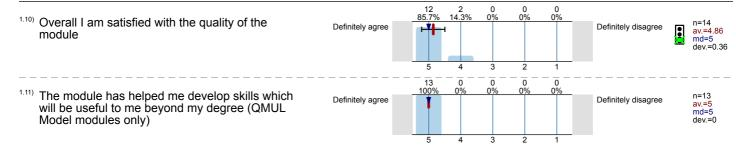


Description of quality symbol

Mean value is below the quality guideline.

Mean is within the range of tolerance for the quality guideline. Mean value is within the quality guideline.

#### 1. Rate this module The module is well taught Definitely agree Definitely disagree av.=5 md=5 dev.=0 14 0 0 0 1009 1.2) The module is intellectually stimulating Definitely agree Definitely disagree av.=5 md=5 dev.=0 78.6% 14.3% The module is well organised and runs smoothly n=14 av.=4.71 md=5 dev.=0.61 Definitely agree Definitely disagree • 10 71.4% 28.6% The criteria used in marking have been clear in n=14 av.=4.71 md=5 dev.=0.47 Definitely agree ₩. Definitely disagree advance 10 71.4% 28.6% Feedback on my work has been returned in n=14 av.=4.71 md=5 dev.=0.47 Definitely agree Definitely disagree \* accordance with the stated deadlines 5 0 0% 14 0 n n 100% <sup>1.6)</sup> I have received helpful comments on my work Definitely agree Definitely disagree av.=5 md=5 dev.=0 28.6% 14.3% 50% The library resources (e.g. books, online services) n=14 av.=4.21 md=4.5 dev.=0.97 Definitely agree Definitely disagree have supported my learning well 38.5% 46.2% The use of QMplus has made an appropriate n=13 av.=4.08 md=4 dev.=1.12 Definitely agree Definitely disagree contribution to this module Module-specific resources (e.g. equipment, n=14 av.=4.07 md=4 dev.=0.92 Definitely agree Definitely disagree facilities, software, collections) have supported my learning well

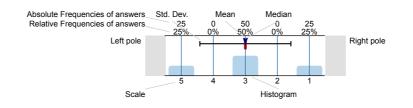


New Independent Indian Cinema (FLM6208) No. of responses = 8 (47.06%)



# Legend

Question text




n=No. of responses av.=Mean md=Median dev.=Std. Dev. ab.=Abstention



Description of quality symbol

Mean value is below the quality guideline.

Mean is within the range of tolerance for the quality guideline.






On the Subject of Sex II: Queen to Queer (COM626) No. of responses = 12 (30.77%)



# Legend

Question text




n=No. of responses av.=Mean md=Median dev.=Std. Dev. ab.=Abstention

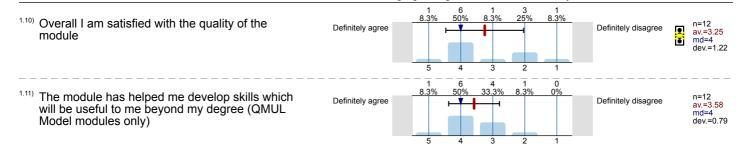


Description of quality symbol

Mean value is below the quality guideline.

Mean is within the range of tolerance for the quality






Photography the Self and its Image (COM6001) No. of responses = 9 (34.62%)



# Legend

Question text



n=No. of responses av.=Mean md=Median dev.=Std. Dev. ab.=Abstention



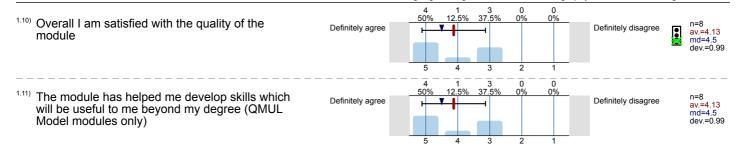
Description of quality symbol

Mean value is below the quality guideline.

Mean is within the range of tolerance for the quality auideline.

Mean value is within the quality guideline.

#### 1. Rate this module The module is well taught Definitely agree av.=4.29 md=4 dev.=0.76 Definitely disagree 1.2) The module is intellectually stimulating n=8 av.=4.25 md=4.5 Definitely agree Definitely disagree dev.=0.89 33.3% 55.6% The module is well organised and runs smoothly n=9 av.=4.44 md=5 dev.=0.73 Definitely agree Definitely disagree The criteria used in marking have been clear in n=8 av.=4.25 md=4.5 dev.=0.89 Definitely agree Definitely disagree advance 6 66.7% 11.1% Feedback on my work has been returned in n=9 av.=4.44 md=5 dev.=0.88 Definitely agree Definitely disagree accordance with the stated deadlines 0 n 66.7% <sup>1.6)</sup> I have received helpful comments on my work n=9 Definitely agree Definitely disagree av.=4.44 md=5 dev.=0.88 0 28.6% 28.6% 42.9% The library resources (e.g. books, online services) n=7 av.=3.86 md=4 dev.=0.9 Definitely agree Definitely disagree have supported my learning well ĕ 0 42.9% 14. 42.9% The use of QMplus has made an appropriate n=7 av.=4 md=4 dev.=1 Definitely agree Definitely disagree contribution to this module Module-specific resources (e.g. equipment, n=8 av.=4.13 md=4.5 dev.=0.99 Definitely agree Definitely disagree facilities, software, collections) have supported my learning well



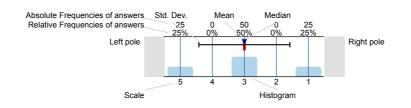
Poetry and Poetics of Resistance (SML300)

No. of responses = 7 (38.89%)



# Legend

Question text



n=No. of responses av.=Mean md=Median dev.=Std. Dev. ab.=Abstention

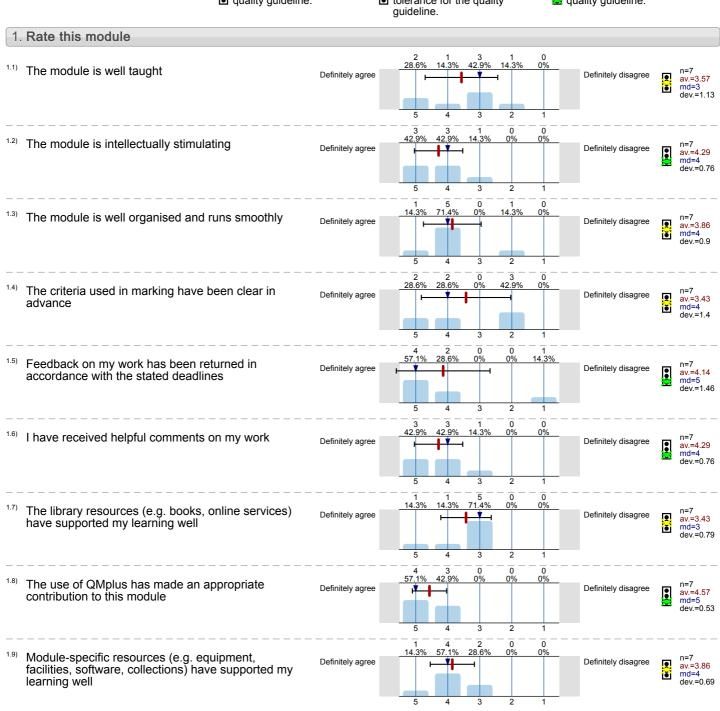
Page 1

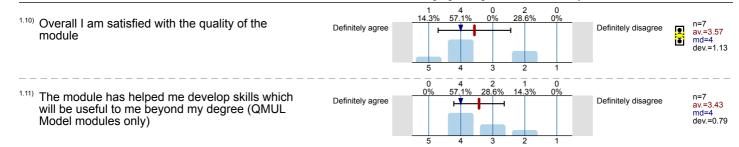


Description of quality symbol

Mean value is below the quality guideline.

Mean is within the range of tolerance for the quality auideline.






Portuguese III (POR6200) No. of responses = 10 (71.43%)



# Legend

Question text




n=No. of responses av.=Mean md=Median dev.=Std. Dev. ab.=Abstention

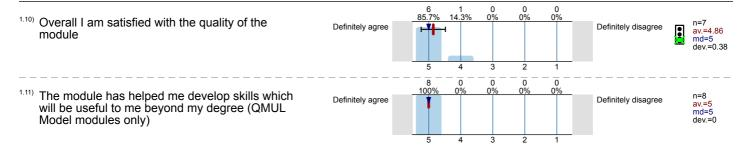


Description of quality symbol

Mean value is below the quality guideline.

Mean is within the range of tolerance for the quality guideline.






Production Skills (FLM403) No. of responses = 38 (65.52%)



# Legend

Question text



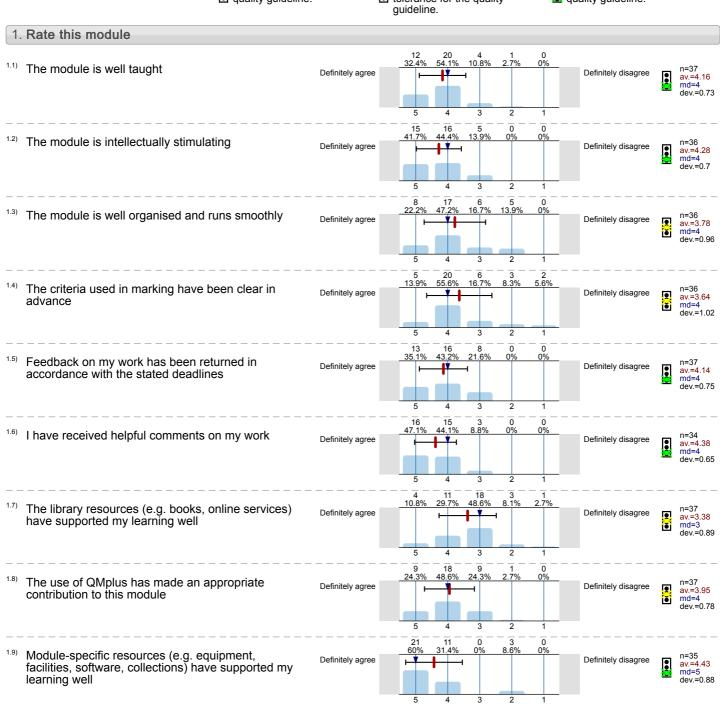
n=No. of responses av.=Mean md=Median dev.=Std. Dev. ab.=Abstention

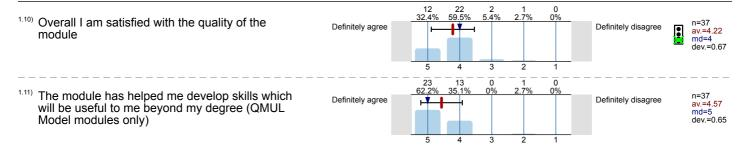


Description of quality symbol

Mean value is below the quality guideline.

Mean is within the range of tolerance for the quality guideline.






Proust (COM6004) No. of responses = 14 (70%)



# Legend

Question text



n=No. of responses av.=Mean md=Median dev.=Std. Dev. ab.=Abstention

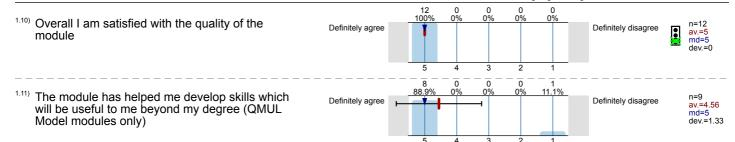


Description of quality symbol

Mean value is below the quality guideline.

Mean is within the range of tolerance for the quality guideline. Mean value is within the quality guideline.

#### 1. Rate this module The module is well taught Definitely agree Definitely disagree av.=5 md=5 dev.=0 12 0 0 92.3% 1.2) The module is intellectually stimulating n=13 av.=4.92 md=5 dev.=0.28 Definitely agree Definitely disagree 5 3 92.3% The module is well organised and runs smoothly n=13 av.=4.92 md=5 dev.=0.28 Definitely agree 1 Definitely disagree 84.6% The criteria used in marking have been clear in n=13 av.=4.85 md=5 Definitely agree 1 Definitely disagree advance dev.=0.38 100% Feedback on my work has been returned in Definitely agree Definitely disagree accordance with the stated deadlines 11 84.6% n 0 n <sup>1.6)</sup> I have received helpful comments on my work n=13 Definitely agree Definitely disagree av.=4.85 md=5 dev.=0.38 18.2% 72.7% n=11 av.=4.64 md=5 dev.=0.67 The library resources (e.g. books, online services) Definitely agree Definitely disagree have supported my learning well 0 0 84.6% The use of QMplus has made an appropriate n=13 av.=4.85 md=5 dev.=0.38 Definitely agree Definitely disagree contribution to this module 10 83 Module-specific resources (e.g. equipment, n=12 av.=4.75 md=5 dev.=0.62 Definitely agree Definitely disagree facilities, software, collections) have supported my learning well




Proust (FRE6004) No. of responses = 8 (61.54%)



# Legend

Question text




n=No. of responses av.=Mean md=Median dev.=Std. Dev. ab.=Abstention

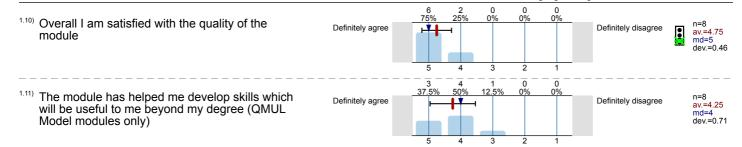


Description of quality symbol

Mean value is below the quality guideline.

 Mean is within the range of tolerance for the quality guideline.






Puzzles in Semantics (LIN6047) No. of responses = 9 (42.86%)



# Legend

Question text




n=No. of responses av.=Mean md=Median dev.=Std. Dev. ab.=Abstention

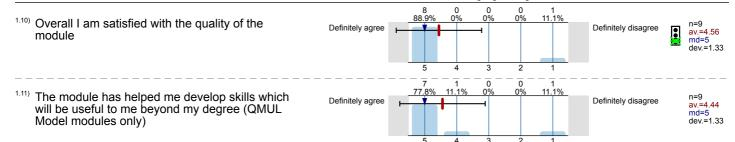


Description of quality symbol

Mean value is below the quality guideline.

Mean is within the range of tolerance for the quality guideline.



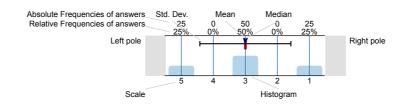


Slavery, Colonialism and Postcolonialism in African Cinema (FLM6036) No. of responses = 11 (91.67%)



# Legend

Question text




n=No. of responses av.=Mean md=Median dev.=Std. Dev. ab.=Abstention



Description of quality symbol

Mean value is below the quality guideline.

Mean is within the range of tolerance for the quality guideline.






Slavery, Colonialism and Postcolonialism in African Cinema (POR6036) No. of responses = 13 (46.43%)



# Legend

Question text




n=No. of responses av.=Mean md=Median dev.=Std. Dev. ab.=Abstention

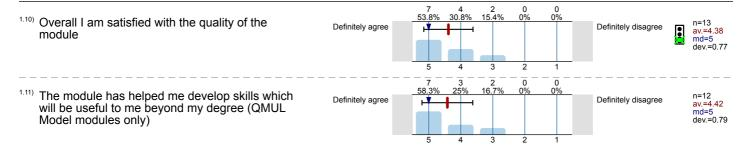


Description of quality symbol

Mean value is below the quality guideline.

Mean is within the range of tolerance for the quality guideline.






# School of Languages, Linguistics and Film Spanish III (HSP6201) No. of responses = 38 (64.41%)



## Legend

Question text




n=No. of responses av.=Mean md=Median dev.=Std. Dev. ab.=Abstention

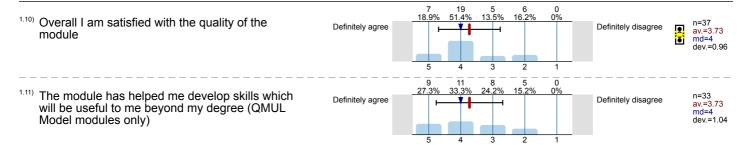


Description of quality symbol

Mean value is below the quality guideline.

Mean is within the range of tolerance for the quality guideline.






Spanish Translation: Theory and Practice (HSP6200) No. of responses = 28 (70%)



# Legend

Question text



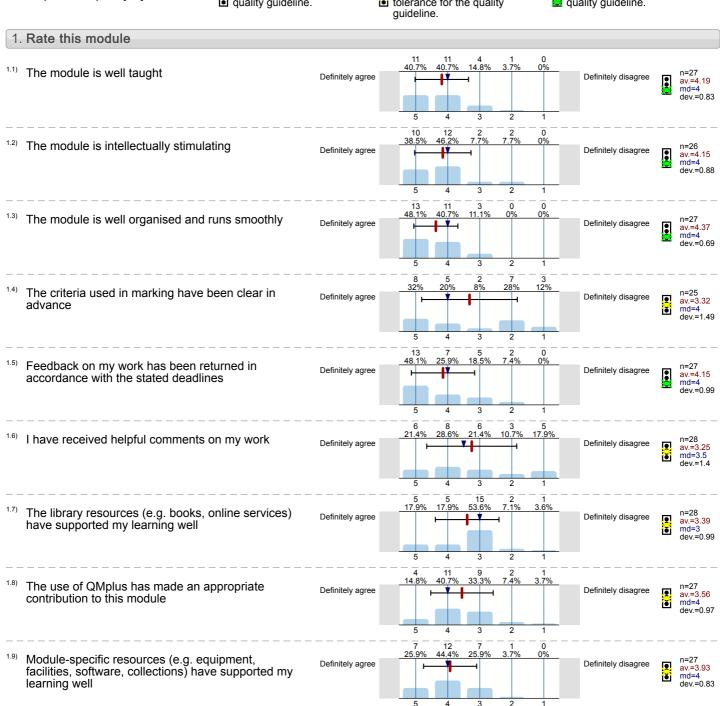
n=No. of responses av.=Mean md=Median dev.=Std. Dev. ab.=Abstention

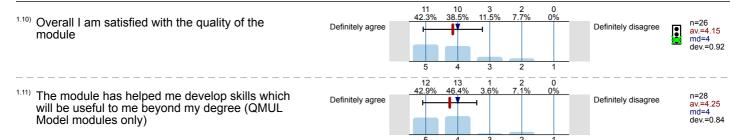


Description of quality symbol

Mean value is below the quality guideline.

Mean is within the range of tolerance for the quality auideline.



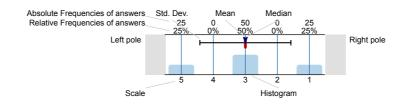


Structures of Spoken English (LIN303) No. of responses = 12 (46.15%)



# Legend

Question text



n=No. of responses av.=Mean md=Median dev.=Std. Dev. ab.=Abstention

Page 1



Description of quality symbol

Mean value is below the quality guideline.

Mean is within the range of tolerance for the quality guideline.

