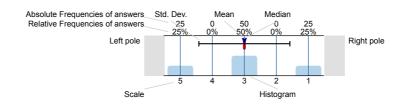
Advanced Cosmology (SPA7028U/P) No. of responses = 11 (91.67%)



# Legend

Question text




n=No. of responses av.=Mean md=Median dev.=Std. Dev. ab.=Abstention

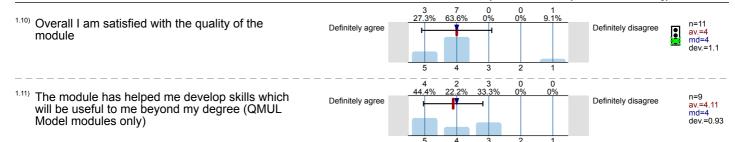


Description of quality symbol

Mean value is below the quality guideline.

Mean is within the range of tolerance for the quality guideline.



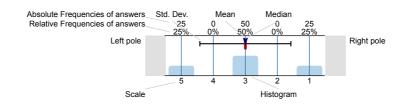


Advanced Quantum Field Theory (SPA7001U/P) No. of responses = 20 (52.63%)



## Legend

Question text




n=No. of responses av.=Mean md=Median dev.=Std. Dev. ab.=Abstention

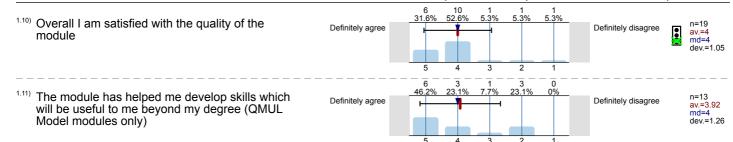


Description of quality symbol

Mean value is below the quality guideline.

Mean is within the range of tolerance for the quality guideline.






Astrophysical Plasmas (SPA7004U/P) No. of responses = 8 (53.33%)



# Legend

Question text




n=No. of responses av.=Mean md=Median dev.=Std. Dev. ab.=Abstention

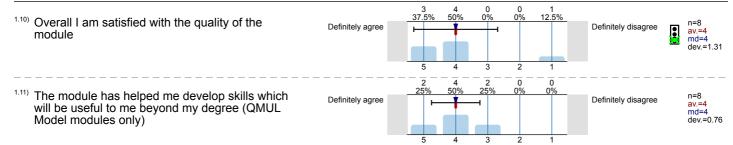


Description of quality symbol

Mean value is below the quality guideline.

Mean is within the range of tolerance for the quality quideline.



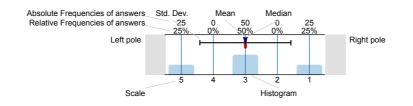


Electromagnetic Radiation in Astrophysics (SPA7006U/P) No. of responses = 19 (158.33%)



## Legend

Question text




n=No. of responses av.=Mean md=Median dev.=Std. Dev. ab.=Abstention

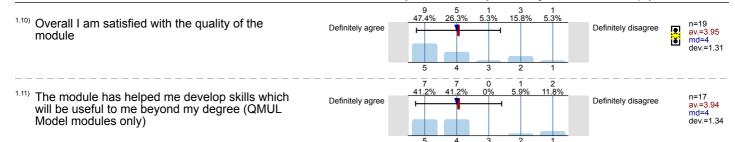


Description of quality symbol

Mean value is below the quality guideline.

Mean is within the range of tolerance for the quality guideline.






Electronic Structure Methods (SPA7008U/P) No. of responses = 6 (120%)



## Legend

Question text




n=No. of responses av.=Mean md=Median dev.=Std. Dev. ab.=Abstention

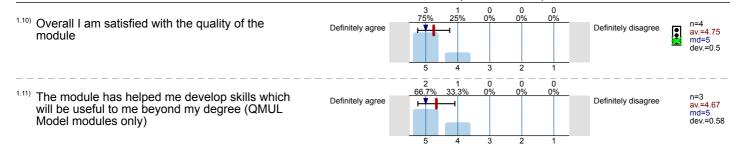


Description of quality symbol

Mean value is below the quality guideline.

Mean is within the range of tolerance for the quality guideline.



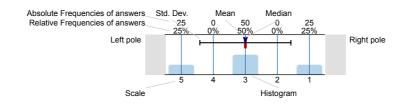


Extrasolar Planets and Astrophysical Discs (SPA7009U/P) No. of responses = 8 (28.57%)



# Legend

Question text



n=No. of responses av.=Mean md=Median dev.=Std. Dev. ab.=Abstention

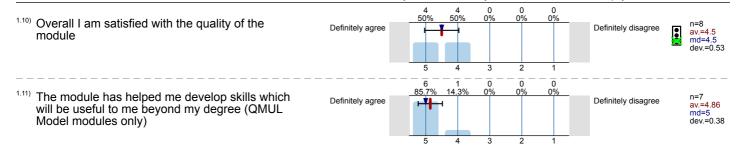


Description of quality symbol

Mean value is below the quality guideline.

Mean is within the range of tolerance for the quality guideline. Mean value is within the quality guideline.

#### 1. Rate this module The module is well taught Definitely agree Definitely disagree av.=4.5 md=4.5 dev.=0.53 0 57.1% 42.9% 1.2) The module is intellectually stimulating n=7 av.=4.57 md=5 Definitely agree Definitely disagree dev.=0.53 37.5% The module is well organised and runs smoothly n=8 av.=4.63 md=5 dev.=0.52 Definitely agree Definitely disagree • 62 The criteria used in marking have been clear in n=8 av.=4.5 md=5 Definitely agree Definitely disagree advance dev.=0.76 5 71.4% 28.6% Feedback on my work has been returned in n=7 av.=4.71 md=5 dev.=0.49 Definitely agree Definitely disagree accordance with the stated deadlines 5 n n 28.6% 42.9% <sup>1.6)</sup> I have received helpful comments on my work n=7 av.=3.86 md=4 dev.=0.9 Definitely agree Definitely disagree 71.4% 14.3% 14.3% n=7 av.=3.43 md=3 dev.=0.79 The library resources (e.g. books, online services) Definitely agree Definitely disagree have supported my learning well ĕ 3 3 37.5% 0 0 62.5% The use of QMplus has made an appropriate n=8 av.=4.63 md=5 dev.=0.52 Definitely agree Definitely disagree contribution to this module n=7 av.=4.29 md=4 dev.=0.76 Module-specific resources (e.g. equipment, Definitely agree Definitely disagree facilities, software, collections) have supported my learning well




Functional Methods in Quantum Field Theory (SPA7024U/P) No. of responses = 11 (78.57%)



## Legend

Question text




n=No. of responses av.=Mean md=Median dev.=Std. Dev. ab.=Abstention

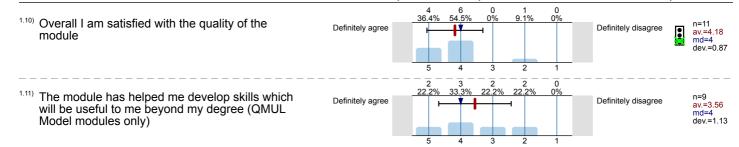


Description of quality symbol

Mean value is below the quality guideline.

Mean is within the range of tolerance for the quality quideline.



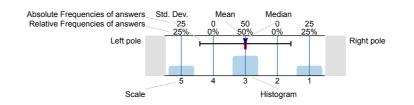


Supersymmetric Methods in Theoretical Physics (SPA7031U/P) No. of responses = 9 (81.82%)



## Legend

Question text




n=No. of responses av.=Mean md=Median dev.=Std. Dev. ab.=Abstention

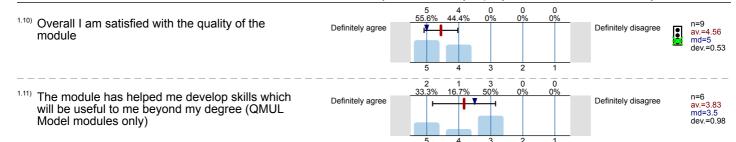


Description of quality symbol

Mean value is below the quality guideline.

Mean is within the range of tolerance for the quality guideline.



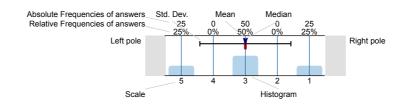


The Galaxy (SPA7010U/P) No. of responses = 12 (42.86%)



# Legend

Question text



n=No. of responses av.=Mean md=Median dev.=Std. Dev. ab.=Abstention



Description of quality symbol

Mean value is below the quality guideline.

Mean is within the range of tolerance for the quality guideline.



