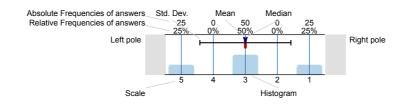
Research Methods for Astrophysics (SPA7020P) No. of responses = 9 (75%)



Legend

Question text




n=No. of responses av.=Mean md=Median dev.=Std. Dev. ab.=Abstention

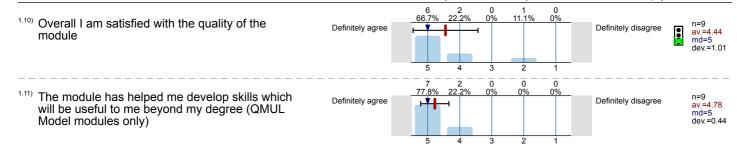


Description of quality symbol

Mean value is below the quality guideline.

Mean is within the range of tolerance for the quality guideline.





Stellar Structure and Evolution (SPA7023P/SPA7023U) No. of responses = 19 (105.56%)



Legend

Question text



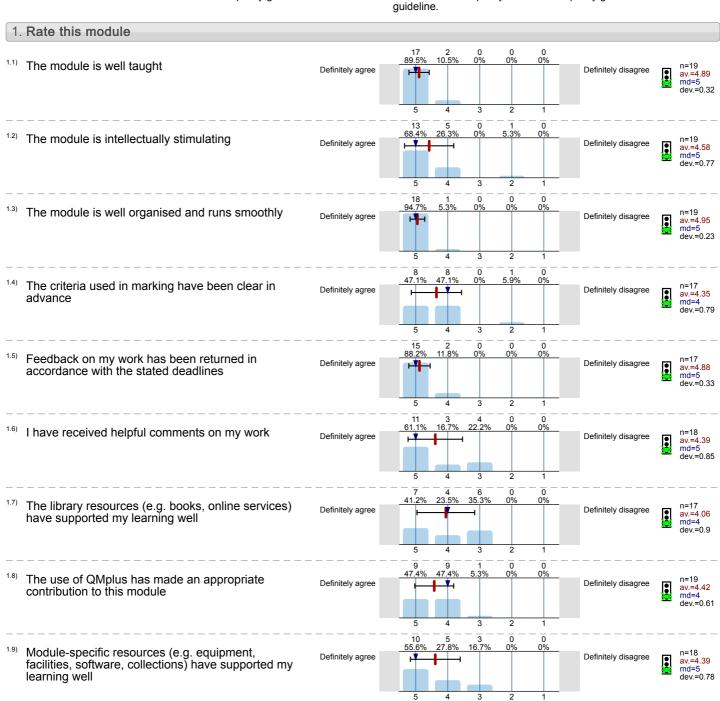
n=No. of responses av.=Mean md=Median dev.=Std. Dev. ab.=Abstention

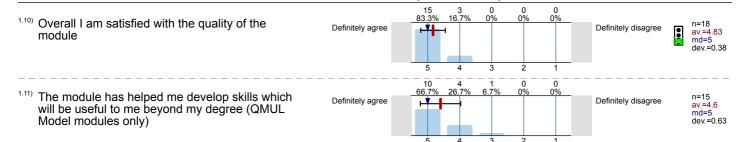


Description of quality symbol

Mean value is below the quality guideline.

Mean is within the range of tolerance for the quality guideline.



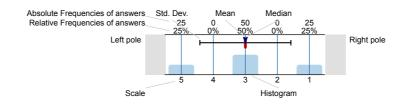


Cosmology (SPA7005P/SPA7005U) No. of responses = 20 (80%)



Legend

Question text



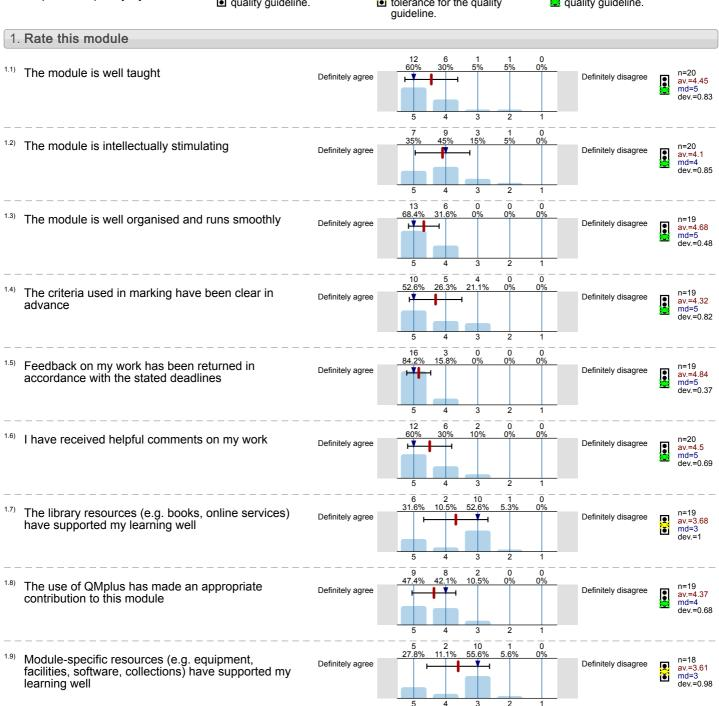
n=No. of responses av.=Mean md=Median dev.=Std. Dev. ab.=Abstention

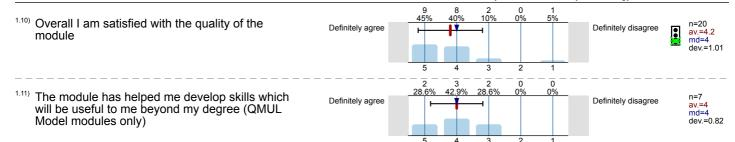


Description of quality symbol

Mean value is below the quality guideline.

Mean is within the range of tolerance for the quality auideline.






Differential Geometry in Theoretical Physics (SPA7027P/SPA7027P) No. of responses = 15 (88.24%)



Legend

Question text




n=No. of responses av.=Mean md=Median dev.=Std. Dev. ab.=Abstention

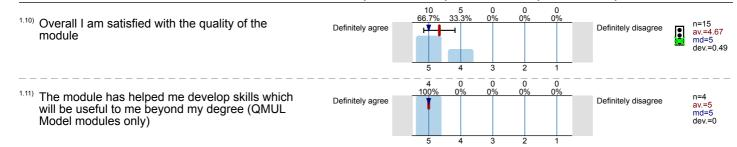


Description of quality symbol

Mean value is below the quality guideline.

Mean is within the range of tolerance for the quality guideline.






Relativistic Waves and Quantum Fields (SPA7018P/SPA7018U) No. of responses = 34 (61.82%)



Legend

Question text




n=No. of responses av.=Mean md=Median dev.=Std. Dev. ab.=Abstention

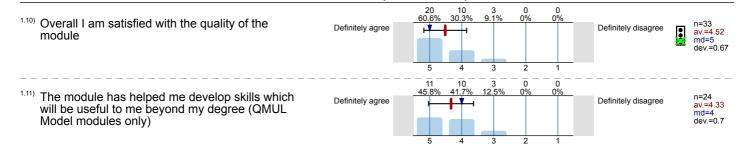


Description of quality symbol

Mean value is below the quality guideline.

Mean is within the range of tolerance for the quality guideline.





Relativity and Gravitation (SPA7019P/SPA7019U) No. of responses = 34 (87.18%)



Legend

Question text




n=No. of responses av.=Mean md=Median dev.=Std. Dev. ab.=Abstention

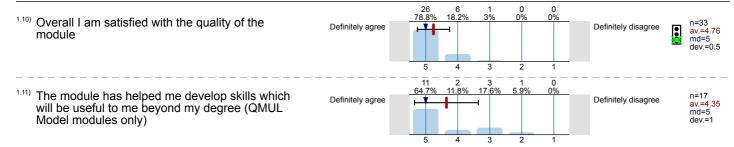


Description of quality symbol

Mean value is below the quality guideline.

Mean is within the range of tolerance for the quality guideline.





Solar System (SPA7022P/SPA7022U) No. of responses = 13 (54.17%)



Legend

Question text



n=No. of responses av.=Mean md=Median dev.=Std. Dev. ab.=Abstention



Description of quality symbol

Mean value is below the quality guideline.

Mean is within the range of tolerance for the quality quideline.

