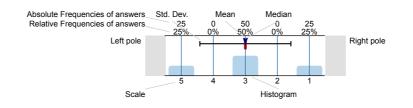
Case Studies in EU Policy Making (POLM072) No. of responses = 13 (65%)



Legend

Question text




n=No. of responses av.=Mean md=Median dev.=Std. Dev. ab.=Abstention

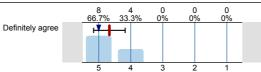


Description of quality symbol

Mean value is below the quality guideline.

Mean is within the range of tolerance for the quality guideline.





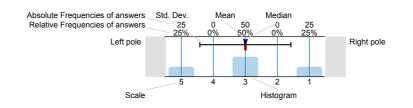


Evaluation and Delivery in Public Policy (POLM025) No. of responses = 21 (70%)



Legend

Question text




n=No. of responses av.=Mean md=Median dev.=Std. Dev. ab.=Abstention

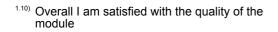


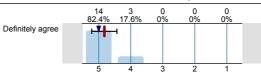
Description of quality symbol

Mean value is below the quality guideline.

Mean is within the range of tolerance for the quality quideline.







Definitely disagree

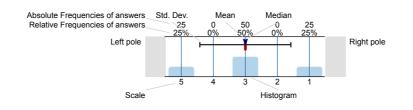
Globalisation and the International Political Economy of Development (Paris)



(POLM973) No. of responses = 6 (42.86%)



Question text




n=No. of responses av.=Mean md=Median dev.=Std. Dev. ab.=Abstention

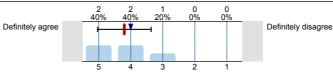


Description of quality symbol

Mean value is below the quality guideline.

Mean is within the range of tolerance for the quality guideline.





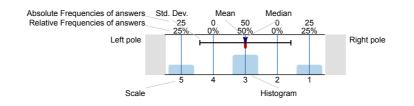


Globalisation and the International Political Economy of Development (POLM026) No. of responses = 18 (47.37%)





Question text



n=No. of responses av.=Mean md=Median dev.=Std. Dev. ab.=Abstention

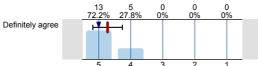


Description of quality symbol

Mean value is below the quality guideline.

Mean is within the range of tolerance for the quality guideline.





Definitely disagree




International Relations of the Middle East (POLM081) No. of responses = 9 (60%)



Legend

Question text



n=No. of responses av.=Mean md=Median dev.=Std. Dev. ab.=Abstention

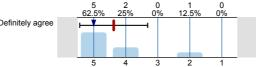


Description of quality symbol

Mean value is below the quality guideline.

Mean is within the range of tolerance for the quality quideline.










International Security: War and Peace in a Global Context (POLM027) No. of responses = 27 (71.05%)



Legend

Question text




n=No. of responses av.=Mean md=Median dev.=Std. Dev. ab.=Abstention

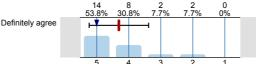


Description of quality symbol

Mean value is below the quality guideline.

Mean is within the range of tolerance for the quality guideline.





Definitely disagree




Introduction to Social Science 2: Quantitative Methods and Data (POLM083) No. of responses = 10 (50%)



Legend

Question text




n=No. of responses av.=Mean md=Median dev.=Std. Dev. ab.=Abstention



Description of quality symbol

Mean value is below the quality guideline.

Mean is within the range of tolerance for the quality



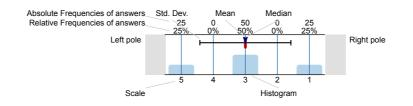


Public Management and Governance (POLM093) No. of responses = 13 (86.67%)



Legend

Question text



n=No. of responses av.=Mean md=Median dev.=Std. Dev. ab.=Abstention




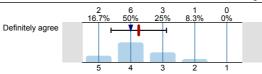
Description of quality symbol

Mean value is below the quality guideline.

Mean is within the range of tolerance for the quality auideline.







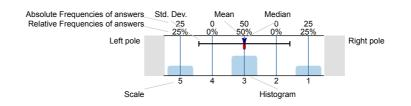


Vocational Placement (Paris) (POLM978) No. of responses = 7 (50%)



Legend

Question text




n=No. of responses av.=Mean md=Median dev.=Std. Dev. ab.=Abstention

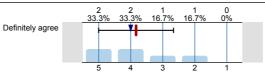


Description of quality symbol

Mean value is below the quality guideline.

Mean is within the range of tolerance for the quality guideline.





Definitely disagree n= av.